Welcome to our interactive version of Fertilizer International Issue 479

Please use either the buttons on the left or top right of the page to navigate your way around this interactive PDF

IMPORTANT INFORMATION:

5

8

9

10

11

12

13

14

15

16

17 18

19

25 26

27

28 29 Copyright – Issued six times per year, or bi-monthly. All rights reserved. No part of this publication may be reproduced, stored in a retrieval system or transmitted in any form or by any means – electronic, mechanical, photocopying, recording or otherwise – without the prior written permission of the Copyright owner.

Oil palm nutrient needs China's fertilizer industry Nitrogen projects head east Phosphorus recovery

Number 479

www.fertilizerinternational.com

July August 2017



■ CONTENTS

What's in issue 479

■ COVER FEATURE 1

Oil palm nutrient needs

COVER FEATURE 2

China's fertilizer industry

COVER FEATURE 3

Nitrogen projects head east

COVER FEATURE 4

Phosphorus recovery

ISSUE 479

BCInsight

Southbank House, Black Prince Road London SE1 75J, England Tel: +44 (0)20 7793 2567 Fax: +44 (0)20 7793 2577 Web: www.bcinsight.com www.bcinsightsearch.com

MONBAND[®]

Professional Manufacturer of Water Soluble Fertilizer

WE SINCERELY INVITE FERTILIZER PROFESSIONALS WORLDWIDE TO JOIN US.

Macro element water soluble fertilizers Secondary element water soluble fertilizers. Micro element water soluble fertilizers Functional/Specialty water soluble fertilizers Single fertilizers/ raw material

Powder/Granular/Liquid form

HEBEI MONBAND WATER SOLUBLE FERTILIZER CO., LTD MONBAND SPECIALTY FERTILIZERS CO., LTD TEL:+86 (0)311 80959693 FAX: +86 (0)311 80959682 www.monband.com

India, Latin America, South & North America Peter Li Likeqiang@jitainy.com David Zhang Davidzhang@jitainy.com

Asia and Europe, Turkey, Lebanon John Wei Johnwei@jitainy.com

Oceania, Michael Z



dolphfvn/Shutterstock.com



China report



KCF unit

Read this issue online at:



Fertilizer

www.fertilizerinternational.com

CONTENTS

Oil palm nutrient needs

China at the crossroads

diversification and capacity closures.

Fertilizer handling orders and contracts

provide a round-up of major recent equipment contracts.

Nitrogen projects head east

the decade

NUMBER 479

8

11

14

16

JULY | AUGUST 2017

CONTENTS What's in issue 479

COVER FEATURE 1

Oil palm nutrient needs

COVER FEATURE 2

China's fertilizer industry

COVER FEATURE 3

Nitrogen projects head east

COVER FEATURE 4

Phosphorus recovery

19 P recovery: from evolution to revolution Full-scale deployment of phosphorus recovery technologies is on the rise. Christian Kabbe and Fabian Kraus of Kompetenzzentrum Wasser Berlin report on the latest commercial developments in nutrient recovery technology.

PHOSPHATES AND POTASH INSIGHT

Oil palm is grown on 18 million hectares worldwide, yielding four tonnes of oil or more per hectare. Indonesia and Malaysia are the main palm oil producing

China is the world's largest producer, consumer and exporter of urea and finished phosphate products. Yet its fertilizer industry is at the crossroads currently due to structural oversupply. We report on the outlook for China's nitrogen and phosphate sectors, particularly the prospects for restructuring,

We take a look at new nitrogen capacity being planned in Russia and the countries of Central Asia. The Former Soviet Union remains a regional bright

spot for new nitrogen plant construction, with three million tonnes of extra ammonia capacity expected to come on-stream in Russia alone by the end of

The transportation and distribution of fertilizers and associated raw materials by road, rail and sea relies on safe and efficient bulk handling and storage. We

countries, accounting for around 85 percent of world output.

22 Annual Clearwater Convention We review the 41st AIChE International Phosphate Fertilizer & Sulphuric Acid Technology Conference held at Clearwater, Florida, in June.

- 24 Kainite crystallization flotation (KCF) unit K+S KALI GmbH is investing heavily in new production technology and environmental mitigation measures at its Werra production plant in Germany. The construction of the kainite crystallization flotation (KCF) unit forms the centrepiece of company efforts to cut the volume of wastewater discharged into nearby rivers.
- Polysulphate for NPK and PK granulation 25 Kim ten Wolde and Anthony Zanelli of ICL Fertilizers explain how existing NPK and PK fertilizers can benefit from the addition of ICL's Polysulphate fertilizer and the sulphur, potassium, magnesium and calcium it contains.

REGULARS

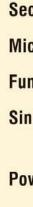
- 3 Editorial Fertilizer foresight
- 4 Market Outlook
- 5 Industry News
- 7 People & Calendar
- Index to advertisers 28

FERTILIZER INTERNATIONAL JULY-AUGUST 2017

BCInsight

Southbank House, Black Prince Road London SE1 7SJ, England Tel: +44 (0)20 7793 2567 Fax: +44 (0)20 7793 2577 Web: www.bcinsight.com www.bcinsightsearch.com

www.fertilizerinternational.com



18

21

Editorial

2

12

13

14

15

18

21

22

23

25

26

27

28

29

Fertilizer foresight

n theory, scoping future opportunities and threats is a sensible precaution for any business. Attempting to do this in practice, however, can raise more questions than it answers. The past is a notoriously unreliable guide to the future. And the further we gaze ahead, complexities multiply and the range of possibilities widen, until the future eventually becomes unknowable.

But does this mean we shouldn't look ahead and try to imagine what our world and our industry will look like in 2030?

Well, the International Fertilizer Association (IFA) has concluded that the fertilizer industry does need to plan for 2030 – and with some urgency. The Association recently embarked on an 18-month process of scenario planning as part of the new *IFA2030* initiative. IFA's plans were revealed by Charlotte Hebebrand,

its director general, at the Association's annual conference in Marrakech in May. Fittingly, Charlotte chose to unveil *IFA2030* at the conference's Young Professionals session, to an audience of individuals who are likely to be leading the industry by 2030.

Her message was a simple and compelling one: we need to make sense of a fast-changing world and identify the most significant factors affecting both the fertilizer industry and the environment in which it operates. Furthermore, scenario planning, in her view, can help IFA's member companies prepare for, help shape and ultimately thrive in whatever future eventually unfolds. Scoping the future will also help IFA ensure it remains relevant and is valued by its members.

A blizzard of change is coming our way. There is little doubt about that.

With the possible exception of Latin America and Sub-Saharan Africa, most regional fertilizer markets will have become mature by 2030-50. There is also an expectation that innovative and nutrient efficient fertilizers will prevail. Products will be crop- and sitespecific, and be able respond to both plant nutrient requirements and local soil and climate conditions.

New and more affordable diagnostic tools for plants and soils will become available too. Farmers will have access to sophisticated digital services that will precisely tailor and customise nutrient delivery. Fertilizer recommendations will also make use of Big Data. Nutrient recovery and capture from waste and organic sources will become increasingly common as well. Finally, fertilizer use will become more closely integrated with other crop inputs such as seeds and biostimulants.

Shell, for example, foresees an "era of revolutionary transitions in the global energy system" in its scenarios out to 2050.

On the policy front, there will be a stocktake of Sustainable Development Goals (SDGs) by 2030. Globally, almost all countries are expected to submit long-term strategies for low greenhouse gas emission by 2020.

Looking ahead, the industry, together with farmers, may also have to take joint responsibility for the environmental effects of fertilizers. That's certainly what the Grantham Centre for Sustainable Futures believes: "There is a growing recognition, for a range of industrial processes, of extended producer responsibility – the producer being responsible for downstream impact, expanded to the idea of shared producer and consumer responsibility."

IFA is not alone in recognising the value of strategic foresight. Other sectors, including the paper, cement and mining industries, have already been down this road and drawn up long-term sustainability strategies. The World Economic Forum also scans the horizon by publishing a global risks report annually. Closer to our sector, UK government food and farming policy has been heavily influenced by the landmark 2011 foresight report.

What many of these types of strategic foresight have in common is that, rather than trying to predict one single, central outcome, they look at a range of possible future scenarios. This is precisely the approach IFA is taking, by placing scenario planning at the heart of its *IFA2030* initiative.

IFA is going to consult widely, both within and outside the industry, and from this develop multiple future scenarios as part of *IFA2030*. It will also identify key forces acting on the industry and then classify these by their likelihood and the magnitude of their effects. The underlying aim will be: how will the industry stay profitable in future and maintain its license to operate?

IFA is setting up an *IFA2030* Strategy Council and an *IFA2030* Strategy Task Force to guide and deliver this process. The Association is due to report back on *IFA2030* at its annual conference in Berlin next spring. The implications for IFA itself will also be discussed at its strategic forum later in 2018.

S. Instance

Fertilizer International 479 | July-August 2017

The future of fertilizer feedstocks is also in flux.

BREAK THE

Koch Agronomic Services is breaking new ground in the growing enhanced efficiency fertilizer market with N-TEGRATION[™] Technology, an innovative platform now available for licensing to qualified fertilizer manufacturers. With N-TEGRATION[™] Technology, fertilizer producers can integrate specifically engineered additives into prilled or granular urea to create a differentiated product – one that can demand a higher premium in the marketplace while addressing the growing industry need for nitrogen loss prevention.

To learn more about N-TEGRATION[™] Technology, visit n-tegration.com, or to see if you qualify for the licensing program, contact your Koch Agronomic Services representative.



n-tegration.com

N-TEGRATIONTM and the N-TEGRATION Loga are trademarks of Koch Agronomic Sarviers. LLC in the United States and may be registered in activations. The Koch loga is a trademark of Koch Indextrise, Inc. In the United States and may be registered in activation in stations. Roch Agronomic Sarviers products are marked by Koch Fertilizer International Lumind and its distributors pursuant to authorized licenses.



THE POWER TO MAKE THINGS GROW

CONTENTS

What's in issue 479

COVER FEATURE 1

Oil palm nutrient needs

COVER FEATURE 2

China's fertilizer industry

COVER FEATURE 3

Nitrogen projects head east

COVER FEATURE 4

Phosphorus recovery

FERTILIZER INTERNATIONAL ISSUE 479 JULY-AUGUST 2017



Southbank House, Black Prince Road London SE1 7SJ, England Tel: +44 (0)20 7793 2567 Fax: +44 (0)20 7793 2577

Web: www.bcinsight.com www.bcinsightsearch.com

Market outlook

MARKET OUTLOOK

3.8 million tonnes, a boost in June/July

in East Asia, the FSU and North America. The

delay to the Barzan project in Qatar has lim-

ited sulphur supply growth in the Middle East

so far this year, providing some improved

price support. Vessel availability has also

been hit by the diplomatic row between Oatar

TSP

n.m

78-84

80-85

70-85

95-100+

Several incumbent producers are also

in the year's second half. A variety of

operational factors are affecting the

output of ICL's Boulby mine in the UK.

K+S in Germany and Oinghai Salt Lake

in China. Canpotex is also reportedly

sold out until August. In addition, pro-

duction at Belaruskali will be lower in

the third quarter due to planned main-

going into the third quarter, as the Bar-

zan project in Oatar is not now expected

online until 2018. Around 200,000

tonnes of sulphur is still expected from

the long-awaited Kashagan project in

Kazakhstan this year. Its first cargo is

increase monthly price postings for July/

August. Activity in three key markets,

China, India and Brazil, will likely deter-

mine how long this run-up in pricing will

continue. While there has been a flurry

of activity in China. India has remained

subdued due to major buyers being cov-

ered by contract commitments. Integer

expects to see a softer tone towards

the end of the guarter, particularly in the

absence of any meaningful recovery in

Middle East producers are likely to

• Sulphur: Firmer pricing is supported

tenance and major repairs.

planned for September.

downstream markets.

www.fertilizerinternational.com

However, supply may well be limited

finalising brownfield expansions.

265-285

Phosphoric

Acid

n.m

515-740

572-590*

Copyright BCInsight

and other Middle Eastern countries.

Sulphur supply has been balanced to tight

shipments is expected.

DAP

345

351-370

350-355

Sulphur

cfr India



What's in issue 479

COVER FEATURE 1

Oil palm nutrient needs

COVER FEATURE 2

China's fertilizer industry

COVER FEATURE 3

Nitrogen projects head east

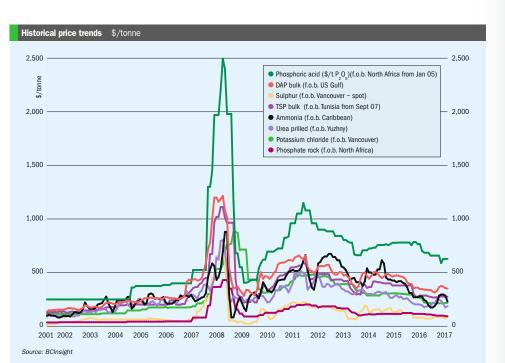
COVER FEATURE

Phosphorus recovery



BCInsight

Southbank House, Black Prince Road London SE1 7SJ, England Tel: +44 (0)20 7793 2567 Fax: +44 (0)20 7793 2577 Web: www.bcinsight.com www.bcinsightsearch.com



Market insight courtesy of Integer Research

AMMONIA

12

13

15

17

18

22

23

25

28

29

Prices softened in June in response to sluggish demand. The Yuzhny f.o.b. benchmark fell to \$235/t in late June, down 25% on the March high of \$315/t. A seasonal lull in the market, following strong buying activitv during the US spring application period, has also aided the downward price direction. Prices have now fallen to a level where suppliers are closing capacity. Ukrainian producer OPZ, for example, announced that it would cease exporting from June, citing negative margins. In Russia, Togliatti also shut two of its ammonia plants in June, blaming a supply glut, and is not expected to restart these until August at the earliest.

UREA

Prices dropped and demand weakened in June as the market softened. The Yuzhnyy urea price declined to \$186/t f.o.b. at the end of June, following a slight lift in May from the large IPL Indian market tender. Heading into the third quarter of 2017, there appears

www.fertilizerinternational.con

to be little upward support for prices, as the widening gap between supply and demand is likely to keep a downward pressure on all major benchmarks. China is the main source of volume adjustment in the market, and the country's January-May export volumes were

down by around a half, year-on-year.

PHOSPHATE

Global sentiment in the market remains relatively downbeat. Major DAP export benchmarks outside China averaged \$350-365/t f.o.b. in June, compared with the \$370-385/t f.o.b. price range in March. Chinese producers are currently disadvantaged; the domestic market is in off season and DAP netbacks to South Asia are also low. Consequently, China's DAP exports to India

averaged in the low \$340s/t in early June. India is reported to be well-stocked at present, although the predicted good monsoon should boost activity through July. However, the Maximum Retail Price (MRP) is expected to rise later this summer following the 12 percent increase in the

Goods and Services Tax (GST) on fertilizers introduced in India at the start of July.

POTASH

A contract between Chinese buyers and suppliers has yet to be settled, at the time of writing. However, lower stocks in China point to an increasing likelihood that an agreement will be reached within a matter of weeks. Chinese sea port stocks were around 1.8 million tonnes in May, for example, compared to 2.3 million tonnes

a vear ago The absence of a big contract agreement in China does not appear to have slowed global purchasing. Global potash imports in the first guarter of 2017 reached a record 13.7 million tonnes with maior increases into China, Brazil, the USA and India

June MOP prices remain historically low, but are mostly stable. Vancouver MOP prices (\$225/t f.o.b.) are at their lowest level since December 2007. Spot prices generally strengthened in the second quarter, although they were unmoved in June. Brazil and Southeast Asia MOP prices

Fertilizer International 479 | July-August 2017

Fertilizer International 479 | July-August 2017

• Ammonia: There remains limited support for upward price movement through July. The transition from strong spring demand to seasonal Jull has left the market in

Urea

n.m

178-186

K₂SO

L50-193**

€430-460

- levels is expected into the third quarter. The continuing gap between supply and demand is likely to maintain the downward pressure on pricing. A seasonal uptick in demand is expected towards the end of the third quarter. But this is unlikely to support a sustained recoverv in pricing, as the market will remain fundamentally long. Moreover, the prospect of new US urea capacity, by reinforcing negative market sentiment, also points towards lower pricing.
- prices through July-August is limited.

Demand is subdued in most regions with ample product available on the market. Buyers are in a strong position and can afford to be patient. In India. local buyers have already ended several tenders, having been unwilling to pay the prices offered. Indian imports could see a boost, if a strong monsoon

Chinese DAP/MAP plants are currently

Potash: The potash market has become more balanced so far in 2017 This is reflected by stable or slightly increasing price trends. It remains to be seen whether this will continue. Two new greenfield mines, the K+S Bethune mine in Canada and the Turkmen-Belarusian Garlyk mine in Lepab, Turkmenistan, have now commenced production.

surplus. This is unlikely to ease given seasonally weaker ammonia demand during summer months. The start-up of BASF/Yara's stand-alone 750,000 t/a ammonia plant is also on the horizon. Its start-up before the year's end adds additional downward pressure, putting a cap on significant price gains. The Yuzhnvv ammonia benchmark is expected to be

ended the second quarter at \$265/t cfr

The global market recovered towards

the end of the second quarter, driven by

renewed interest in China, thereby pav-

ing the way for a firmer third quarter. A

combination of restocking and tighter

local supply, owing to lower-than-expected

Market price summary \$/tonne – End-June 2017

Ammonia

200-220

190-200

197-239

194-236

187-230

KCI Standard

205

and \$250/t cfr. respectively.

SUI PHUR

Nitrogen

Potash

fob ESU

f.o.b. Caribbean

f.o.b. Middle East

f.o.b. Vancouver

f.o.b. Middle East

MARKET DRIVERS

f o b Western Europe

f.o.b. Yuzhny

- in the range of \$210-230/t f.o.b. in July, with no sign of the supply/demand balance tightening in the third quarter. • Urea: A continuation of lower pricing
- Phosphate: The potential for upward

cfr India Sulphuric Acid cfr US Gult 40-50 f.o.b. Vancouver f.o.b. Arab Gulf cfr North Africa Prices are on a bulk, spot basis, unless otherwise stated. (* = contract ** = granular). Phosphoric acid is in terms of \$/t P_0_ for merchant-grade (54% P_0_). product. Sulphur prices are for dry material. (+ Quotes for product ex-Arab Gulf)

Phosphates

f.o.b. US Gulf

o.b. N. Africa

refinery run rates, led to a run-up in spot

pricing. Middle East producer sentiment

was stable to firm in June, ranging \$78-

82/t f.o.b., with prices either rolling over

or ticking up. Sulphur inventories at the

major ports in China dropped to 1.1 mil-

lion tonnes at the end of June, prompt-

ing enquiries for imported volumes. While

China's January-April sulphur imports

dropped by eight percent year-on-year to

Ammonium Sulphate

f.o.b. E. Europe 90-100

materialises, as expected

operating at low rates, due to environmental inspections and low international demand and prices. China may manage output by temporary plant shutdowns, if finished phosphates prices slide further. North American demand has been slow during the year to date, with poor weather largely to blame. Summer fill buying should, however, materialise in the coming weeks. But we anticipate limited imminent movement in the NOLA price due to import competition. In Brazil, MAP demand should improve in July as

the summer soybean season starts.

Fertilizer Industry News

Legacy becomes Bethune

and employees were also present.

notash mines after nearby towns

contributed to this great project."

Maior nitric acid investment by

which will benefit the entire K+S Group."

18

23

27 28

29

POLAND

Grupa Azoty

K+S Group celebrated the grand opening of its new Canadian potash mine at Bethune, Sakatchewan, on 2 May. Around 700

guests attended, including Brad Wall, the premier of Saskatch-

ewan. Large numbers of local government dignitaries, suppliers

The mine was formally handed over to the company's opera-

"We're delighted to welcome a very good corporate citizen,

K+S, back to Saskatchewan as it begins operations at a mine

that will create more than 400 permanent jobs and generate

taxes and royalties for years to come," said Brad Wall, speaking

at the event. "The Legacy project strengthens Saskatchewan's

position as the world's leading potash producer and is another

indicator the province's diversified and resilient economy is

weathering economic uncertainty. We're thankful for an invest-

hune mine, a change of title from the Legacy project name used

previously. This upholds the Saskatchewan tradition of naming

(KSPC), applauded the local community for its friendliness:

"We were welcomed to Saskatchewan with open arms, and we

are proud to be here. The change from "Legacy" to "Bethune"

honours a community that has shown our company outstanding

support over the last years. I would like to thank everyone who

the internationalisation of our potash business," added Norbert

Steiner, the outgoing chairman of K+S. "Bethune enables us to

participate in future market growth, reduce our average produc-

tion costs and strengthens our international competitiveness,

Following the grand opening, Bethune mine produced its first

tonnes of potash in mid-June. The first rail freight delivery of pot-

ash is expected to leave the new mine during August. This will be

destined for the company's new harbour terminal at Vancouver, for

onward shipment to mainly South American and Asian customers.

largest project in the history of K+S. It also creates more than

400 permanent jobs in Canada. The mine is expected to pro-

duce 600.000-700.000 tonnes of potash in 2017, and should

The €3.1 billion invested in Bethune mine makes it the single

"With our new location, we are making a huge step forward in

To mark the inauguration, K+S officially named the site Bet-

Ulrich Lamp, president and CEO of K+S Potash Canada

ment that creates jobs and opportunity in Saskatchewan."

tions team during the ceremony, signalling the successful com-

pletion of five years of project construction work.

CANADA

tilizer production are some of the main

aims. Supply-side structural reforms will

CONTENTS

What's in issue 479

COVER FEATURE 1

Oil palm nutrient needs

COVER FEATURE 2

China's fertilizer industry

COVER FEATURE 3

Nitrogen projects head east

COVER FEATURE

FERTILIZER INTERNATIONAL

JULY-AUGUST 2017

BCInsight

Southbank House, Black Prince Road


www.bcinsightsearch.com

London SE1 7SJ, England

Tel: +44 (0)20 7793 2567

Fax: +44 (0)20 7793 2577 Web: www.bcinsight.com

Phosphorus recovery




New sulphuric acid joint venture

A joint venture to build a 200,000 t/a capacity sulphuric acid plant in Yunnan was announced in April. The new acid plant will consume phosphogypsum waste.

Yunnan Huanzheng, is owned by Yunnan Yuntianhua (46%), Yunnan Ruidan (44%) and the Yunnan Chemical Design Institute (10%)

will be invested in two phases. Yunnan Yuntianhua, Yunnan Ruidan and Yunnan Chemical Design Institute will each initially invest \$670,000 million, \$640,000 million and \$140,000, respectively. The project should help Yunnan Yuntianhua use more of the phosphogypsum

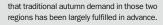
waste generated by phosphates production. Any reduction in phosphogypsum stockpiling confers both environmental and economic benefits, by reducing waste, cutting maintenance costs and prolonging the life of storage areas.



The project to build the plant, named

The project's \$2.9 million capital cost





Chinese phosphate producers are focussing on more profitable diammonium phosphate (DAP) exports. The move has been prompted by weakening home demand in May, as China's domestic phosphate market entered the slack season. The switch to exports, meanwhile, is

Courtesy of Kcomber, owner of CCM and Tranalysis

China News Round-up

supported by peak seasonal demand for DAP in international markets, especially India and Pakistan. Cooperation between major Chinese manufacturers has enabled the DAP f.o.b. price to be set at around \$350/t. Demand for monoammonium phos-

phate (MAP), on the other hand, remains low in both China and overseas markets. Comparatively high MAP prices fell slightly in May, but resulted in only a few extra orders from Chinese compound fertilizer producers. China's MAP capacity is running at just 40 percent currently, a lower operating rate than in previous years, due to the depressed state of the market.

China's phosphate fertilizer market may well remain depressed for a while longer. Domestic demand traditionally picks up again in July. But the market in China's northeast is saturated due to manufacturers overestimating regional demand. Some of this excess supply in the northeast has been redirected to Shandong and Hebei provinces. This means

Phosphate producers target exports New HF project

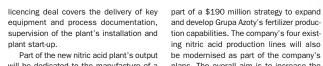
Yunnan Wengfu-Yuntianhua Fluorine Chemical Technology started construction of its 30,000 t/a anhydrous hydrogen fluoride (HF) project in Kunming, China, in early April. The company is a joint venture between Yunnan Yuntianhua and Wengfu Group.

Once completed, the project will be the largest single HF production line via the fluosilicic acid route. The project incorporates Wengfu Group's in-house R&D expertise with technology acquired from Switzerland's BUSS Chem Tech. This project will fully utilise fluoride, iodine and silicon resources, promote sustainable development in the phosphate industry, and conserve resources. The project chimes with national strategies promoting the development of a circular economy in China, by turning wastes into resources.

Guizhou Kailin innovates

Guizhou Kailin Holdings Group is to collaborate on innovation with the Institute of Agricultural Resources and Regional Planning (IARRP), part of the Chinese Academy of Agricultural Sciences. The terms of the cooperation were agreed in Guizhou Province in Anril

Adding value, by developing new ammonium phosphate products, and improving manufacturing efficiency by upgrading fer-



Grupa Azoty is investing in a fifth nitric acid plant and modernising its four existing plants at its Puławy complex in Poland. The company signed a major nitric acid technology contract for Pulawy with thyssenkrupp Industrial Solutions in April. The

will be dedicated to the manufacture of a

new line of speciality liquid and solid fertilizers (magnesium nitrate, calcium nitrate and potassium nitrate), with a target production capacity of 600 t/d.

tion at Pulawy, and increase downstream fertilizer output.

The new nitric acid plant is a central



be up to full production capacity (two million t/a) by the end of this year

KSPC also took delivery of its first domestic rail cars during June. These will transport potash from Bethune mine to the company's North American customers. The cars are supplied by National Steel Car (NSC), the same manufacturer that produced the company's international delivery fleet (Fertilizer International 478, p14). The domestic cars have a different livery but are built to an identical specification. KSPC will receive 200 domestic rail cars from NSC from August, with more to follow during the next few years.

Martin Brown, president of K+S North America, said: "KSPC's domestic fleet is one of the cornerstones of our North American logistics network." Ulrich Lamp added: "The high-efficiency design of these cars is fit for our company's world-class facility. After producing our first tonnes of potash at Bethune mine, we are thrilled to be preparing to move our product to market."

> and develop Grupa Azoty's fertilizer production capabilities. The company's four existing nitric acid production lines will also be modernised as part of the company's plans. The overall aim is to increase the scale and efficiency of nitric acid produc-

> > Grupa Azoty plans to invest more than \$270 million in nitrate fertilizer production

www.fertilizerinternational.con

of the plant's phosphoric acid output. The

site, operated by ICL subsidiary ICL Rotem.

ICL says it took immediate action to stop

phosphogypsum water from leaking out of

the accumulation pool, in full coordination

with the Israeli Ministry of Environmental

Protection. Insurers have been notified about

the Rotem spill, and the company is inves-

tigating the circumstances surrounding the

incident to prevent any future recurrence. ICL

says it is currently unable to fully assess the

ramifications of the incident and, because of

this, the environmental and financial implica-

of Environmental Protection ordered ICL

Rotem to discontinue use of the three

active phosphogypsum water accumula-

tion pools (Pools 1-3). It also asked the

company to submit an alternative plan

for the accumulation of phosphogypsum

water generated by fertilizer production.

ICL Rotem has responded to this request

by submitting an application for the alter-

ther developments relating to the incident.

ICL says it will update the public about fur-

native, temporary use of Pool 4.

After the incident, the Israeli Ministry

tions are not vet clear

manufactures phosphate fertilizers.



CONTENTS

What's in issue 479

COVER FEATURE 1

Oil palm nutrient needs

COVER FEATURE

China's fertilizer industry

COVER FEATURE 3

Nitrogen projects head east

COVER FEATURE

Phosphorus recovery



BCInsight

Southbank House, Black Prince Road London SE1 7SJ, England Tel: +44 (0)20 7793 2567 Fax: +44 (0)20 7793 2577 Web: www.bcinsight.com www.bcinsightsearch.com

by 2021, including the construction of two granulation plants. The company will also expand its product range by introducing six new fertilizers over the next four years. These new products will also support the manufacture of blended fertilizers at Grupa Azoty's Dobre Miasto plant.

Jacek Janiszek, president of Grupa Azoty Puławy, said: "This is currently the largest investment project under way in the Grupa Azoty Group's fertilizer segment - and is the Puławy plant's largest in more than a decade. The fertilizer segment is particularly important for the entire Grupa Azoty Group as it generates about 60% of its revenue."

Richard Saure, head of the nitrates and phosphates operating unit at thyssenkrupp Industrial Solutions, commented: "The technology we have purchased for the new nitric acid line at Grupa Azoty Puławy is a modern and proven solution that meets the highest environmental requirements."

GERMANY

10

13

15

18

21

22

23

25

28

29

Shell and Sandvik produce sulphurenhanced urea

Shell and Sandvik have successfully incorporated elemental sulphur during urea granulation.

The two companies demonstrated the integration of Shell Thiogro Urea-Elemental Sulphur (ES) technology and Sandvik Rotoform equipment during a series of continuous plant trials at Sandvik's production centre at Fellbach, Germany

The granulated speciality fertilizer obtained contains 70% finely-dispersed elemental sulphur in a matrix of urea. During the trials, an emulsion of Shell Urea-ES was fed to a Sandvik Rotoform unit and deposited as 2-4 mm diameter drops across a steel belt cooler. Water was then sprayed against the underside of this belt. This ensured no cross-contamination occurred. The liquid droplets were converted into solid pastilles as they moved along the belt. The final solid product was collected at the end of the belt for conveying, storage and bagging.

Sandvik's standard Rotoform High Sneed unit can produce up to 150 t/d of Shell Urea-ES granules, making it ideal for customers looking to diversify and make speciality fertilizers. More Rotoform lines can be installed in parallel to increase capacity

Sandvik and Shell plan to support both greenfield and brownfield installations. This

will allow current and new Rotoform owners to add the production of Shell Urea-ES fertilizer to their product portfolios. "We are pleased to collaborate with

Sandvik to granulate our new Shell Urea-ES technology products on their robust Rotoform equipment. With this success, more and more fertilizer producers can granulate our urea + elemental sulphur fertilizer to potentially unlock better crop yields and improve soil health," said Michael Lumley, vice president of Shell Sulphur Solutions. "Our collaboration with Shell for the Urea Elemental Sulphur has been a rewarding partnership," said Johan Sjögren,

managing director of Sandvik Process Systems. "We believe specialty fertilizers are the future, as they promise not only a winwin situation for both farmers and fertilizer producers, but also contribute to a better environment.'

Tata Chemicals sells its urea business to Yara

INDIA

Tata Chemicals Ltd has agreed to sell its urea business to Yara for \$430 million. The sale will be made to Yara Fertilisers India Private Ltd, the Indian-based subsidiary of Norwegian parent Yara International AS.

The urea sell-off and move away from fertilizers is part of a strategy by Tata Chemicals to focus on higher margin, value-added products and nutritional supnlements

"We are exiting the fertilizers business, which has led to savings across the board, including in interest income," commented Tata's managing director and CEO R. Mukundan, "With this, we will not be in the fertilizer business in North India any longer. We will remain in the Eastern region, in certain markets, with the intent to maximise cash generation."

The deal is expected to go through during the next three months, pending approval from the Indian National Company Law Tribunal

Urea bag weight cut by five kilos

The Indian government is reducing the standard size for bagged urea by five kilograms, down from the present 50 kg size to a 45 kg standard weight in future. The government hopes the move will cut the amount of urea used by farmers, and potentially cap or reduce the spiralling subsidy budget for Indian fertilizers. The 2017/18 budget has been set at 700 bil-

lion rupees (\$11.2 billion). This includes \$2.2 billion set aside for urea imports during the financial vear.

The fertilizer ministry calculates that the move to smaller bags could reduce consumption by 10 percent, if farmers use two 90 kg bags per acre, versus the current practice of using two 50 kg bags.

Urea application rates in India have already fallen by 4-6 percent since the switchover to neem-coated urea, according to the agriculture ministry. Yet India still needed to import eight million tonnes of urea to meet domestic demand in 2016/17, even though domestic urea production hit a record production of 24.2 million tonnes last year.

The Indian government is also hoping to reopen closed urea plants to ramp-up domestic production and reduce the country's import reliance.

JORDAN

Manaseer Group unveils fertilizer complex project

Manaseer Group and the Agaba Development Corporation signed a land lease agreement for the development of a \$1 billion fertilizer complex during the World Economic Forum in May.

The agreement covers 11 individual plants. Speciality fertilizers will be produced using Jordanian phosphate, potash and bromine raw materials. Some 90% of production will be destined for export, according to Manaseer Group.

The project to build the complex should be executed later this year with production scheduled to start early in 2020. Manaseer said the project is to be "entrusted to one of the world's largest contracting companies" and will also use the latest European equipment.

"The significance of the concerned project is based on the fact that it will be the first project in the world to produce all kinds of specialized fertilizers, which will make Jordan one of the most important fertilizer providers in the world, ranking the second place after China globally." Manaseer chairman Ziad Al Manaseer said in a statement

Manaseer awarded WorleyParsons a management consulting services contract for the project in March. The firm will act as the project's technical advisor, supervising engineering, procurement and construction (EPC) services for the fertilizer complex over a three-year period.

SPAIN

EuroChem buys stake in Hispalense

Spain's Hispalense de Liquidos has sold a minority stake (50 percent minus one share) to Swiss-headquartered EuroChem Group.

Hispalense is a family-owned liquid NPK producer located in Seville in the south of Spain. The part-purchase will enable EuroChem to expand its premium product range, by providing extra production capabilities and new technical know-how.

Hispalense manufactures a range of customised fertilizers, mainly selling these directly to local farmers. The company's 1,500 t/d capacity plant currently produces around 50,000 t/a of liquid fertilizer blends. These are mainly based on urea ammonium nitrate (UAN), phosphoric acid, monoammonium phosphate (MAP), urea and potash. The Seville plant also has a 21,000 tonne storage capacity for liquid and solid raw materials, and, advantageously, has direct port access.

Dmitry Strezhnev, EuroChem CEO, commented: "The acquisition of a stake in Hispalense, a well-established player in the Spanish fertilizer market, reflects our intention to expand our premium product port-

> Ludman Industries **The World Leader** in Fertilizer Compaction Offering complete systems -engineered and integrated solutionsfor producing granular fertilizer. www.ludman.net Compactors 🔵 Granulators 🌒 Turnkey Systems 🌒 Briquetters 🌒 Flaking Mills, 4810 N. 124th Street, Milwaukee, WI 53225 P 414-431-3500 F 414-431-1850 Email: sales@ludman.net

folio. This is an interesting growth area for

us and we see it has some exciting poten-

tial. The additional technical expertise will

enable us to produce a new variety of such

fertilizers and further support our customers with their efforts in sustainable farming."

Juan Romero, chairman of Hispalense

de Liquidos, added: "This is a win-win

opportunity for us, giving us the ability to

market some of EuroChem's value-added

fertilizers in Spain and to further promote

The purchase price and precise terms

our liquid fertilizer technology worldwide."

of the deal have not been disclosed.

ICL cuts phosacid production due

ICL has cut phosphoric acid production at

its Rotem plant in Israel's Negev region fol-

lowing a leak. The partial collapse of a dike

on 30 June resulted in a phosphogypsum

leakage from an accumulation pool, the

the affected unit, although, according to

ICL, this is responsible for less than half

ICL has partially ceased production at

company said in a statement.

ISRAEL

to leak

People

2

n

13

15

18

22

23

24 25

26

27

28

Rakesh Kapur is the new chair of the International Fertilizer Association (IFA). Mr Kapur, the joint managing director of the Indian Farmers Fertilizer Cooperative (IFFCO), was elected at IFA's annual conference in Marrakech in May. OCP Group's CEO **Mostafa Terrab**, a long-standing IFA executive board member, was nominated as IFA's vice-chair.

Mr Kapur is currently completing his term as chair of the Fertilizer Association of India (FAI). He has held various senior Indian government positions, including as director of the Ministry of Chemicals & Fertilizers and the Telecom Regulatory Authority of India. Latterly, he served as the additional assessor and collector at the Municipal Corporation of India, immediately prior to joining IFFCO.

Rakesh Kapur has previously chaired IFA's Production and International Trade Committee. He also joined IFA's executive board in 2015, when he was elected as vicechair and chair of IFA's Finance Committee.

Mr Kapur said: "I am honoured and delighted to assume IFA's Presidency and will continue to further advance and expand IFA's strategic role in promoting product and nutrient stewardship initiatives around the world and delivering added value through its programs on statistics and market analysis. Under his leadership, my predecessor, Dr Jawahery, has already accomplished major advances in driving the industry's commitment to the Sustainable Development Goals. I pledge to continue this engagement in my new role, and ensure that IFA supports the industry to contribute to the important Agenda 2030 Goals. I am also delighted to oversee the development of a strategic, future oriented outlook for plant nutrition and our industry

during my two year Chairmanship." **Dr Burkhard Lohr** officially became chairman of K+S Group's board of executive directors in May. **Thorsten Boeckers** also joined the board as chief finance officer (CFO). Dr Lohr (54) and Mr Boeckers (42) join three other executive directors on the board: Dr Otto Lose (46), who has been responsible for the potash and mag-

nesium products business unit since the start of 2017, personnel director, Thomas Nöcker (59), and Mark Roberts (54) who is responsible for the salt business unit. "We look to the future with great optimism. With our two strong pillars, we have an excellent basis for further developing the company over the long term. We are also ready to explore new avenues," com-

 mented Dr Lohr.
 h

 Dr Andreas Kreimeyer was elected as
 s

 chaiman of the company's supervisory board
 r

 in May, as previously announced (Fertilizer
 s

 international 478, p16). He warmly welcomed
 t

 the company's new chairman: "Having been
 r

 CFO for five years, Burkhard Lohr is familiar
 in

 with all aspects of K+S. He stands equally for
 s

 continuity and for a willingness to change. I
 a

 wish him and his colleagues, as well as all
 m

 employees of the K+S Group, every success
 h

 and all the best for the future".
 in

Rinat Gizatulin has been appointed deputy general director of JSC Uralchem. He has been tasked with coordinating the work of a new Government Relations Directorate set up by the company in May. Additionally, Dr Gizatulin has also been appointed as an advisor to the CEO of PJSC Uralkali.

Uralchem has also announced the for appointment of **Anatoly Shabilinsky** as bu general director of Voskresensk Mineral Fertilizers (VMF), JSC. He replaces **Sergey** ba

Drinevsky, who had held this position since 2012. During a visit to VMF, Dmitry Konyaev, Uralchem's CEO, expressed gratitude to Sergey Drinevsky for his great work during a difficult period for the company.

PhosAgro's board of directors has reelected **Sven Ombudstvedt** as its chairman. **Andrei Guryev**, vice-president of the Russian Union of Chemists, was re-elected deputy chairman. Mr Guryev was also made chairman of PhosAgro's strategy committee.

Peter Feldhaus is the new CEO of thyssenkrupp Industrial Solutions. He was previously the CEO of the Marine Systems part of the business. Dr Feldhaus, (50), was appointed CEO and made an executive board member by the supervisory board of Industrial Solutions, effective 4 May. Guido Kerkhoff, supervisory board chairman of Industrial Solutions, wished him every success in his new role: "Peter Feldhaus has outstanding strategic skills and experience in various sectors. As CEO, he integrated Marine Systems more fully into the overall structure of the Industrial Solutions business area and linked strategy and sales closer together, and as a result was able to leverage synergies. In his former role as the Group's strategy chief, he also closely supported the realignment of Industrial Solutions "

Dr Rolf Wirtz, (53), becomes the new CEO of thyssenkrupp Marine Systems, having previously been CEO of Atlas Elektronik. The acting CEO of Industrial Solutions, **Stefan Gesing**, has returned to his duties as CFO. "Stefan Gesing has systematically driven forward the urgently needed transformation program in our plant engineering business area. We are extremely grateful to Mr Gesing for taking on this double workload." commented Kerkhoff.

Calendar 2017 SEPTEMBER OCTOBER 9.11 East and Sout

47.40

TFI World Fertilizer Conference, WASHINGTON, DC, USA Contact: Valerie Sutton Fax: (202) 962-0577 Email: vsutton@tfi.org

26-28

8th GPCA Fertilizer Convention, BAHRAIN Contact: Ammara Shahiryar Tel: +9714 4510666, Ext. 10 Email: ammara@gpca.org.ae P311 East and Southern Africa Fertilizer Agribusiness Conference, MAPUTO, Mozambique Contact: CRU Events Tel: +44 (0)20 7903 2444 Email: conferences@crugroup.com

10:12 30th AFA Technical Conference, AMMAN, Jordan Contact: Arab Fertilizer Association Tel: +20 2 23054464 Email: af@arabfertilizer.org

24-26 IFA Crossroads Asia-Pacific Conference,

HANGHAI, China Contact: IFA Conference Service Tel: +33 1 53 93 05 25 Email: conference@fertilizer.org Web: www.fertilizer.org

NOVEMBER

6-9 Sulphur 2017, ATLANTA, Georgia, USA Contact: CRU Events Tel: +44 (0)20 7903 2444 Email: conferences@crugroup.com





EVERGROW FOR SPECIALITY FERTILIZERS

Head Office: B 93 - Street 15 - Smart Village - Km 28 Cairo - Alex desert road - Egypt Tel.: 02 353 710 91/92/93 - Fax: 02 353 710 89 E-mail: globalmarketing@evergrowfert.com / www.evergrowfert.com



What's in issue 479

COVER FEATURE 1

Oil palm nutrient needs

COVER FEATURE 2

China's fertilizer industry

COVER FEATURE 3

Nitrogen projects head east

COVER FEATURE 4

Phosphorus recovery

FERTILIZER INTERNATIONAL ISSUE 479 JULY-AUGUST 2017

NOCILS

BCInsight

Southbank House, Black Prince Road London SE1 7SJ, England Tel: +44 (0)20 7793 2567 Fax: +44 (0)20 7793 2577

Web: www.bcinsight.com www.bcinsightsearch.com

www.fertilizerinternational.com

21

23

25

28

29



What's in issue 479

COVER FEATURE 1

COVER FEATURE 2

China's fertilizer

COVER FEATURE 3

COVER FEATURE

Phosphorus

recovery

Nitrogen projects


Oil palm nutrient

CONTENTS

needs

industry

head east



Oil palm is grown on 18 million hectares worldwide, yielding four tonnes of oil or more per hectare, making it the world's most efficient oil crop. Indonesia and Malaysia are the main palm oil producing countries, accounting for around 85 percent of world output.

il palm (*Elaeis guineensis*) is the world's highest yielding perennial oil crop. The species, once a native of west and southwest Africa, is now cultivated in Madagascar, Sri Lanka, Malaysia, Sumatra, Central America, the West Indies and several Indian and Pacific Ocean islands.

Single-stemmed mature palms grow to a height of 20 metres and produce new pinnate leaves, 3-5 metres long, every year. Palms produce a reddish colour fruit, roughly the size of a large plum, in large bunches. These take 5-6 months to mature and weigh 5-30 kg, depending on

the tree's age. Each fruit (30-35% oil content) consists of a fleshy outer layer (the pericarp) together with a single seed (the palm kernel), both of which are oil-rich. The harvested fruit yields commercially valuable palm oil (4-6 t/ha), high-quality kernel oil

(0.4-0.6 t/ha) and kernel meal. Importantly, the palm oil and palm kernel oil obtained have a significantly different fatty acid composition.

The most suitable areas for oil palm cultivation are located between ten degrees north and south of the equator. Being a tropical tree, palms thrive in sunny and humid conditions, and prefer a temperature of between 24 and 32 degrees centigrade and rainfall evenly distributed throughout the year. Oil palms are now most widely cultivated in Indonesia and Malaysia, the world's two largest palm oilproducing nations.

Palm oil production

Over the last two decades, palm oil production has rocketed globally, from 15.2 million tonnes in 1995 to 62.6 million tonnes in 2015. This production volume is the highest of any vegetable oil, exceeding the second biggest oil crop, soybean, by more than 10 million tonnes.

Remarkably, palm oil produced over one-third of total global vegetable oil output in 2015 (179.6 million tonnes) from just seven percent of the land dedicated to oil crop cultivation worldwide (274.4 million hectares). On average, oil palm requires less than half the land used by other oilseed crops, such as sunflower, soybean or rapeseed, to yield similar amounts of oil. Indonesia (53%) and Malaysia (32%)

account for over four-fifths of global palm oil production. However, oil palm cultivation is on the rise in other parts of the world, with Central America (3.4 million tonnes). Thailand (1.8 million tonnes)

and West Africa (2.4 million tonnes) accounting for significant additional production. Although the production and consumption of sustainable palm oil is on the rise, the encroachment of oil palm plantations onto high conservation value forest (HCVF) and peatland remains a major environmental concern (*Fertilizer* International 439, p.20).

Palm oil consumption and use

Global consumption rose from 14.6 million tonnes in 1995 to 61.1 million tonnes in 2015, making palm oil the most widely consumed type of vegetable oil in the world. Indonesia, China, India, and the EU are the main consuming regions and countries, the latter three accounting for 48 per cent of global imports in 2015.

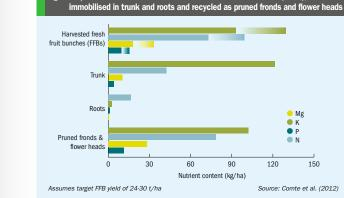


Fig 1: Oil palm: nutrients removed as harvested fresh fruit bunches (FFBs)

Oil palm nutrients needs

in Southeast Asia, Africa and Brazil repre-The nutrient needs of oil palm are fairly sents a major end-use for crude palm oil. In well understood. Oil palm requires par-Europe and the United States, in contrast, ticularly large quantities of potassium, palm oil is mostly consumed as a refined. supplemented by nitrogen, phosphorus, odourless, pale yellow oil. This makes it magnesium and boron. Copper and zinc fera valuable, affordable ingredient, adding tilization is also necessary on peat soils1. texture and taste in many food products, Nutrients are required by fresh fruit including margarine, chocolate, ice cream bunches (FFBs), the harvested part of the and bakery products. Refined palm oil is plant, and are also immobilised in other also widely-used in soap, candles, and cosbiomass such as the trunk and roots (Figmetics. More than half the product lines ure 1). Nutrients can be recycled by returnon sale in supermarkets contain palm oil, ing pruned fronds and flower heads (male according to one estimate. inflorescences) to the soil.

Table 1: Nutrient deficiency symptoms

Palm oil is used in both crude (25%)

and refined form (75%). Domestic cooking

	of official and a second se	
Nutrient	Effect of deficiency	Visual symptom
Nitrogen	Decreased bunch weight and number Decreased vegetative dry matter production Suppressed net assimilation rate Increased phyllochron time	Chlorosis in younger leaves Stunting
Phosphorus	Yield decrease on some soilsReduced yield response to N and K fertilizers	Conical trunk shape
Potassium	Strongly decreased bunch weight and numberDecreased vegetative dry matter production	 Yellow spotting in older leaves
Magnesium	 Yield decrease on some soils Reduced yield response to N and K fertilizers Reduced oil/bunch ratio 	Yellow/orange colour in older leaves exposed to sunlight
Boron	 Decreased bunch number and yield when leaf deficiency symptoms are present 	Crinkling of older leavesStunting of young leaves ('little leaf')
Copper, zinc	 Reduced bunch number and size (Zn, Cu) Reduced photosynthesis (Zn) Decreased vegetative dry matter production (Zn) 	 Yellowing and necrosis in older leaves starting at the tip
Source: Woittieza et al. (2017)		

Yield responses and nutrient deficiencies


Fertilizer applications are needed to provide a balanced supply of nutrients and to replenish nutrients removed during harvesting. For harvested fresh fruit bunches, per hectare yield responses are greatest for potassium (15-19 kg/kg K) and nitrogen (0-45 kg/kg N) but less marked for phosphorus (0-20 kg/kg P). Yield increases of up to 45 percent have also been obtained with magnesium applications (kieserite) on yellow sandy loams in north Sumatra¹. Leaf or stem measurements of N, P, K and Mg are generally necessary to determine both nutrient deficiencies and the

mine both nutrient deficiencies and the right fertiliser recommendation. Thresholds for nutrient deficiencies are site- and soil-specific rather than generic. Leaves will show signs of deficiency if nutrient deficits are severe (Table 1)¹.

Oil palm nutrient demand

sium, On average, fertilizer applications fall well short of crop nutrient demand in the major oil palm growing countries of Southeast Asia, with fertilizers being applied at 40-90 percent of recommended rates. A of the 2013 International Fertilizer Association other (IFA) study found that average potassium applications for Malaysian plantations were double those of Indonesian plantations, and three times greater than those in Thailand². Despite this, even Malaysian

> FERTILIZER INTERNATIONAL ISSUE 479 JULY-AUGUST 2017



Southbank House, Black Prince Road London SE1 75J, England Tel: +44 (0)20 7793 2567 Fax: +44 (0)20 7793 2577 Web: www.bcinsight.com www.bcinsightsearch.com

www.fertilizerinternational.com

www.fertilizerinternational.com

Ν

returns³.

Application rates

PK fertilizers are also applied3.

Fertilizer application rates vary accord-

ing to climate, soil type, the age of the

palm (immature vs mature) and target

vield. Typical application rates for oil palm

in Southeast Asia are shown in Figure 2.

2

10

13

15

18

23

25

27

28

29

CONTENTS

What's in issue 479

COVER FEATURE 1

Oil palm nutrient needs

COVER FEATURE

industry

Nitrogen projects head east

Phosphorus recovery



BCInsight

Southbank House, Black Prince Road London SE1 7SJ, England Tel: +44 (0)20 7793 2567 Fax: +44 (0)20 7793 2577 Web: www.bcinsight.com www.bcinsightsearch.com

applications were insufficient to replace The frequency and timing of applications the N. P and K removed by a 30 t/ha fresh depend on factors such as rainfall and soil type. More frequent fertilizer applications at In Indonesia, large quantities of nutrilower rates are advised where there is a ents are required to maintain yields in oil risk of large nutrient losses through runoff palm plantations established on the poorly or drainage - such as on sandy soils and/ fertile inland and upland soils of Sumatra or sloping land. Scheduling applications to and Borneo - making the use of mineral account for rainfall helps avoid substantial fertilizers compulsory³. Because of this. nutrient losses. The general guidance is to fertilizers can account for 50-70% of the avoid applying fertilizers during high rainfall

Indonesia

95

11

111

Table 2: N, P and K application on oil palm in Indonesia, Malaysia, and Thailand, 2010/11

Thailand

41

9

39

Total application ('000 t/a)

Malaysia

374

78

821

Indonesia

cost of field operations and about 25% of

the total cost of production. Efficient ferti-

lizer use is therefore crucial, both to max-

imise yields and ensure good economic

*Assumes 30 t/ha FFB vield

fruit bunch vield (Table 2).

548

61

643

periods³, such as months with: More than 250 mm of rain overall High rainfall on more than 16 days High-intensity rainfall events of more

Annual application rate (kg/ha)

Malaysia

91

19

199

Thailand

72

16

69

than 25 mm in a single day Immature palms generally require more frequent fertilizer applications. It is the prac-

tice in some plantations to apply fertilizers Urea, triple superphosphate (TSP), rock close to the base of palms in early years. phosphate, ammonium sulphate (AS), but later extend applications to the tree muriate of potash (MOP) and kieserite are avenues, once the canopy overlaps and the main fertilizers used on oil palm plantaroots become well-developed. tions in Indonesia, Blended NPK, NP, and

Fertilizer recommendation systems

A number of fertilizer recommendation svstems have been developed for oil palm. These include two systems developed by Malaysia's Applied Agriculture Research

group: the site-specific vield potential (ASYP) and the integrated site-specific fertilizer recommendation system (INFERS). The Foster system, which combines leaf analysis data with site-specific characteristics, is another choice. The International Cooperation Centre in Agronomic Research for Development (CIRAD) has also developed response curves for leaf nutrient concentration versus FFB vield. These enable optimum economic fertilizer application rates to be determined, based on leaf analysis and soil type.

> Their main purpose of all these systems is to ensure

- Each palm is supplied with an adequate and balanced supply of nutrients for healthy growth and optimum economic yields
- Fertilizer applications result in the efficient uptake of nutrients

Annual nutrient removal*(kg/ha)

146

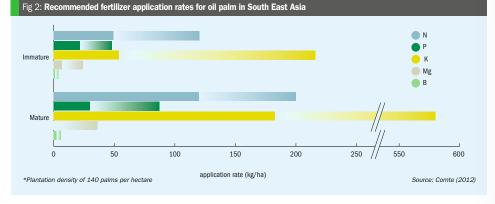
19

248

Source: Heffer (2013)

- The use of mineral fertilizers is integrated with the recycling of palm residues Negative environmental impacts are
- reduced or avoided, particularly overfertilization, nutrient loss and land degradation

Best management practices (BMPs) have been developed by the Roundtable on Sustainable Palm Oil (RSPO) for the cultivation of



certified sustainable palm oil. These BMPs include detailed fertilizer management advice than half of oil palm plantation costs. for oil palms grown on peat4. The RSPO's recommendations are summarised below.

Sustainable fertilizer use

An adequate and balanced supply of nutrients is vital for high productivity oil palm on peatland. Recycling nutrients, by placing pruned fronds between palms, can significantly reduce costs by lowering mineral fertilizer use. The RSPO also encourages greater use of palm oil mill by-products for nutrient recycling, such as decanter solids and composted empty fruit bunches.

Nitrogen and potassium fertilizer applications need to be co-ordinated to avoid N/K imbalance problems, particularly the reduced FFB vields caused by 'whitestripe' disorder. Excessive nitrogen use can also lead to undesirable nitrous oxide emissions, and should therefore also be avoided. Nitrous oxide is an aggressive greenhouse gas and its generation, especially on peatlands under wet conditions, contributes significantly to the climate impacts of oil palm plantations.

ecophos EVERYDAY. FEEDING THE PLANET! ECOPHOS THROUGH ITS SUBSIDIARY ALIPHOS IS A MARKET LEADER IN ANIMAL FEED PHOSPHATE. WANT TO PEEK INTO THE FUTURE? WWW.ALIPHOS.COM h Aliphos ecophos CHANGE YOUR MIND ABOUT PHOSPHATE /Technophos

Because of high water infiltration rates on peat, keeping fertilizer leaching to a minimum is essential, to control costs and keep production profitable. This is especially true of growing regions with high and frequent rainfall. Sarawak, for example, experiences 3,000-5,500 mm of rain annually and 180-220 days of rain each year. Strict timing of fertilizer delivery to avoid high rainfall periods is also particularly critical when applying boron and potash

Fertilizer inputs can account for more

fertilizers, as these easily leach. Immature and mature palms require different fertilizer application strategies, as follows

Fertilization of immature palms on peat: The use of controlled-release fertilizers at planting is helpful in regions short of labour, and also reduces leaching losses.

release NPK fertilizer (e.g. 17:8:9:3) and 0.5 kg of rock phosphate in the planting hole at planting



palm circle during the first two years of plant-

ing to avoid excessive calcium build-up, as

For mature palms, the RSPO suggests ferti-

lizer recommendations based on annual leaf

analyses and nutrient trial results. Straight

fertilizers (urea, MOP, rock phosphate,

borate, $CuSO_4$ and $ZnSO_4$) are normally used

for mature palms. High potash applications

(4-6 kg MOP/palm/year, split between 2-3

applications) are typically needed to obtain

palms come into full maturity. Growing tri-

als on peat in Riau, Indonesia, have shown

that applying potash without nitrogen fer-

tilizer lowers FFB yield. Excessive potash

application rates (>6 kg MOP/palm/year)

www.fertilizerinternational.com

Fertilization of mature palms on peat:

this may antagonize potassium uptake.

 Followed by surface application of 2.5 kg of powdered limestone Acidic peat is best limed (2.5 kg of limestone per palm annually) just outside the

China's fertilizer

COVER FEATURE 3

COVER FEATURE

high yields on peat. The use of coated urea is useful way of reducing volatilisation losses and nitrous oxide emissions. According to the RSPO, the K₂O:N ratio of fertilizer applications needs to be increased progressively, from around three in the second year of planting to about 4.5 when the

The RSPO recommends the following for each palm to ensure healthy growth for 10-11 months: Application of 0.3 kg of controlled-

also decrease oil-to-bunch ratio, as well as depressing both magnesium and boron uptake, so affecting yields.

In plantations with fluctuating water tables or which flood periodically, urea and MOP mixtures can be applied together in perforated plastic bags. This results in a slow release effect, thereby reducing losses. By placing two bags per palm roughly two metres from the palm base, this fertilizer application method is able to regulate fertilizer release over a 4-5 month period.

Oil palm's yield response to phosphorus is not usually significant on peat. A minor input of about 0.5 kg rock phosphate annually is normally sufficient to maintain optimum phosphorus leaf status. Higher rates of rock phosphate application (>1.0 kg/ palm/year) are not advised, as this reportedly reduces copper and zinc uptake.

12

13

14

15

18

20

21

22

23

24

25

28

29

Copper and zinc availability can be an issue due to their fixation in peat. Fortnightly spraying of copper solution (15 g CuSO4 dissolved in 18 litres) on young palms suffering from severe copper deficiency should be carried out until new fronds turn green. For severe cases of zinc deficiency in young palms, fortnightly foliar spraying (80 g of ZnSO₄ dissolved in 18 litres) is beneficial. Borate application (80-120 g/palm/year) is considered important in the early stages of production. Inadequate boron will lead to significant yield declines due to leaf deformation and the impacts of deficiency on inflorescence and bunch formation.

Manufacturer fertilizer recommendations

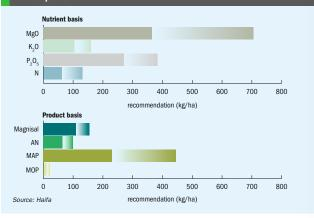
K+S KALI GmbH produces a fertilization guide for oil palm as part of its online crop advisory service. The German potash producer stresses the importance of potassium, magnesium, sulphur and boron as oil palm nutrients, mainly because:

- Potassium secures yield and quality
- Magnesium is necessary for high photosynthesis
- Sulphur is essential for oil quality
- Boron is a vital micronutrient in oil palm nutrition

Potassium is the most important nutrient, suggests K+S, as high oil yield targets cannot be achieved without adequate potash supply. Leaf potassium content is also known to correlate with fruit bunch size and bunch number.

For a target FFB yield of 30 tonnes, K+S advises a standard fertilizer recommendation of:

Fig 3: Annual nutrient requirements and fertilizer recommendations for mature oil palms



3.0-3.5 kg of MOP applied in two applications for mineral soils and up to three applications in peat soils, and
 1.5 kg of its ESTA *Kieserite* product to

supply the magnesium needs of each palm
Alternatively, 5.5-6.0 kg of *Kom-Kali+B*

is recommended, split into three applications, to supply essential potassium, magnesium and boron simultaneously

Haifa Group also provides nutritional recommendation for oil palm. These are based on a plantation density of 128-148 trees/ha, an expected FFB vield of 10-18 t/ha. and a first harvest 32-38 months after planting. Potassium deficiency is very common. and is the major vield constraint in sandy or peaty soils, advises Haifa. Whereas nitrogen deficiency is usually associated with waterlogging, heavy weed infestation and topsoil erosion. Leaves become shorter in phosphorus-deficient palms and fruit bunch size and trunk diameters are also reduced. Haifa recommends supplying mature oil palms with sufficient N, P, K, and Mg through the application of MOP, monoammonium

phosphate (MAP), ammonium nitrate (AN) and *Magnisal* (magnesium nitrate). It provides average fertilizer application rates for mature oil palms aged six years and over (Figure 3). Haifa advises that:

 Nitrogen should be split into several dressings, the last application timed at least 3-4 months before the start of the dry season in regions with an extended dry period

 Water-soluble phosphate sources are preferrable during the palm's immature phase

> Potash should be spread over the circle around young palms but later broadcast between rows when these mature

Concluding remarks

Yield gaps in commercial palm oil plantations are large. This is partly linked to insufficient fertilizer application rates, these being 40-90% below recommendations in Southeast Asia. Potential oil yields of up to 8 t/ ha are achievable in most oil palm growing regions, whereas average actual oil yields are closer to 3.3 t/ha. Encouragingly, there is much scope for closing this vield gap and simultaneously improving plantation sustainability. However, yield responses to micronutrient fertilizers - and attendant issues in mature plantations such as waterlogging, drainage, and plant stress - remain poorly understood¹


References

- Woittieza, L. et al., 2017. Yield gaps in oil palm: A quantitative review of contributing factors. *European Journal of Agronomy*, 83, 57-77.
- Heffer, P., 2013. Assessment of Fertilizer Use by Crop at the Global Level. International Fertilizer Association (IFA), Paris.
 Comte, I. et al., 2012. Agricultural Prac-
- Gome, in Certan, Dollar, Agronomy, Internation Hub tices in Oil Palm: A Review. In: Sparks, D. (ed). Advances in Agronomy, Volume 116, 71-124. Elsevier.
 Lim, K. et al., 2012. RSPO Manual on Best
- Management Practices (BMPs) for Existing Oil Palm Cultivation on Peat. RSPO, Kuala Lumpur.

Fertilizer International 479 | July-August 2017

Polysulphate

Only by ICL Fertilizers



COVER FEATURE 2

China's fertilizer industry

COVER FEATURE 3

Nitrogen projects head east

COVER FEATURE 4

Phosphorus recovery

Polysulphate is a new multi-nutrient fertilizer that is natural, sustainable, and suitable for all crops. This pure, organic mineral contains four key plant nutrients – sulphur, potassium, magnesium and calcium – to ensure that farmers achieve increased yields and improved quality.

ICL Fertilizers, a leading manufacturer and provider of fertilizers, is the first and only producer in the world to offer this cost-effective answer to crop nutrition.

For better crops, trust in Polysulphate.

www.polysulphate.com



Polysulphate Potash Phosphates Fertilizers Specialty Fertilizers Feed Phosphates

BCInsight

FERTILIZER INTERNATIONAL

JULY-AUGUST 2017

Southbank House, Black Prince Road London SE1 75J, England Tel: +44 (0)20 7793 2567 Fax: +44 (0)20 7793 2577 Web: www.bcinsight.com www.bcinsightsearch.com



15

17

18

19

21

23

28



China at the crossroads

China is the world's largest producer, consumer and exporter of urea and finished phosphate products. Yet the country's fertilizer industry is at the crossroads currently due to structural oversupply. We report on the outlook for China's nitrogen and phosphate sectors, particularly the prospects for capacity closures, diversification and restructuring,

hina wields enormous influence over the global fertilizer industry. Whatever the product, from primary nutrients to speciality fertilizers, from feed phosphates to sulphate of potash (SOP). any analysis of the global marketplace inevitably returns to one key question: how will China hehave?

Chinese agriculture now accounts for about one-third of overall global fertilizer consumption. Over the last two decades ago, the country has grown to become the world's largest producer, consumer and exporter of urea and finished phosphates. Having

reached self-sufficiency, the country has also emerged as a major nitrogen and phosphates exporter, placing a significant share of its production on the international market¹. This was not always the case, and China's ascendancy as a fertilizer producer and consumer has been a dramatic one.

Going back to the mid-1990s, domestic fertilizer production and agricultural demand were both on a modest scale; China was still heavily import reliant at this stage - and remains so for potash - even becoming one of the largest global importers of urea at one point.

In recent decades, China has actively developed its fertilizer industry, particularly the nitrogen and phosphate sectors, as part of a concerted drive to support domestic crop production. Agricultural intensification has driven fertilizer demand - average vields in China have more than guadrupled in the last 50 years, for example, This, together with a system of subsidies and price controls, has prompted a dramatic 50-fold increase in China's fertilizer use since the 1960s1.

The nitrogen industry: coal. not gas

The growth of China's nitrogen industry has been shaped by the distribution and abundance of fossil fuels - particularly the prevalence of coal resources versus the limited availability of natural gas. Consequently, three quarters of the country's urea production capacity consumes coal as a feedstock, with natural gas-based plants accounting for the remaining quarter. China originally invested in anthracitebased urea plants and these still account for 40 percent of production capacity. Subsequent investment has, however, increasingly switched to nitrogen plants able to accept lower-cost and lower-grade bituminous coal1

The importance of natural gas as a nitrogen feedstock is in decline. China's prioritisation of natural gas for other industrial sectors has tended to price out its use in nitrogen manufacture. Gas-based plants also tend

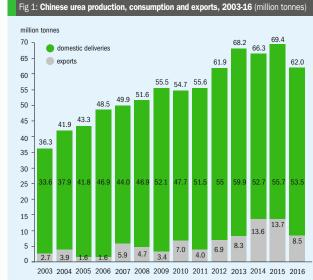
Fertilizer International 479 | July-August 2017

to have lower operating rates due to natural gas scarcity and availability issues1. Historically, China's nitrogen industry

has grown up next to coalfields to minimise feedstock transport costs. Because of the way coal resources are distributed, anthracite-based plants are generally located in central or central-eastern provinces, while lower grade bituminous coal plants are typically found in northern or north-western provinces: natural gasbased plants have usually been built near stranded gas deposits.

Nitrogen production

Chinese nitrogen producers are a diverse mix of listed companies, national energy businesses and provincially-owned firms. Many of these operators manufacture nitrogen to add downstream value to their coal extraction activities¹. The industry remains fragmented, with around 100 urea producers, both small and large, operating across the country. Although the trend is towards larger-scale manufacturing, around a quarter of the country's urea plants still have



China's share of world urea production • 31% 2003 • 9% 2003

in Hubei Anthracite-based ex works costs million tonnes per vear1. China produced 62.0 million tonnes of also moved upwards, rising from \$211/t to \$235/t in Shandong and from \$196/t

a production capacity of less than half a

urea in 2016, down 7.4 million tonnes on the record levels seen in 2015 (Figure 1). Around six million tonnes of the country's capacity is currently being idled for economic reasons, a situation that is unlikely to be sustainable over the longer-term². The indus-

try is reported to be producing at an average operating rate of under 65 percent currently. China's urea industry is coming under great pressure to rationalise and restructure in response to a range of challenges, including cost inflation, tighter air quality regulation and the need for plant closures to address overcapacity.

Feedstock price hike. production costs rise

2016 was a dynamic year for Chinese urea costs. A tightening of coal policy caused a spike in urea feedstock prices. Between January 2016 and March 2017, the ex works cost of bituminous coal-based production increased from \$152/t to \$208/t

China's share of world urea exports • 40% 2015 • 29% 2015

Source: Integer Research

in Shandong and from \$140/t to \$190/t

to \$204/t in Shanxi last year. As a con-

sequence. Chinese urea output fell to 50

percent of nameplate capacity in the final

Chinese urea exports which rose to a

record 13.7 million tonnes in 2015 fell

back to 8.5 million tonnes last year, a

decline of almost two-fifths (Figure 1).

China was effectively squeezed out of both

the Indian and Atlantic markets in 2016.

Exports to the Americas fell by one million

tonnes and those to India were down four

the first four months of this year. Janu-

ary-April 2017 exports were 1.63 million

tonnes, significantly down on the 3.67

million tonnes and 5.28 million tonnes

exported over the same period in 2016

and 2015, respectively², Full year Chinese

urea exports of 4-5 million tonnes are cur-

rently forecast for 2017, a further year-

on-year decline, with annual export levels

expected to stabilise at around 3.5-4 mil-

have now completely retreated from the

international market. At an international

urea price in the region of \$200/t, more

than 60% of the China urea industry was loss making in 2016, with utilisation rates

falling month-on-month last year from

Analysts CRU have estimated that China

ultimately needs to close around 15 mil-

lion tonnes of urea capacity by 2020 to

balance the market⁴. This is based on a

number of assumptions including exports

of 6.5 million t/a, incremental demand of

3.0 million t/a and an average operating

rate of 85 percent over this period. While

a 15 million tonne downsize in urea capac-

ity should be achievable, the pace of plant

closure remains key. Chinese urea produc-

ers have been able to resist closure and

protect themselves due to factors such as:

• The strength of their balance sheets

• Sales on long-term contacts or hedged

Their relative cost position

www.fertilizerinternational.com

sales

March onwards as a consequence².

Higher cost urea producers in China

Further export falls were reported for

million tonnes vear-on-vear3.

lion tonnes out to 2021.

Closure rates

three months of last year3.

Exports fall

CONTENTS

What's in issue 479

COVER FEATURE 1

Oil palm nutrient needs

COVER FEATURE 2

China's fertilizer industry

COVER FEATURE 3

Nitrogen projects head east

COVER FEATURE 4

Phosphorus recovery

FERTILIZER INTERNATIONAL JULY-AUGUST 2017

BCInsight

Southbank House, Black Prince Road London SE1 7SJ, England Tel: +44 (0)20 7793 2567 Fax: +44 (0)20 7793 2577 Web: www.bcinsight.com www.bcinsightsearch.com



capacity to move the market back into bal-

ance, suggests CRU, and prompt a return

sures in response to poor market condi-

tions. More than seven million tonnes of

Chinese urea capacity was due to close in

2016, for example. In the event, though,

only 4.4 million tonnes of closures were

realised. Forecasting how much Chinese

urea capacity will eventually close - and

when - is complicated because the mar-

ket mechanisms forcing closure may be

blunted by state intervention. The Chinese

government has a history of propping up

key sectors, including the nitrogen and

China has indeed scheduled some clo-

to more positive pricing4.

economic pressure2.

Tackling air quality

10

13

14

15

18

20

21

22

23

24

25

27

28

29

CONTENTS

What's in issue 479

COVER FEATURE 1

Oil palm nutrient needs

COVER FEATURE

China's fertilizer industry

COVER FEATURE 3

COVER FEATURE

Phosphorus recovery





Southbank House, Black Prince Road London SE1 7SJ, England Tel: +44 (0)20 7793 2567 Fax: +44 (0)20 7793 2577 Web: www.bcinsight.com www.bcinsightsearch.com

(ex-works) are estimated to range from \$250-350/t for DAP and \$240-325/t for MAP. China's average operating rate is also thought to be around 70% typically (Fertilizer International 477, p43).

176

15.6 15.4

3.8 49

3.9

China's share of world DAP exports:

40

• 7% 2003

• 34% 2014-15

2003 2004 2005 2006 2007 2008 2009 2010 2011 2012 2013 2014 2015

Chinese DAP producers occupying the third quartile of the cost curve have been operating at a loss, according to CRU. Some of the country's DAP production, concentrated in Hubei, Yunnan and Guizhou regions, is therefore being idled - but could return in response to rising prices5. The Chinese government reported that

70 percent of the domestic industry was unprofitable last year. Even big Chinese phosphate producers posted large losses. 2016 losses at YTH and Yihua, for example, are now expected to total \$465 million and \$160 million, respectively⁶. Most large phosphate producers still

operate on reasonable gross margins. although these have been squeezed in recent years. But many move into the red after financial, sales and administrative expenses are deducted7. Leading producers are now expected to speed-up the restructuring of the country's phosphates industry in a bid to restore profitability6.

Risk of closure

Looking ahead, CRU estimates that 3.5 million tonnes (P_2O_E) of Chinese phosphoric acid capacity is at a medium-to-high risk of permanent closure over the next five years. The loss of this capacity, if it were to occur, could spur a much-needed tightening of the global market. Chinese DAP and MAP utilisation rates are also expected to fall to 65 percent and 50 percent, respectively, over this period5.

Last May, China's National Phosphate and Compound Fertilizer Industry Annual Conference called for the permanent closure of "outdated" plants totalling 3.0 million tonnes P₂O₅ capacity by the end of the decade, equivalent to about 6.5 million

tonnes of DAP production capacity6. The Chinese government has also embarked on environmental audits of industrial sites, and plans to close down the most serious polluters. Nearly 300 government inspectors began the crackdown with audits in six northern provinces at the end of February. Forthcoming audits in southern and eastern China will encompass phosphate producers in Hubei, Sichuan, and Chongqing provinces, a move that is expected to fuel the industry's

www.fertilizerinternational.com

restructuring drive6.

 Product premiums and value of the local market Government protection of local industry Shutdown and restart costs

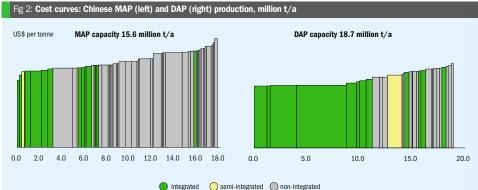
Previously, the Chinese state has also delayed urea plant closures and industry rationalisation with a policy of cheap coal, state ownership and subsidised capacity. However, CRU's view is that such delaying tactics only provide a temporary reprieve - being sustainable for just 18 months or so - and cannot prevent large-scale closures over the longer-term, By 2018, China Research² needs to close 12 million tonnes of urea

Effects on pricing

The combined effect of higher coal prices in a lower operating rate environment caused urea prices to rise temporarily during the last quarter of 2016 and the first guarter of this year. Prices have since declined back to cyclical lows as 2017 has progressed. Urea prices are still expected to recover to \$300/t by the end of this decade, though, as marginal costs increase in China and the market enters a demanddriven phase

The phosphates industry

coal industries, when these come under China's ministry of environmental protection (MEP) is targeting urea production as part of efforts to improve air quality. It has asked many urea plants located near popu-



Source: Integer Research

lation centres to keep their operating rates low, for example, Also, as much as 28-30 million tonnes of China's urea production capacity could be affected by an MEP consultation on seasonal production cuts for

energy intensive industries in North East China (Shandong, Shanxi, Hebei plus Beijing and Tianjing). Yihua Group has already been forced to close its Yichang plant in Hebei for environmental reasons³. Provincial and city administrators also look set to move against nitrogen plants on environmental grounds, suggests Integer

China is self-sufficient in phosphate rock with resources concentrated in south and southwest provinces. Variations in ore grade mean that a substantial proportion of domestically-produced phosphate rock concentrate is unsuitable for the manufacture of diammonium phosphate (DAP), a high analysis product. The Chinese industry has overcome this issue by producing lower-

analysis monoammonium phosphate (MAP) as well. The country's phosphate industry has grown to the point that it now produces almost half of global DAP and MAP output1. China currently has 18.7 million t/a of DAP capacity and 15.6 million t/a of MAP capacity (Figure 2). Very little of the coun-

try's MAP capacity is integrated whereas sector is fragmented. The country's three largest MAP producers have a combined share of market capacity of less than 25 percent, for instance, whereas the three largest DAP companies account for around 40% of total capacity.

The current state of the phosphates market makes it difficult for non-integrated producers to turn a profit. Cash margins for typical Chinese non-integrated DAP producers were below zero during 2016, prior to the recent price rally (Fertilizer International 477, p 43).

Oversupply and declining domestic demand

The question of how China's phosphates industry will react to oversupply and declining domestic demand was one of the main themes of CRU's 10th Phosphates International Conference in Tampa this March. Questions were also raised about the extent to which industry restructuring in China can help close the growing chasm between global phosphates capacity and demand (Fertilizer International 479, p53).

close to 15 million t/a of DAP capacity is either integrated or semi-integrated (Fertilizer International 477, p43). As well as being largely non-integrated. China's MAP

Chinese DAP production is dominated by a In predicting future production, export levels and pricing trends, Chinese phoshandful of producers: phates industry observers are monitoring Yuntianhua (YTH): 23% DAP market share developments on three fronts: Wengfu: 13% DAP market share • Domestic demand: how far will it fall? Kailin: 13% DAP market share Cost structures: can provincial govern-Yihua: 10% DAP market share

Fig 3: Chinese DAP production, consumption and exports, 2003-15 (milion tonnes),

ments continue with bailouts? • Diversification: can producers success-

China's share of world DAP production

China triggers a price rally

million tonnes

domestic deliveries

exports

44 3.5

• 14% 2003

Source: Integer Research

47% 2014-15

20

15

10

An unexpected phosphates price rally at the start of this year was at least partly triggered by Chinese market developments. The fall in the Chinese DAP price to below \$300/t at the end of 2016 - for the first time in four years - appears to have acted as the initial trigger⁵. Some 8-10 producers in China reacted to this news by announcing production curtailments. The Chinese industry agreed to reduce operating rates to 65-70 percent during 2017. Consequently, DAP prices (f.o.b. Tampa), which had languished at close to \$310/t in December 2016, rose steadily during January-March, as impressive global demand and shiploading issues tightened availability. Rumours of a DAP subsidy increase in India also helped fuel

Producer discipline

China produces almost half of global DAP. Production is far in excess of domestic requirements and eight million tonnes (45%) of the 17.6 million tonnes of DAP produced in 2015 was exported (Figure 3).

 China BlueChem: 5% DAP market share • XiangFeng: 3% DAP market share • Xingfa: 2% DAP market share Huangmailing: 2% DAP market share

Sinochem: 2% DAP market share

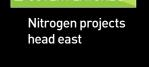
Six of the largest producers, together with two main distributors, form the '6+2' group. This group, which holds over 70% of total Chinese DAP capacity, is taking action to boost industry profitability and accelerate restructuring6. Initiatives include:

- Setting a minimum export price
- Establishing operating rate guidelines
- Raising rock prices A sulphur-sourcing joint venture among
- some members

In January, large DAP producers, including YTH. Wengfu and Kailin, agreed to reduce production by five million tonnes in 2017. The recent price rebound, however, seems to have undermined this agreement (see below).

Loss making operators

CRU reported a \$170 fall in the China DAP f.o.b. price last year, from around \$460-470/t level in August 2015 to a floor price of around \$290-300/t by last November. Prices are at the floor for many Chinese producers currently, according to Integer Research. The country's production costs



BCInsight

www.fertilizerinternational.con

Fertilizer International 479 | July-August 2017

fully enter other markets?

the rise5.

10

14

15

18

19

20

22

23

24

25

27

28

In a further sign of its determination to crackdown on polluters, the Chinese government is set to impose new taxes on air and water discharges from next January. These taxes could potentially add \$10-30/t to DAP and MAP production costs6. The Chinese fertilizer industry has pre-

viously benefited from a raft of subsidies guaranteeing favourable prices on raw materials and transportation. However, nearly all of these subsidies were removed in 2015-2016, either with immediate effect or phased out, including

- Special rail freight rate: cancelled since February 2015 • VAT exemption: 13 percent rate re-
- introduced September 2015
- Low electricity price: ended April 2016 • Special natural gas rate: cancelled
- November 2016

Lower operating rates, not closures

Despite the removal of subsidies and the ratcheting-up of cost and environmental pressures, analysts CRU are not currently forecasting a wave of plant closures, describing the current state of the Chinese phosphates industry as "a story of lower operating rates" rather than closures.

It is true that some phosphate plants have closed down in recent years. YTH Jiangchuan Tianhu in Yunnan closed in 2009 for example, and all plant and equipment has now gone. Qihua Mining in Inner Mongolia and Lvling Group in Jiangsu both went bankrupt in 2014 and 2015, respectively. Ningxia Luxi Chemical in Ningxia switched production away from fertilizers between 2010 and 2014 and is unlikely to change back again. However, other closures have been less

permanent and more difficult to predict. Luzhai Fertilizer in Guangxi recently closed for six months, for example, but may be reconfigured for NPK production and reopen with the help of the provincial government. Zhanhua Group in Guangdong also closed for three months at the end of 2016, burdened by old, inefficient plants and tight capital, but has since resumed production.

Oversupply

The Chinese phosphate market is undoubtedly facing a double challenge of longterm oversupply and declining domestic demand⁷. China's production capacity for finished phosphate fertilizers amounts to around 21-22 million tonnes P205 currently. The country's total capacity increases to

around 24 million tonnes P₂O₅, once 2.5 million tonnes of additional feed phosphate and purified wet acid (PWA) capacity is factored in. This leaves China with roughly 10 million tonnes P_2O_5 of excess capacity above its domestic consumption needs7.

Exports

Chinese phosphate fertilizer production and exports are expected to decline as a result of unprofitable economics and more stringent environmental regulation. Exports

The Chinese

and declining

dropped to 9.5 million tonnes in 2016, a decrease of 2.1 million from the record level of 20156. Although forecasts vary widely, exports look set to decline to around six million tonnes this year. Further declines in Chinese phosphates industry output and exports are expected in 2017, partly because the industry and government are united in their wish to speedup restructuring6. Recent

trade figures suggest, however, that production and exports are currently rising year-on-year (see below).

Diversification one answer

Redirecting current excess capacity away from DAP, MAP and triple superphosphate (TSP) production will require a strategy of diversification. Indeed, China's producers are already looking to diversify, prompted by the downward pressure on DAP and MAP margins. A shift to NPK production is currently the primary choice for diversification. Other options for producers include a move into feed phosphates, purified wet acid (PWA) or value-added fertilizer mar-

way of diversifying. Shifting to products with reasonable margins, and ensuring production methods are not environmentally damaging, will be the key to putting China's phosphates industry on a more sustainable footing. according to CRU7.

kets. Overseas investment offers another

Price signals too strong to resist

Large Chinese DAP producers, because of their dominant market share, are perfectly capable of managing supply, as Integer Research recently pointed out. But as 2017 has progressed it has become equally clear

that agreements to curtail production are of little value when market signals encourage the exact opposite. Chinese DAP prices, tracking international prices, increased by \$50/t to \$355/t during the first guarter 2017. In response, Chinese phosphate output and exports have risen, rather than fallen, as the big producers promised at the start of the year Overall Chinese phosphate production

reached six million tonnes (P₂O₅) during January-April, a three percent increase on the same period last year. DAP and MAP exports over the same

period reached one million tonnes and 0.7 million tonnes, respectively, phosphate market is up 17 percent and 54 percent on 2016 levels. undoubtedly facing a Such statistics suggest that real cuts to Chinese double challenge of phosphates output are long-term oversupply going to require greater producer discipline, and will need to be accompadomestic demand. nied by the medicine of depressed prices if they are to be sustained

> More positively, Chinese phosphate producers have taken action to diversify their product portfolios and shift away from DAP/ MAP into either NPK or PWA production - in the face of tighter margins, declining domestic demand and oversupply. It will take time for this approach to work. And, for the moment, the jury remains out on how successful and profitable this strategy will be.

References

- 1. Integer, 2016. China Fertilizer Industry Outlook. Integer Research/GPCA, 2016.
- 2. Cross, L., et al., 2017. The outlook for nitrogen. Integer Research Seminar. IFA Annual Conference 2017, 22-24 May 2017, Marrakech. Morocco
- 3. Wallace, A., 2017. CRU Urea Outlook. CRU/ Argus FMB Fertilizer Latino Americano 2017. 25-27 January 2017, Buenos Aires.
- 4. Wallace, A. et al., 2016, CRU Briefing, IFA Annual Conference 2016, 30 May - 1 June 2016 Moscow
- 5. Lawson, C., 2017, CRU Phosphates Market Outlook, Closing the Chasm, CRU 10th Phosphates International Conference & Exhibition, Tampa, Florida, 13-15 March 2017. 6. Rahm, M. et al., 2017. Phosphate Outlook
- 2017. Market Mosaic. March 2017. The Mosaic Company 7. Zhao, I., 2017. Chinese Phosphate Industry: Diversification for Sustainability. CRU 10th Phosphates International Conference & Exhibition, Tampa, Florida, 13-15 March 2017.

East and Southern Africa CRU Fertilizer Agribusiness (ESAFA)

9-11 October 2017 • Maputo, Mozambique

A CRU conference in collaboration with afao

Boosting Global Fertilizer Trade and Agribusiness in Africa Through Partnership, Investment and Innovation

SAVE THE DATE COME TO MOZAMBIQUE

ESAFA, The East and Southern Africa Fertilizer Agribusiness Conference is the latest special collaboration between CRU Events and The African Fertilizer and Agribusiness Partnership (AFAP). Through this unique partnership, we are offering unrivalled networking opportunities with senior decision makers from the biggest fertilizer buyers and manufacturers in some of the world's fastest growing fertilizer markets.

After the success of last year's event in Dar es Salaam, we are delighted to be bringing the conference to Maputo. Mozambique boasts established ports and inland agribusiness corridors that connect a number of farming regions in neighbouring countries. When combined with rich resources of hydrocarbons and phosphates, Mozambique holds a fascinating potential to be key player in fertilizer production and agribusiness trade.

We will be bringing over 400 international delegates from across the global fertilizer and agribusiness supply chain. A packed three days conference sessions will be centred on how partnership, investment and innovation can boost fertilizer trade and allow agribusiness to flourish in this region. It promises the opportunity to gain firsthand understanding of the challenges and opportunities and unrivalled access to high-level, hard to reach decision makers.

For more details go to: www.africafertilizerconference.com

Vialog

يركية التهدين الهربيلية السهردية (Saudi Arabian Mining Company

Lead Sponsor:

ΜΔ'ΔΠΕΝ

Official Publications:



Tertilizer

SENIOR FERTILIZE EXECUTIVES AND AGRIBUSINESS


STAKEHOLDERS

Sponsorship packages available



your company and increase To discuss the best option for your business please contact:

T:+44 (0)20 7903 2131 E: paul.terry@crugroup.com



FERTILIZER INTERNATIONAL

JULY-AUGUST 2017

Southbank House, Black Prince Road London SE1 7SJ, England Tel: +44 (0)20 7793 2567 Fax: +44 (0)20 7793 2577 Web: www.bcinsight.com www.bcinsightsearch.com

www.fertilizerinternational.com

Fertilizer International 479 | July-August 2017







China's fertilizer industry

COVER FEATURE 3

Nitrogen projects head east

COVER FEATURE 4

Phosphorus recovery



packages to help vou showcase









CONTENTS

What's in issue 479

COVER FEATURE 1

10

13

17

18

19

20

21

22

23

24

25

27

28

29

www.fertilizerinternational.com



CONTENTS

What's in issue 479

COVER FEATURE 1

Oil palm nutrient needs

COVER FEATURE

China's fertilizer industry

COVER FEATURE 3

Nitrogen projects head east

COVER FEATURE

Phosphorus recovery



BCInsight

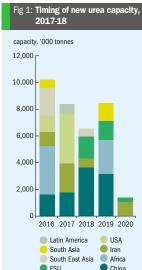
Southbank House, Black Prince Road London SE1 7SJ, England Tel: +44 (0)20 7793 2567 Fax: +44 (0)20 7793 2577 Web: www.bcinsight.com www.bcinsightsearch.com

Nitrogen projects head east

We take a look at new nitrogen capacity being planned in Russia and the countries of Central Asia. The Former Soviet Union remains a regional bright spot for new nitrogen plant construction, with three million tonnes of extra ammonia capacity expected to come on-stream in Russia alone by the end of the decade.

Union (FSU) and Africa will both make sub-

hile there has been a slowdown in nitrogen capacity building in the Middle East, and India has found it hard to get new plants started there are still some bright spots for new construction. North America has grabbed many of the headlines (Fertilizer International 471, p20), with a plethora of new projects on the back of cheap shale gas availability, alongside ready-made domestic demand, but Central Asia and Russia are also seeing major new investments. While the US has led the way in new urea capacity over the last two years, the Former Soviet





stantial capacity additions between now and the end of the decade (Figure 1). In recent times, the rouble's depreciation has continued to make nitrogen capacity expansion in Russia a competitive proposition, even against a backdrop of global overcapacity and depressed product prices (Fertilizer International 476, p25), Encouraged by favourable investment conditions, both the International Fertilizer Association (IFA) and Integer Research expect Russia's ammonia capacity to increase by three million t/a by 2020. Projects coming on-stream include EuroChem's new nitrogen plant at Kingisepp and PhosAgro's new ammonia

plant at Cherepovets (Table 1, Figure 2).

Substantial seaborne supply

These Russian plants are part of a select group of 11 stand-alone ammonia plants globally - out of a total of 43 scheduled for commissioning between 2016 and 2020 - not associated with urea production. IFA expects the new Kingisepp and Cherepovets ammonia plants to contribute substantially to extra seaborne supply, as will similar ammonia projects in Indonesia and Saudi Arabia.

FSU countries ship ammonia internationally from Ventspils and Sillamaë in the Baltic and Yuzhny on the Black Sea. Total seaborne ammonia exports from Baltic ports and the Black Sea amounted to almost 3.7 million tonnes in 2015. Over the medium-term, surplus production is expected to boost Black Sea and

Baltic ammonia exports to markets west of Suez. More seaborne tonnage should emerge from Kingisepp, once Eurochem's new 0.96 million t/a ammonia unit at the

tion, surplus ammonia production from Nakhodka's project in Russia's Far East could eventually serve exports markets east of Suez (Fertilizer International 476, p22). Two other nitrogen projects in the region SOCAR's Sumgait project in Azerbaijan and Turkmenkhimiya's Garabogaz project in Turkmenistan are not expected to generate surplus ammonia, suggests IFA.

site is commissioned in 2018. Kingisepp

has the potential to provide surplus ammo-

nia for merchant trade, despite production

being earmarked for downstream use

Acron's recently commissioned Novgorod

plant and the start-up of PhosAgro Chere

povets plant later this year should also

increase Russian export supply. In addi-

Massive increase in exportoriented urea capacity

Around three-fifths of new urea production capacity due to come on-stream globally by 2020 will be aimed at the export market. The additional urea capacity being developed in a number of countries is far in excess of local demand, providing significant surplus capacity for export. This a "key feature of virtually all projects" in Russia and Central Asia, according to IFA.

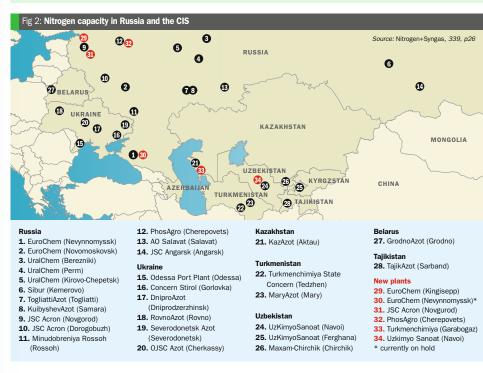
Eastern Europe and Central Asia account for 7% and 15% of world urea production and exports, respectively. With relatively low domestic use, close to 70% of regional urea production is exported, either as solid urea or as urea ammonium nitrate (UAN) solution. The construction of new urea plants in Azerbaijan, Russia and Turkmenistan is expected to add 3.3 million tonnes of extra capacity by 2020.

Russia's urea capacity is likely to expand by 17 percent between 2015 and

Company	Location	Product	Capacity (t/d)	Contractor	Licensor	Status	Start-up
Azerbaijan							
SOCAR	Sumgait	Ammonia	1,200	Samsung	Haldor Topsoe	UC	2018
SOCAR	Sumgait	Urea	2,000	Samsung	Stamicarbon	UC	2018
Russia							
TogliattiAzot	Togliatti	Urea	2,200	Casale	Casale	DE	2019
EuroChem	Kingisepp	Ammonia	2,700	Tecnimont	KBR	UC	2018
EuroChem	Nevinnomyssk	Ammonia	2,700	Tecnimont	KBR	BE	On hold
Baltic Urea Plant	St Petersburg	Urea	+770	Saipem	Saipem, UFT	DE	On hold
PhosAgro	Cherepovets	Ammonia	2,200	MHI/Sojitz	Haldor Topsoe	BE	2017
PhosAgro	Cherepovets	Urea	1,500	Chemoprojekt	Stamicarbon	UC	2018
Turkmenistan							
Turkmenkhimiya	Garabogaz	Ammonia	2,000	MHI	Haldor Topsoe	CA	2018
Turkmenkhimiya	Garabogaz	Urea	3,500	MHI	Saipem/UFT	UC	2017
Uzbekistan							
NavoijAzot	Navoij	Ammonia	2,000	MHI	Haldor Topsoe	UC	2018
NavoijAzot	Navoij	Urea	1,750	МНІ	Saipem/UFT	UC	2018
NavoiiAzot	Navoii	Nitric acid	1.500	n/a	Casale	UC	2018

Key: BE: Basic engineering CA: Contract awarded DE: Design engineering UC: Under construction

Source: Nitrogen project listing 2017 (Nitrogen+Syngas 345, p36)



www.fertilizerinternational.con

Fertilizer International 479 | July-August 2017

Fertilizer International 479 | July-August 2017

Natural gas

FSU NITROGEN PROJECTS

memorandum of intent for this successor

decades and uses Haldor Topsoe tech-

nology. The new plant increases Acron's

ammonia capacity by 65%, allowing the firm

to expand fertilizer production. The new unit

will also generate ammonia export sales for

Acron. Ammonia output from the new unit

will be exported using capacity at the AS

Baltic Chemical Terminal (BCT) at the Port

of Sillamäe in Estonia.

www.fertilizerinternational.com

CONTENTS

What's in issue 479

COVER FEATURE 1

Oil palm nutrient needs

COVER FEATURE 2

China's fertilizer industry

COVER FEATURE 3

Nitrogen projects head east

COVER FEATURE 4

Phosphorus recovery



BCInsight

Southbank House, Black Prince Road London SE1 7SJ, England Tel: +44 (0)20 7793 2567 Fax: +44 (0)20 7793 2577 Web: www.bcinsight.com www.bcinsightsearch.com

il and natural gas are the mainstays of the economies Turkmenistan

of several FSU countries. Gas production in the region is dominated by Russia, but Uzbekistan, Turkmenistan and Kazakhstan are also major producers; Ukraine and Azerbaijan also have significant gas production. Ample natural gas availability, being a key feedstock for nitrogen production, has helped the FSU region become one of the major global centres for ammonia and urea production.

Russia

13

14

16

17

18

20

21

22

23

24

25

28

29

BP's annual review of natural gas shows that Russia's proven natural gas reserves stood at 32.3 trillion m³ by the start of 2016. This represents 17.3% of the world's natural gas reserves. However, this is a significant downward revision from previous figures, and places Russia in unaccustomed second place in terms of reserves, behind Iran. Production was 573 billion cubic metres (bcm) in 2015, a 1.5% fall on the previous year. This figure is almost exactly the same as it was 10 years ago. In general Russian gas production has stagnated, in a period when global gas production has risen overall by 30%, and in Qatar, for example, has more than quadrupled.

Russia remains dependent on natural gas for the majority of its energy. Gazprom still controls much of Russia's natural gas production, owning and operating the country's entire natural gas network, and holding a monopoly on gas exports. The company also generates over one-fifth of Russian tax revenues.

Gazprom embarked upon a much-vaunted 'pivot to Asia' in order to supply gas to the hungry Chinese market. However, the 'Power of Siberia' pipeline to northeastern China is unlikely be completed before 2020. Deteriorating global gas market conditions have also left Novatek's Yamal project as the only Russian LNG project likely to produce gas before the end of the decade

Kazakhstan

Kazakhstan's gas reserves (0.9 trillion m³) are the third largest in the region, but most of it is associated gas in the large Tengiz and Karachaganak oil fields. Actual volumes of gas produced have tripled in a decade, but two thirds of the gas is immediately re-injected into wells to keep the oil flowing. The lack of gas processing capacity at the Karachaganak gas processing plant is the main reason for this, and considerable volumes of gas actually cross the border to the Russian Orenburg gas plant. Kazakhstan's gas, often being highly sour, also requires considerable processing to turn it into usable sales gas. The country's major oil fields are due to be joined by another.

the super-giant field at Kashagan. The field holds an estimated 38 billion barrels of crude and a trillion cubic meters of natural gas, making it the largest oil deposit outside the Middle East and the fifth largest in the world. The Kashagan project has been under development for many years and overrun its budget several times over. Oil production at Kashagan resumed in October 2016, the field having briefly produced in 2013.

Turkmenistan has seen its estimated gas reserves leap in recent years, from 2.3 tcm in 2004 to 17.5 tcm in 2015. The

country now holds the second largest reserves in the region, after Russia, and the fourth largest reserves globally. Turkmenistan has struggled to monetise this huge endowment in natural gas, however, due to the absence of a domestic market and its dependence on Russian-owned pipelines for export. Despite this, the country has attracted considerable cash investments from countries such as India and China, both of whom are desperate for additional supplies of natural gas. The country's huge Galkynysh facility, which began production in 2013, is ramping up gas production and processing, and is aiming to produce 20 bcm per year by 2020.

To improve export supply. China has financed the Central Asia-China pipeline, which connects Turkmenistan and China via Uzbekistan and Kazakhstan. This pipeline consists of three lines A, B and C which between them have a total natural gas capacity of 55 bcm per year. Line C went on stream in May 2014 and has an annual capacity of 25 bcm. Turkmenistan plans to increase this to 80 bcm per year by 2020 by constructing Line D.

Plans also exist for a 33 bcm TAPI (Turkmenistan-Afghanistan-Pakistan-India pipeline) pipeline to run from Galkynysh. Although the route has been surveyed and gas offtake and supply agreements signed, the complex politics and security situation of the region make many sceptical about whether this will ever get built.

Uzbekistan

Uzbekistan is the third largest regional producer (57.7 bcm) after Russia and Turkmenistan (72.4 bcm). Its gas reserves are considerable (1.1 trillion m³) and of a similar size to Kazakhstan's. Considerable volumes are exported via the Central Asia-China pipeline - although sizable volumes of gas are still flared in the country, and scope remains for extra production. As in Russia, Uzbekistan's ageing gas infrastructure has seen its gas production stagnate over the past decade.

Ukraine

Ukraine reserves are of a similar magnitude (0.6 trillion m³), but its gas production, at 18.6 bcm per year, fails to meet the country's overall gas demand of 38.4 bcm. Because of this, Ukraine has traditionally relied on Russian gas, and has also acted as a gas conduit to Europe. This has given Russia considerable leverage over Ukraine in the past. Ukraine also reacted to Russia's occupation of the Crimea by cutting off energy supplies to the peninsula. Unsurprisingly, energy dealings between the two countries have been extremely fractious in recent years, making life extremely difficult for ammonia producers within Ukraine as a consequence. Ukraine halted gas purchases from Gazprom in July 2015, for example, after Ukraine and Russia failed to reach a deal on gas deliveries for the remainder of that year.

2020, reaching 10.3 million tonnes by the decade's end. Capacity could rise further. to 12.3 million tonnes, if NGhG's Nakhodka nitrogen projects are completed by 2020.

New production

Russia remains the dominant nitrogen producer in the region. Industry consolidation has placed more than half of production in the hands of just three companies: EuroChem, Uralchem and TogliattiAzot, Together with JSC Acron, Sibur, PhosAgro and Minudobreniva Rossoh, seven companies collectively produce more than 90 percent of Russia's ammonia currently.

The commissioning in 2015 of the \$1.6 billion Ammonii complex at Mendeleyevsk in the Republic of Tatarstan marked the start a new wave of nitrogen project investment in Russia. The integrated ammonia, methanol and granular urea plant reached full capacity in September 2015. Symbolically, Ammonii was the first large-scale fertilizer complex to be built in the region since the collapse of Soviet Union nearly 35 years ago.

The plant has a design capacity of 717,550 t/a for ammonia, 238,000 t/a



Ammonii is a joint venture between Regiongazfinans (68%) and the Tatarstan government (32%). It was built in collabo-

for methanol and 717.000 t/a for granular

ammonia and methanol co-production and Saipem's Snamprogetti process for the urea melt plant. Uhde Fertilizer Technology (UFT)

urea. Excess ammonia is used to supply project with Japanese partners MHI and the existing ammonium nitrate plant at the Sojitz Corporation in February last year. site which dates from 1988. JSC Acron also expanded its nitrogen production capacity last year by commissioning a new ammonia plant at its Veliky Novgorod site, The \$420 million, 700.000 t/a capacity ammonia-4 unit is Acron's largest nitrogen project investment in several

ration with Russian Design Institute NIIK, engineering and procurement (EP) contractor Mitsubishi Heavy Industries (MHI) and Chinese construction company CNCEC (Nitrogen+Syngas 338, p46). Natural gas feedstock for the complex is supplied by Gazprom subsidiary ZAO Tatgazinyest.

Technology licensors for the complex include Haldor Topsoe's IMAP process for

The low gas consumption of the two is used in Ammonii's urea granulation plant. existing ammonia units at Novgorod Ammonii has its own rail freight fleet. $(1.070 \text{ m}^3/\text{t NH}_2)$ means they are the including 200 cars for methanol and 150 most cost effective in Russia, according to cars for ammonia, and began taking steps Acron. Ammonia-4 is even more gas effito build a similar rail fleet of dry bulk hopcient (gas consumption of 927 m³/t NH₂) per cars for its urea deliveries last year. - and should therefore reduce production Ammonii has plans to develop Ammocosts at Novgorod even further. nii-2, an identical capacity integrated ammo-In Russia, EuroChem has the most nia, methanol and urea plant. It signed a ambitious expansion programme in the region. The company plans to eventually build three new nitrogen plants over the next ten years, two in Russia and one near Zhanatas in Kazakhstan.

Construction work on a 2,700 t/d capacity ammonia plant at Kingisepp near St Petersburg on the Gulf of Finland is already underway. KBR is providing the technology and Maire Tecnimont is acting as the general designer and EPC contractor. Scheduled for completion in late 2018. Kingisepp will be the most advanced ammonia plant of its kind in Europe. A separate plan to integrate urea production at Kingisepp remains under consideration

10

13

20

23

28

29

Although Maire Tecnimont has completed front-end engineering design for the proposed new Nevinnomyssk plant in Russia, EuroChem has yet to greenlight other ammonia-urea projects in the region. A final decision on whether to proceed with these is not expected until after the Kingisepp ammonia plant has been completed, and once the company's greenfield VolgaKaliy and Usolskiy potash projects enter operation

PhosAgro began construction of a new, more energy efficient 760,000 t/a capacity ammonia plant at its Cherepovets site in 2013. Mitsubishi Heavy Industries is building the plant using Haldor Topsoe technology. Cherepovets currently has a production capacity of:

- 4.0 million t/a for MAP/DAP/NPK/NPS
- 1.19 million t/a for ammonia
- 980.000 t/a for urea
- 450,000 t/a for ammonium nitrate
- 140,000 t/a for ammonium polyphosphate

PhosAgro's overall production of nitrogen fertilizers increased by 4.3 percent last year to 1.5 million tonnes, although its nitrogen fertilizer sales were stable at 1.4 million tonnes. Output at the Cherepovets site increased by eight percent year-onyear in 2016, according to the company.

Much of PhosAgro's capital expenditure in 2016 (RUB 45.3 billion) was focused on the construction of the new ammonia plant and the associated 500,000 t/a urea granulation plant at its Cherepovets site. The construction costs of the ammonia plant and urea plant had reached RUB 34.222 million and RUB 11.925 million, respectively, by the end of 2016. Construction of the ammonia plant remains on track and it is due to be commissioned later this year. PhosAgro is aiming to become fully self-sufficient in ammonia and significantly reduce its costs once the new ammonia

www.fertilizerinternational.com

Table 2: Ammonia, production, consumption, imports and exports in the Russia and selected FSU countries, 2015 ('000 t)

Country	Production	Apparent consumption	Exports	Imports
Belarus	1,103	1,097	6	0
Kazakhstan	170	182	0	12
Russia	15,153	11,521	3,632	0
Turkmenistan	578	578	0	0
Ukraine	2,673	2,203	652	182
Uzbekistan	1,360	1,354	7	0
FSU total	22,335	18,329	4,309	303
Source: IFA				

and urea granulation units at Cherepovets have been launched. Ammonia purchasing accounted for seven percent of the costs of goods sold at the company in 2016. PhosAgro's natural gas consumption per tonne of product should also be reduced by 8% once the new ammonia plant is up and running. Uralchem is expanding production via revamps. A revamp was recently completed at the Kirovo-Chepetsk ammonia plant. taking capacity to 1,750 t/d. Stamicarbon is also working on raising urea production at Uralchem's Perm site by 40% (250,000 t/a) by 2019 using Urea2000plus technology. TogliattiAzot is also revamping all its ammonia plants.

Turkmenistan has two nitrogen manufacturing sites run by state-owned Turkmenhimiya. The country's largest operational production site is the MaryAzot complex at Mary, which has 400,000 t/a of ammonia capacity and 635,000 t/a of urea capacity. The Tedzhen complex, completed in 2004. provides an additional 200,000 t/a of ammonia and 350,000 t/a of urea capacity. Turkmenkhimiva is building a new nitrogen complex at Garabogaz, with 2,000 t/d of ammonia and 3,500 t/d of urea capacity. HaldorTopsoe and Saipem are the technology suppliers here, with UFT providing the urea granulation plant. Completion is set for mid-2018

Finally in Uzbekistan, Navoiyazat, the chemical production arm of state-owned Uzkimyosanoat, has awarded the EPC contract for its new gas-based ammonia-urea fertilizer plant at Navoiv to Mitsubishi Heavy Industries (MHI) and Mitsubishi Corporation. The plant will produce 2,000 t/d of ammothe decade's end. nia and 1,750 t/d of granulated urea, with a surplus of around 1,000 t/d of ammonia.

No new projects are expected in Ukraine over the medium-term. The country's nitrogen industry is mostly in the hands of Group **DF** via its Ostchem holding company. The

group owns four of the country's six production sites - Rivne, Cherkassy, Severodonetsk and Stirol/Gorlovka - and also markets product on behalf of the stateowned Odessa Port Plant (OPZ) at Yuzhnvv. The country's third producer, DneproAzot, is leased to gas supplier Ukrnafta, both firms being part of the Privat Group. Although most Ukrainian plants have avoided the direct consequences of the Russian-Ukraine conflict, the two largest, Severodonetsk and Stirol, are located near to the combat zone in the east of the country.

Impact of new capacity

The FSU region's production, consumption and trade in ammonia are shown by country in Table 2. Russia controls more than twothirds of regional ammonia production. Its nearest rival Ukraine has seen its normal production levels cut back by about 60 percent since 2013, due to conflict, gas shortages and cost increases. The construction of new plants, together with upgrades and revamps, will add around three million t/a to Russian ammonia capacity by 2020, about half of this being dedicated to downstream urea capacity, the rest being destined for the merchant market Another 1.5 million t/a is under development in Turkmenistan and Uzbekistan, 80 percent of it with downstream urea capacity. Collectively, this 4-5 million tonne regional ammonia capacity addition is the largest outside of China, and promises to more than make up for losses from Ukrainian production. The FSU should therefore remain a nitrogen project investment hotspot until

Acknowledgement

This article is partly based on the feature 'New nitrogen in the east' in the January/ February 2016 issue of Nitrogen+Syngas magazine (Nitrogen+Svngas 339, p26).

Fertilizer International 479 | July-August 2017

SCHADE portal reclaimer at PhosAgro's Cherepovets site in Russia. **Fertilizer handling** orders and contracts

The transportation and distribution of fertilizers and associated raw materials by road, rail and sea relies on safe and efficient bulk handling and storage. We provide a round-up of major recent equipment contracts.

Custom portal reclaimer for Agrium

MECO has over 80 years of experience in the bulk handling business. Notably, the company designed and manufactured the world's first portal reclaimer for Morocco's phosphate mines in 1965. The French-based firm also went on to start-up the first portal reclaimer in the United States in 1969.

AMECO currently supplies stackers, reclaimers, blending systems and shiploaders for fertilizer, pulp, biomass and coal power plants and port terminals. It recently commissioned a 480 t/h custom portal reclaimer with a rail span of 54 metres for urea handling at Agrium's Borger, Texas, plant. The innovative storage system designed and installed by AMECO drags urea from a pile to 20 degrees below ground. The extra storage capacity provided by the new state-of-the art reclaimer is 50 percent greater than

Fertilizer International 479 | July-August 2017

other standard equipment available on the market, according to AMECO.

- AMECO's other recent major fertilizer references, all for urea handling, include: • Tovo, Palembang, Indonesia: 138 t/h conical rotary scraper
- Petrobras, Tres Lagoas, Brazil: 636 t/h portal reclaimer
- Matix, Panagarh, West Bengal, India: 160 t/h conical rotary scraper
- Engro, Daharki, Pakistan: 120 t/h elevator travelling scraper and 160t/h conical rotary scraper
- Sorfert, Arzew, Algeria: 500 t/h portal reclaimer

FLSmidth wins port construction order

Global engineering giant FLSmidth secured a major engineering, procurement and supervision (EPS) contract with Russian marine export terminal owner

www.fertilizerinternational.com

CONTENTS

FERTILIZER HANDLING

What's in issue 479

COVER FEATURE 1

Oil palm nutrient needs

COVER FEATURE 2

China's fertilizer industry

COVER FEATURE 3

Nitrogen projects head east

COVER FEATURE 4

Phosphorus recovery



BCInsight

Southbank House, Black Prince Road London SE1 7SJ, England Tel: +44 (0)20 7793 2567 Fax: +44 (0)20 7793 2577 Web: www.bcinsight.com www.bcinsightsearch.com



ness units and is particularly valuable in times with low capital investments in the mining and minerals industry." The contract with Oteko follows a €30 million order from Moroccan phosphate

ated conveyor systems.

Oteko-Portservice last year. The €160

million contract is for fitting-out a new

cargo terminal under construction at

Taman on Russia's Black Sea coast. The

new terminal will handle Russian fertilizer

coal, iron ore and sulphur exports once

complete. Under the contract, FLSmidth

will supply and install railcar unloading,

screening and crushing equipment, stock-

vard machines, shiploaders and associ-

"FLSmidth and Oteko have worked

iointly on this project for a long time and

have now found a technically and com-

mercially viable solution that allows this

project to go ahead despite the headwind

from the commodity market," said Man-

fred Schaffer, executive vice president of

FLSmidth's minerals division, speaking

last May. "This order includes supplies

and services from various FLSmidth busi-

producer **OCP Group** in 2015. This covers the supply of materials handling equipment at a port and mine site. It also covers the supervision of equipment erection and commissioning. The equipment to be supplied includes:



- Three 2.000 t/h capacity bucket wheel reclaimers
- Two 2,000 t/h capacity stackers
- Two 1,000 t/h capacity stackers
- Associated yard conveyors

"OCP Group is experiencing an increase in fertilizer demand and thereby a need for capacity expansion. The Group is a wellknown customer to FLSmidth and we are very happy that they have chosen to place this order with us." commented Manfred Schaffer

Reclaimers for PhosAgro Cherepovets, Russia

10

12

13

14

15

18

19

20

21

22

23

25

28

29

SCHADE Lagertechnik GmbH, part of the global conveying and storage technology company AUMUND Group, recently suppled PhosAgro with three portal reclaimers for its Cherepovets fertilizer complex in Russia. It follows a previous 2014 order with PhosAgro for a 200 t/h capacity reclaimer with a 54 metre rail span for the company's urea plant. This was delivered in August last year. SCHADE says it won its latest order thanks to a similar equipment reference at OAO Ammoni in Mendeleevsk, Russia, commissioned in the summer of 2015, and another in Dakota in the United States. Two full-portal reclaimers, each with

a capacity of 100 t/h, a rail span of 44 metres and weighing 144 tonnes, were delivered to the Cherepovets complex in January. These were installed at an extension plant for potash, ammonium sulphate and NPK production. The new equipment will allow what SCHADE describes as "very aggressive material" to be reclaimed via two conveyor belts. As well as equipment, SCHADE is also supplying engineering knowhow for this plant.

To complete the contract, a third largescale full-portal reclaimer was also delivered to PhosAgro in January. This 400 t/h capacity machine with a rail span of 44 metres will be used in the three-train (10,000 t/a each) NPK production plant at Cherepovets.

Sackett and Waconia merge

A.J. Sackett & Sons Company and Waconia Manufacturing, Inc. merged at the start of 2017 to become Sackett-Waconia. The merged company has over 180 years of experience, combines four US manufacturing locations and brings together joint ventures in Brazil and Africa.

Sackett-Waconia specialises in complete system design for bulk blending, bulk terminals, granulation, compaction/granulation and fertilizer coating. More than 1,000 Sackett-Waconia blending plants are currently in operation, and the company has sold its technology and equip-

ment to 65 countries globally. Sackett-Waconia has completed a wide spectrum of fertilizer industry projects in recent years. In the US and Canada, this includes

• Numerous bulk blending plants, notably for Helena Chemical, Wilbur-Ellis Companies, United Farmers Co-op, Star of the West Milling, CHS, Simplot and Koch PotashCorp's new Hammond, Indiana, regional distribution centre, one of several large North American terminal projects A granulation system for Anuvia Plant Nutrients

PotashCorp's massive new \$90 million Hammond, Indiana, distribution centre, which opened in September 2016, can store over 100,000 tons of potash and accommodate more than 1,000 rail cars. The state-of-the-art centre unloads and loads potash at 1,200 t/h and 800 t/h, respectively, around two- to three-times faster than existing potash warehouses. Sackett-Waconia's granulation plant for Anuvia in Zellwood, Florida. was commissioned in March last year. This cre-

ates enhanced efficiency fertilizers (EEFs) from organic materials using patented slow-release technology. Products include SvmTRX for the agricultural market and GreenTRX for turf and speciality markets. "Our work with Anuvia and the creation of the Zellwood facility is one more step in Sackett's commitment to engineering and building high efficiency equipment that supports the 4R Nutrient Stewardship philosophy and the overall trend toward better

nutrient stewardship," Charles Formisani, Sackett's vice president of sales, commented last March. In Latin America, Sackett-Waconia blending projects include proprietary Precision Fertilizer Blending systems and solu-

ble fertilizer blending plants. Locations

range from Mexico to Chile and parts of the Caribbean Sackett-Waconia offers its complete product line in Brazil through Sackett do Brasil, an Araxá-based company founded 10 years ago with local partners. Sackett do Brasil currently has contracts for a number of high-capacity blending plants

in Brazil. The company offers engineering. project management, and manufacturing expertise for blend plants, NPK and SSP production and other fertilizer-related technologies.

> Sackett-Waconia is also active in Australasia. The firm has completed an initial Precision Fertilizer Blending plant for Ravensdown in New Zealand, with a second plant under contract, and has also completed systems for Summit Fertilizers and others in Australia.

Sackett-Waconia recently partnered with Bagtech International in the African market. Bagtech has an excellent reputation for blending and bagging throughout Africa, and the two companies are now jointly marketing and supplying fertilizer blending, handling and process systems on the continent.

Automated continuous blending machines

Fertilizer blending and bagging equipment manufacturer EMT has been a major industry supplier for more than 30 years. Machines produced at the company's 't Zand factory in the Netherlands have been exported to more than 60 countries worldwide. The company, which has executed more than 500 projects globally, also enjoys a global alliance with the US blending equipment manufacturer Dovle.

EMT developed the well-known Weighcont blending system. This is a computer-controlled and fully-automated weight-based continuous blending line. It can be supplied with an unlimited number of hoppers and has a 3-240 t/h capacity.

The company also offers 20 different bagging systems to the industry, including big bag fill and small bag systems. As well as being installed in fixed positions in a factory or warehouse, EMT's bagging machines can also be constructed within a container This allows the machines to be mobile and moved to different locations such as product storage areas or alongside ships.

EMT also produces connecting equipment including elevator chains and belt transport conveyors. It also offers fertiliser screening, lump crushers, conditioners and coating machines as part of its equipment delivery packages. All of the company's machines are constructed in stainless streel and are easy to transport in containers. Blender lines are based on batch blending or a continuous process, as used by its Weighcont machines.

Blending and bagging projects are all engineered and constructed by an in-house technical team at EMT. The company also installs machines on a turnkey basis and supplies customers with all the necessary electrical and computer control components. Notable recent projects are described below.

FERTILIZER HANDLING

France: EMT has installed a Weighcont blender at a fertilizer coating and blending factory in France. The 100 t/h capacity factory treats urea with an inhibitor. A double-unit, big bag fill Weighcont system with a capacity of 140 t/h was supplied. EMT also installed three stainless steel dust screening lines at this French factory.

Ethiopia: EMT installed blender and bagging systems at four inland fertilizer distributor warehouses in Ethiopia for ATA last year. Each of these lines enables the customer to blend and bag fertilizers at 40 t/h

South Africa: EMT recently delivered a complete product intake project for a customer in South Africa with screen lines and box distribution conveyors. A Weighcont blender line and two bagging lines were also installed for the customer as part of this project. EMT needed to ship machines in 12 containers from the Netherlands to South Africa to complete this project.

Thailand: EMT installed three Quattro bagging machines with six bagging lines and two robotic pallet systems at a central factory with a capacity of 240 t/h. EMT also supplied conveyors to discharge raw materials from the harbour to the bagging machines as part of this project. All machines were constructed in stainless steel

The Netherlands: EMT installed a Weighcont blender line for water soluble fertilizers. Dust reducing housings needed to be placed above the intake hopper of the blender due to the dusty nature of these powdery and crystalline products.

Advances in dust suppression

DSH Systems Ltd has successfully installed its latest generation DSH PFC Dust Suppression System at Cargill's grain processing plant in Wahpeton, North Dakota. The system is also perfect for fertilizer loading applications, says DSH, as these often require multiple products of widely varying characteristics to be loaded via a single loading point.

The new and highly-flexible PFC system allows a single DSH hopper unit to be used with either:

- A variety of different products
- The same product with a large variation in bulk density
- A combination of both of the above

The system installed for Cargill, for example, allows two different products to be selected, and then one of four density settings to be selected for each product. However, the system is highly flexible and can be fully-customised to meet specific project needs.

The PFC system is fully compatible with any size of hopper in the DSH range. The system consists of a Steel DSH Dust Suppression Hopper (Stainless, Corten or Hardox options) resting on a Loadcell within a specialised frame design. The Loadcell is connected to a DSH-supplied PLC control system. A motor (ATEX specification, if required) and screw-jack unit are also connected to the PLC controller. The screw-jack has a DSH Hopper Plug attached.

During operation, the PLC continuously monitors the weight signal coming from the Loadcell. This allows the PLC to control the position of the hopper plug by instructing the screw-jack to action Köppern



Dry granulation of fertilizers

Our technology has been recognized around the world for dry granulation of MOP/SOP and NPKs. Our services cover pilot plant tests, basic engineering, equipment supply, start-up supervision, and commissioning. Typical flake capacities are in the range of 10–130 t/h or more.

We have received orders for more than 90 fertilizer compactors of latest Köppern technology since the year 2000. The total installed flake capacity of these plants is exceeding 77,000,000 tpa.

Köppern – Quality made in Germany.

 State of the art technology · Process technology know-how · High plant availability Quick roller replacement

www.koeppern.de

Tel: +44 (0)20 7793 2567 Fax: +44 (0)20 7793 2577 Web: www.bcinsight.com

www.fertilizerinternational.com



What's in issue 479

COVER FEATURE 1

Oil palm nutrient needs

COVER FEATURE 2

China's fertilizer industry

COVER FEATURE 3

Nitrogen projects head east

COVER FEATURE 4

Phosphorus recovery

FERTILIZER INTERNATIONAL JULY-AUGUST 2017



Southbank House, Black Prince Road London SE1 7SJ, England www.bcinsightsearch.com

Fertilizer International 479 | July-August 2017

up or down accordingly. The PLC comes with a variety of self-test, safety over-rides and reset controls. During calibration, it is trained to look for the known optimum operating weight, based on product type and bulk density

Many DSH customers handle products with bulk densities that vary according to humidity/temperature, or the stage of the loading process - for example, at the top or bottom of the silo or the start or end of ship unloading. The PLC allows the operator to adjust for this by simply selecting the type of product being loaded and the applicable bulk density, whether high, normal or low

While the standard DSH Dust Suppression System meets the needs of the large majority of global customers, the addition of the latest PFC system provides even greater flexibility during loading. It also represent a major step forward in achieving the DSH company's ambition to eliminate all dust during bulk loadout - to safeguard workers' health, save companies money and protect the environment.

13

23

28

Bedeschi: partnering with Yara

Bedeschi Spa is a well-established turnkey supplier of crushing and handling machines for cement, steel, coal, mining and other industrial processes. The Italian industrial manufacturer moved into the marine sector 15 years ago and now offers a range of large-scale onshore and offshore shiploading equipment. It is also active in the container logistics sector.

An innovative feature of Bedeschi's shiploading technology is the sealed chain conveyor and telescopic chute system developed by the firm. The system is highly-effective at dust prevention during the quayside unloading, handling and bagging of fertilizers.

Bedeschi has developed a strong partnership with Yara International over the last 13 years. A shiploader contract at the port of Sluiskil in the Netherlands is the latest of four contracts awarded by Yara to Bedeschi. Their relationship dates back to supply of a shiploader at the port of Ravenna in Italy in 2004. Bedeschi also engineered, erected and commissioned a new shiploader at Brunsbuttel, Germany, in 2012, as part of a turnkey project with Yara Germany to replace its existing shiploader at the port.

Bedeschi is currently commissioning a new urea shiploader for Yara France at the port of Le Havre. The new machine

replaces the existing shiploader at the terminal and will load vessels of up to 20,000 dwt capacity at a maximum loading rate of 250 t/h. The shiploader is a 'luffing and travelling' type equipped with the traditional belt conveyor boom. The terminal is the main export route for Yara's nearby Le Havre urea plant.

In January this year, Bedeschi was awarded the contract for the supply of the No 1 shiploader at Yara's Sluiskil plant in the Netherlands. Sluiskil is a major down of a bucket unloader. fertilizer production complex and the largest manufacturing site for ammonia and nitrate fertilizers in Europe. The complex comprises of three ammonia plants, two nitric acid plants, two nitrate granulation

plants and two urea plants, one for prilling and the other for granulation. The complex is located close to Antwerp with direct access to the North Sea. A new slewing shiploader with a 600

t/h design capacity will be installed at Sluiskil to efficiently load barges and shipping vessels under heavy duty conditions.

The shiploader is a long travel type. A towed tripper diverts material from a wharf gallery conveyor onto a sandwich belt conveyor, and then onwards to a loading boom belt. The boom will incorporate luffing and slewing movements to perform the required loading operations. The shiploader will be pre-assembled at Mammoet Multi-Purpose Terminal and then transported to the quavside at Sluiskil using barges equipped with floating cranes.

Bedeschi's R&D department is also bringing a fully automatic shiploading system to market. The highly efficient system increases overall loading rates and cuts down on the manpower needed during loading. It also incorporates extra safety features, requires less maintenance and improves turnaround during the loading of bulk carriers. The system is suitable for both manned

and unmanned shiploader operations. Key features of the new automated loading system are the 3D-laser and 2D-radar sensors mounted at the end of the boom and near the chute. The system uses data from these sensors to create a digital model of the ship prior to loading, including vessel structure, hatch layouts and hatch sizes. Additional sensors located close to the boom prevent the loader from colliding with any of the ship's structures. In future, port investment in fast, innovative, efficient and non-polluting shiploading equipment will be based on fully automated systems, predicts Bedeschi,

New sulphur unloader at Agaba

Siwertell completed the delivery of a comprehensive dry bulk handling package to the Jordanian Port of Agaba in 2016. Siwertell supplied the port with a state-of-the-art, rail-mounted ST 640-M ship unloader. The history of the project dates back 10 years. The port authorities first invited Siwertell to tender for a replacement ship unloader in 2006, following the catastrophic break-

The Port of Agaba is operated by Jordan Industrial Ports Co (JIPC), a company set up in 2009 and jointly owned by the Jordan Phosphate Mines Company (JPMC) and the Arab Potash Company (APC).

In 2014, a Spanish joint venture (JV) company formed by Técnicas Reunidas and PHB secured a contract from JIPC for a refurbished and expanded jetty at the port. These JV partners then awarded a contract to Siwertell in 2015 to supply and deliver an unloader for the port within a 12-month timeframe

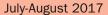
The unloader's component parts were initially delivered to Giion in northern Spain where they were assembled by the JV company, prior to delivery of the complete unit to Jordan. The unloader was finally installed, tested and commissioned earlier this year. Siwertell has supplied a comprehensive spare parts package and provided on-site operator training as part of its contract.

The new unloader is equipped with Siwertell's 4S safety system as it will be mainly used to discharge sulphur, 4S is a two-stage system: it firstly works on preventative basis, seeking to eliminate the risk of explosions or fires by monitoring and removing ignition conditions: it also acts to contain and extinguish fires in the unlikely event of an explosion.

Environmental safeguards offered by Siwertell helped secure the contract. Agaba's Red Sea location is renowned for its unpolluted waters, coral reefs and beaches. Zero emissions were therefore an important requirement for any bulk handling system in this sensitive marine area. The Siwertell ship unloader has a totallyenclosed conveyor system. This starts at the ship's hold, with the intake of material below the cargo level, and continues to the discharge point at the receiving belt conveyor. It is probably the only technology on the market that offers dust- and spillage-free cargo handling, according to Siwertell

phosphates & potash INSIGHT

- P recovery: from evolution to revolution 37
- 41st Annual Clearwater Convention 42
- Kainite crystallization flotation (KCF) unit 46
- Polysulphate for NPK and PK granulation 49



1



CONTENTS

What's in issue 479

COVER FEATURE 1

Oil palm nutrient needs

COVER FEATURE 2

China's fertilizer industry

COVER FEATURE 3

Nitrogen projects head east

COVER FEATURE 4

Phosphorus recovery

1

1 1

FERTILIZER INTERNATIONAL JULY-AUGUST 2017

BCInsight

Southbank House, Black Prince Road London SE1 7SJ, England Tel: +44 (0)20 7793 2567 Fax: +44 (0)20 7793 2577 Web: www.bcinsight.com www.bcinsightsearch.com

www.fertilizerinternational.com

Fertilizer International 479 | July-August 2017

Our ideas make profitable plants



World class phosphoric acid technology

We offer advanced solutions for:

- phosphoric acid production
- phosphoric acid concentration
- fluorine recovery - gas scrubbing

23

25

26

- gas scrubbing - phosphoric acid purification
- gypsum purification



www.prayon.com/technologies

 Prayon Technologies s.a.

 Rue J. Wauters, 144

 B-4480 EngisBelgium

 Tel : + 32 4 273 93 41

 Fax : + 32 4 275 09 09

 Email : prt@prayon.com

Our services include:

process design
plant surveys and revamping
effluent surveys
process training
phosphate rock tests

50 years' experience, Prayon Technologies has developed a unique expertise in designing phosphoric acid plants. Our mission is to optimise your plant performance and increase its profitability.

With more than

PHOSPHORUS SUSTAINABILITY PK

P recovery: from evolution to revolution

Full-scale deployment of phosphorus recovery technologies is on the rise. In Europe, greater interest in P recovery is directly linked to the debate surrounding the European Commission's circular economy policy package. **Christian Kabbe** and **Fabian Kraus** of Kompetenzzentrum Wasser Berlin report on the latest commercial developments in nutrient recovery technology.

hallenges remain about how to transform the circular economy from a buzzword into something more tangible and concrete. Fortunately, a growing number of nutrient recovery technologies are becoming increasingly commercial and marketable as they mature. But ultimate commercial success will not depend on pure recovery alone, as the nature of the intermediate and final products obtained also governs viability. The key challenge now is to build on progress to date, and use this as a springboard to

bridge the gap between the recovery of

secondary nutrients (supply) and the mar-

ket for these (demand). This will require recover the creation of credible markets and viable ture of value chains.

Phosphorus and nitrogen

Several new, full-scale struvite recovery units have entered commissioning recently. New projects to install the next wave of these units have also been launched. As well as the growing popularity of standard struvite recovery, a number of more advanced – socalled second generation – units are starting to enter operation. This is evidence that a broader approach to nutrient and energy

Table 1: Phosphorus recovery from the wastewater: operating units and those under construction

Technology	Location and operator	Operational since	Recovered mater
Onsite wastewater treatment pla	ants		
AirPrex®	MG-Neuwerk (DE), Niersverband	2009	Struvite
	Wassmannsdorf (DE), Berliner Wasserbetriebe	2010	
	Echten (NL), Drents Overijsselse Delta	2013	
	Amsterdam-West (NL), Waternet	2014	
	Uelzen (DE), SE Uelzen	2015	
	Salzgitter Nord (DE), ASG	2015	
	Wolfsburg (DE), SE Wolfsburg	2016	
	Tianjin (CN), Tianjin CEPG	2016	
	Liverpool, OH (USA), Medina County	2017/18	
ANPHOS® (Colsen)	Odiliapeel (NL), Peka Kroef	2005	Struvite
	Kruiningen (NL), Lamb Weston Meijer	2005	
	Bergen op Zoom (NL), Lamb Weston Meijer	2007/16	
	Budrio (IT), Pizzoli	2010	
	Oosterbierum (NL), Lamb Weston Meijer	2016	
	Den Bosch (NL), Waterschap Aa en Maas	2017	
Crystalactor®	Nanjing (CN), Royal Haskoning DHV	2010	Struvite
EloPhos®	Lingen (DE), SE Lingen	2016	Struvite
EXTRAPHOS® (Budenheim)	MZ-Mombach (DE), Wirtschaftsbetrieb Mainz	2017 (pilot)	DCP
Gifhorn	Gifhorn (DE), ASG	2007	Struvite/CaP
Hitachi-Zosen (Unitika)	Matsue (JP)	1998	Struvite
	Senboku (JP), Senboku City	2009	HAP

Fertilizer International 479 | July-August 2017

ihis will require recovery, one that encompasses the captrkets and viable ture of nitrogen and carbon as well as phosphorus, is fast gaining ground. Enhanced recovery of carbon, phospho-

> rus and nitrogen at wastewater treatment plants (WWTPs), by combining proven technologies in a single package, is delivering added benefits and synergies. Ash-based approaches to phosphorus recovery have also matured and are poised to enter the market. Here, the focus has switched away from producing solid nutrient concentrates starttowards phosphoric acid production instead. Even the production of elemental phospho-

> > rus (P_4) from ash is back on the agenda.

CONTENTS
What's in issue 479

COVER FEATURE 1

Oil palm nutrient needs

COVER FEATURE 2

China's fertilizer industry

COVER FEATURE 3

Nitrogen projects head east

COVER FEATURE 4

Phosphorus recovery



BCInsight

Southbank House, Black Prince Road London SE1 7SJ, England Tel: +44 (0)20 7793 2567 Fax: +44 (0)20 7793 2577 Web: www.bcinsight.com www.bcinsightsearch.com

www.fertilizerinternational.com

10

12

13

14

15

16

17

18

21

22

23

24

25

26

27

28

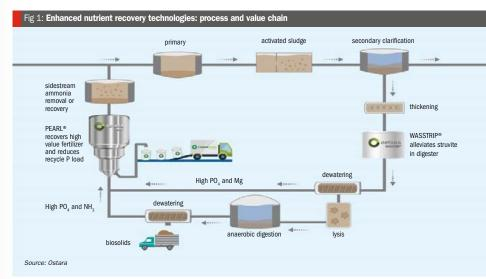
29

TetraPhos®

Source: the authors

KURITA Fukuoka (JP), 3 plants 1 Kyowa Hakko Hofu (JP), Kyowa Hakko Bio Corp. 2 Multiform™ Yakima, WA (USA) Boise, ID (USA) 2 Mussep, MD (USA), Jones Family Farms (dairy) Green Bay, WI (USA) 2 NASKEO Castres (FR) 2 PEARL® (OSTARA) Tigard, OR (USA), Clean Water Services 2 Suffolk, VA (USA), City of York 2 Vork, PA (USA), City of York 2 Vork, PA (USA), City of York 2 Sickatoon, SK (CDN), City of Saskatoon 2 Burford, GA (USA), Gwinnett County 2 Amersfoort (NL), Vallei & Veluwe 2 Edmonton, AB (CDN), EPCOR Water Services 2 Stickney, IL (USA), Metro. Water Rest. Chicago 2 PHORWater Calahorra (ES), El Cidacos 2 PHORWater Calahorra (ES), El Cidacos 2 PHOSPAQ™ Olburgen (NL), Waterstromen 2 Nottingham (UK), Severn Trent Water 2 REPHOS® (delivered by NuReSys) Altentreptow (DE), Remondis Aqua (dairy) 2 Strutgart Offenburg (DE), AZV 2 Mose (JP), Swing Corp. 2		Recovered material
ISA Kawasaki (JP), Japan Synthetic Alcohol Co. 1 KURITA Fukuoka (JP), Splants 1 KVeva Hakko Hofu (JP), Kyowa Hakko Bio Corp. 2 Multiform™ Yakima, WA (USA) 2 Multiform™ Yakima, WA (USA) 3 Boise, ID (USA) Massey, MD (USA), Jones Family Farms (dairy) 3 Green Bay, WI (USA) 7 2 PEARL® (OSTARA) Tigard, OR (USA), Clean Water Services 2 Suffolk, VA (USA), Hampton Roads Sanit. District 2 York, PA (USA), Clean Water Services 2 Suffolk, VA (USA), Hampton Roads Sanit. District 2 Suffolk, VA (USA), Hampton Roads Sanit. District 2 Suffolk, VA (USA), Clean Water Services 2 Suffolk, VA (USA), Madison Metro. Sew. Distr. 2 Burford, GA (USA), Koinnett County 2 Amersfoort (NL), Valtei & Veluwe 2 Edmonton, AB (CDN), EPCOR Water Services 2 Stickney, LL (USA), Metro. Water Recl. Chicago 2 PHORWater Calahorra (ES), El Cidacos 2 PHOSPAQ™ Olburgen (NL), Waterstromen 2 Nottingham (UK), Severn Trett		
KURITA Fukuoka (JP), 3 plants 1 Kyowa Hakko Hofu (JP), Kyowa Hakko Bio Corp. 2 Multiform™ Yakima, WA (USA) Boise, ID (USA) 2 Mussey, MD (USA), Jones Family Farms (dairy) Green Bay, WI (USA) 2 NASKEO Castres (FR) 2 PEARL® (OSTARA) Tigard, OR (USA), Clean Water Services 2 Suffolk, VA (USA), Hampton Roads Sanit. District 2 York, PA (USA), Clean Water Services 2 Slough (UK), Thames Water 2 Saskatoon, SK (CDN), City of York 2 Burford, GA (USA), Gwinnett County 2 Burford, GA (USA), Metro. Water Services 2 Stickney, IL (USA), Metro. Water Reci. Chicago 2 PHORWater Calahorra (ES), El Colacos 2 PHORWater Calahorra (ES), El Ciacos 2 PHOSPAQ™ Olburgen (NL), Waterstromen 2 Nottingham (UK), Severn Trent Water 2 2 REPHOS® (delivered by NuReSys) Attentreptow (DE), Remondis Aqua (dairy) 2 Structart Offenburg (DE), AzV 2 Mostingham (UK), Severn Trent Water 2 2 <t< td=""><td></td><td>HAP</td></t<>		HAP
Kyowa Hakko Hofu (JP), Kyowa Hakko Bio Corp. 2 Multiform™ Yakima, WA (USA) Boise, ID (USA) Massey, MD (USA), Jones Family Farms (dairy) Green Bay, WI (USA) 2 NASKEO Castres (FR) 2 PEARL® (OSTARA) Tigard, OR (USA), Clean Water Services 2 Suffolk, VA (USA), City of York 2 Hillsboro, OR (USA), City of York 2 Slough (UK), Thames Water 2 Slough (UK), Thames Water 2 Sakatoon, SK (CDN), City of Saskatoon 2 Madison, WI (USA), Gwinnett County 2 Amersfoort (NL), Vallei & Veluwe 2 Edmonton, AB (CDN), EPCOR Water Services 2 Stickney, IL (USA), Metro. Water Services 2 Reno, NV (USA), Cities of Reno and Sparks 2 PHORWater Calahorra (ES), EI Cidacos 2 PHOSPAQ™ Olburgen (NL), Waterstromen 2 Nottingham (UK), Severn Trent Water 2 2 Tilburg (NL), Waterstromen 2 2 PHOSPAQ™ Olburgen (NL), Waterstromen 2 Nottingham (UK), Severn Trent Water 2 2 Tilburg (NL), Matrostromen 2	1998	HAP
Multiform™ Yakima, WA (USA) Boise, ID (USA) Massey, MD (USA), Jones Family Farms (dairy) Green Bay, WI (USA) NASKEO Castres (FR) 2 PEARL® (OSTARA) Tigard, OR (USA), Clean Water Services 2 Suffolk, VA (USA), Hampton Roads Sanit. District 2 York, PA (USA), Clean Water Services 2 Suffolk, VA (USA), Clean Water Services 2 Slough (UK), Thames Water 2 Saskatoon, SK (CDN), City of Saskatoon 2 Marison, WI (USA), Madison Metro. Sew. Distr. 2 Burford, GA (USA), Gwinnett County 2 Amersfoort (NL), Valiei & Veluwe 2 Edmonton, AB (CDN), EPCOR Water Services 2 Stickney, IL (USA), Metro. Water Recl. Chicago 2 Reno, NV (USA), Cities of Reno and Sparks 2 Madrid (ES), Canal de Isabel II 2 Winchester, VA (USA), Seven Trent Water 2 PHORWater Calahorra (ES), El Cidacos 2 PHOSPAQ TM Olburgen (NL), Waterstromen 2 Nottingham (UK), Narhus Water 2 2 PhosphoGREEN (SUEZ) Aaby (DK), Aarhus Water 2 REPHOS® (delivered by NuReSys) Altentreptow (DE	1997	Struvite
Boise, ID (USA) Massey, MD (USA), Jones Family Farms (dairy) Green Bay, WI (USA) Castres (FR) 2 PEARL® (OSTARA) Tigard, OR (USA), Clean Water Services 2 Suffolk, VA (USA), Ampton Roads Sanit. District 2 York, PA (USA), City of York 2 Hillsboro, OR (USA), Clean Water Services 2 Slough (UK), Thames Water 2 Saskatoon, SK (CDN), City of Saskatoon 2 Madison, WI (USA), Maioson Metro. Sew. Distr. 2 Burford, GA (USA), Gwinnett County 2 Amersfoort (NL), Vallei & Veluwe 2 Edmonton, AB (CDN), EPCOR Water Services 2 Stickney, IL (USA), Metro. Water Recl. Chicago 2 PHORWater Calahorra (ES), El Cidacos 2 PHOSPAQ™ Olburgen (NL), Waterstromen 2 Lomm (NL), Waterstromen 2 2 Nottingham (UK), Severn Trent Water 2 PhosphoGREEN (SUEZ) Aaby (DK), Aarhus Water 2 REPHOS® (delivered by NuReSys) Alterntreptow (DE), Remondis Aqua (dairy) 2 Stuttgart Offenburg (DE), AZV Mobile unit – MSE Mobile Schlammentwässerungs GmbH 2	2006	HAP
Massey, MD (USA), Jones Family Farms (dairy) Green Bay, WI (USA) NASKEO Castres (FR) 2 PEARL® (OSTARA) Tigard, OR (USA), Clean Water Services 2 Suffolk, VA (USA), City of York 2 York, PA (USA), City of York 2 York, PA (USA), City of York 2 Suigh (UK), Thames Water 2 Saskatoon, SK (CDN), City of Saskatoon 2 Madison, WI (USA), Madison Metro. Sew. Distr. 2 Burford, GA (USA), Maties Metro Services 2 Stickney, IL (USA), Metro. Water Recl. Chicago 2 Reno, NV (USA), Cities of Reno and Sparks 2 PHORWater Calahorra (ES), El Cidacos 2 PHOSPAQ™ Olburgen (NL), Waterstromen 2 Lomm (NL), Waterstromen 2 Nottingham (UK), Severn Trent Water 2 PhosphoGREEN (SUEZ) Aaby (DK), Aarhus Water 2 2 REPHOS® (delivered by NuReSys) Altentreptow (DE), Remondis Aqua (dairy) 2 Stuttgart		Struvite
Green Bay, WI (USA) NASKEO Castres (FR) 2 PEARL® (OSTARA) Tigard, OR (USA), Clean Water Services 2 Suffolk, VA (USA), Hampton Roads Sanit. District 2 York, PA (USA), City of York 2 Hillsboro, OR (USA), Clean Water Services 2 Slough (UK), Thames Water 2 Saskatoon, SK (CDN), City of Saskatoon 2 Madison, WI (USA), Madison Metro. Sew. Distr. 2 Burford, GA (USA), Gwinnett County 2 Amersfoort (NL), Valiei & Veluwe 2 Stickney, IL (USA), Metro. Water Services 2 Stickney, IL (USA), Metro. Water Recl. Chicago 2 Reno, NV (USA), Cities of Reno and Sparks 2 Madrid (ES), Canal de Isabel II 2 Winchester, VA (USA), F. Winchester Service A. 2 PHORWater Calahorra (ES), El Cidacos 2 PHOSPAQ™ Olburgen (NL), Waterstromen 2 Lomm (NL), Waterstromen 2 2 Nottingham (UK), Severn Trent Water 2 Tilburg (NL), Waterstromen 2 REPHOS® (delivered by NuReSys) Altentreptow (DE), Remondis Aqua (dairy) 2		
NASKED Castres (R) 2 PEARL® (OSTARA) Tigard, OR (USA), Clean Water Services 2 Suffolk, VA (USA), Hampton Roads Sanit. District 2 York, PA (USA), Clean Water Services 2 Slough (UK), Thames Water 2 Saskatoon, SK (CDN), City of Saskatoon 2 Madison, WI (USA), Gwinnett County 2 Burford, GA (USA), Gwinnett County 2 Burford, GA (USA), Gwinnett County 2 Burford, GA (USA), Metro. Water Services 2 Stickney, IL (USA), Metro. Water Services 2 Burford, GA (USA), Cities of Reno and Sparks 2 Reno, NV (USA), Cities of Reno and Sparks 2 PHORWater Calahorra (ES), El Cidacos 2 PHOSPAQ™ Olburgen (NL), Waterstromen 2 Lorm (NL), Waterstromen 2 2 Nottingham (UK), Severn Trent Water 2 2 PhosphoGREEN (SUEZ) Aaby (DK), Aarhus Water 2 Marselisborg (DK), Aarhus Water 2 2 Stuttgart Offenburg (DE), AZV 2 Mobile Schlammentwässerungs GmbH 2 2 Stuttgart <td></td> <td></td>		
PEARL® (OSTARA) Tigard, OR (USA), Clean Water Services 2 Suffolk, VA (USA), Hampton Roads Sanit. District 2 York, PA (USA), City of York 2 Hillsboro, OR (USA), Clean Water Services 2 Slough (UK), Thames Water 2 Saskatoon, SK (CDN), City of Saskatoon 2 Madison, WI (USA), Madison Metro. Sew. Distr. 2 Burford, GA (USA), Gwinnett County 2 Amersfoort (NL), Vallei & Veluwe 2 Edmonton, AB (CDN), EPCOR Water Services 2 Stickney, IL (USA), Metro. Water Recl. Chicago 2 Reno, NV (USA), Cities of Reno and Sparks 2 Madrid (ES), Canal de Isabel II 2 Winchester, VA (USA), F Winchester Service A. 2 PHORWater Calahorra (ES), EI Cidacos 2 PHOSPAQ™ Olburgen (NL), Waterstromen 2 Lomm (NL), Waterstromen 2 Nottingham (UK), Severn Trent Water 2 Tilburg (NL), Waterstromen 2 Nottingham (UK), Severn Trent Water 2 REPHOS® (delivered by NuReSys) Altentreptov (DE), Remondis Aqua (dairy) 2 StrutyIA™ Helsingør Southcoast (DK), Forsyning Helsingør 2 Stuttgart Offenburg (DE), AZV Mobile unit – MSE Mobile Schlammentwässerungs GmbH 2 Swing Kobe (JP), Swing Corp. 2 Technology Location and operator C Downstream wastewater treatment plants and ash treatment EcoPhos Varna (BG), DecaPhos 2 Dunkerque (FR), EcoPhos 2 Fertilizer industry Various companies already apply or consider to		
Suffolk, VA (USA), Hampton Roads Sanit. District 2 York, PA (USA), City of York 2 Hillsboro, OR (USA), Clean Water Services 2 Slough (UK), Thames Water 2 Saskatoon, SK (CDN), City of Saskatoon 2 Madison, WI (USA), Gwinnett County 2 Burford, GA (USA), Gwinnett County 2 Amersfoort (NL), Vallei & Veluwe 2 Edmonton, AB (CDN), EPCOR Water Services 2 Stickney, IL (USA), Metro. Water Recl. Chicago 2 Reno, NV (USA), Cities of Reno and Sparks 2 Madrid (ES), Canal de Isabel II 2 Winchester, VA (USA), F. Winchester Service A. 2 PHORWater Calahorra (ES), EI Cidacos 2 PHOSPAQ™ Olburgen (NL), Waterstromen 2 Lomm (NL), Waterstromen 2 2 PhosphoGREEN (SUEZ) Aaby (DK), Aarhus Water 2 REPHOS® (delivered by NuReSys) Altentreptow (DE), Remondis Aqua (dairy) 2 Stuttgart Offenburg (DE), AZV 2 Mobile unit – MSE Mobile Schlammentwässerungs GmbH 2 Swing Kobe (JP), Swing Corp. 2	2015	Struvite
York, PA (USA), City of York 2 Hillsboro, OR (USA), Clean Water Services 2 Slough (UK), Thames Water 2 Saskatoon, SK (CDN), City of Saskatoon 2 Madison, WI (USA), Madison Metro. Sew. Distr. 2 Burford, GA (USA), Gwinnett County 2 Amersfoort (NL), Valiei & Veluwe 2 Edmonton, AB (CDN), EPCOR Water Services 2 Stickney, IL (USA), Metro. Water Recl. Chicago 2 Winchester, VA (USA), Cities of Reno and Sparks 2 Madrid (ES), Canal de Isabel II 2 Winchester, VA (USA), F. Winchester Service A. 2 PHORWater Calahorra (ES), El Cidacos 2 PHOSPAQ TM Olburgen (NL), Waterstromen 2 Lomm (NL), Waterstromen 2 2 Nottingham (UK), Severn Trent Water 2 PhosphoGREEN (SUEZ) Aaby (DK), Aarhus Water 2 REPHOS® (delivered by NuReSys) Altentreptow (DE), Remondis Aqua (dairy) 2 Stuttgart Offenburg (DE), AZV 2 Mobile unit – MSE Mobile Schlammentwässerungs GmbH 2 Swing Kobe (JP), Swing Corp. 2	2009	Struvite (Crystal Green®
Hillsboro, OR (USA), Clean Water Services 2 Slough (UK), Thames Water 2 Saskatoon, SK (CDN), City of Saskatoon 2 Madison, WI (USA), Madison Metro. Sew. Distr. 2 Burford, GA (USA), Gwinnett County 2 Amersfoort (NL), Vallei & Veluwe 2 Edmonton, AB (CDN), EPCOR Water Services 2 Stickney, IL (USA), Metro. Water Recl. Chicago 2 Reno, NV (USA), Cities of Reno and Sparks 2 Madrid (ES), Canal de Isabel II 2 Winchester, VA (USA), F. Winchester Service A. 2 PHORWater Calahorra (ES), EI Cidacos 2 PHOSPAQ™ Olburgen (NL), Waterstromen 2 Lomm (NL), Waterstromen 2 2 Nottingham (UK), Severn Trent Water 2 PhosphoGREEN (SUEZ) Aaby (DK), Aarhus Water 2 REPHOS® (delivered by NuReSys) Altentreptow (DE), Remondis Aqua (dairy) 2 Stuttgart Offenburg (DE), AZV Mobile unit – 2 MSE Mobile Schlammentwässerungs GmbH 2 2 Swing Kobe (JP), Swing Corp. 2 Technology Location and operator 0	2010	
Slough (UK), Thames Water 2 Saskatoon, SK (CDN), City of Saskatoon 2 Madison, WI (USA), Madison Metro. Sew. Distr. 2 Burford, GA (USA), Gwinnett County 2 Amersfoort (NL), Valie & Veluwe 2 Edmonton, AB (CDN), EPCOR Water Services 2 Stickney, IL (USA), Metro. Water Recl. Chicago 2 Reno, NV (USA), Cities of Reno and Sparks 2 Madrid (ES), Canal de Isabel II 2 Winchester, VA (USA), F. Winchester Service A. 2 PHORWater Calahorra (ES), El Cidacos 2 PHOSPAQ™ Olburgen (NL), Waterstromen 2 Lomm (NL), Waterstromen 2 2 Nottingham (UK), Severn Trent Water 2 PhosphoGREEN (SUEZ) Aaby (DK), Aarhus Water 2 Marselisborg (DK), Aarhus Water 2 REPHOS® (delivered by NuReSys) Altentreptow (DE), Remondis Aqua (dairy) 2 Stuttgart Offenburg (DE), AZV Mobile unit – 2 Mobile unit – MSE Mobile Schlammentwässerungs GmbH 2 Swing Kobe (JP), Swing Corp. 2 Technology Location and operator C	2010 2012	
Saskatoon, SK (CDN), City of Saskatoon 2 Madison, WI (USA), Madison Metro. Sew. Distr. 2 Burford, GA (USA), Gwinnett County 2 Amersfoort (NL), Vallei & Veluwe 2 Edmonton, AB (CDN), EPCOR Water Services 2 Stickney, IL (USA), Metro. Water Services 2 Edmonton, AB (CDN), EPCOR Water Services 2 Reno, NV (USA), Cities of Reno and Sparks 2 Madrid (ES), Canal de Isabel II 2 Winchester, VA (USA), F. Winchester Service A. 2 PHORWater Calahorra (ES), EI Cidacos 2 PHOSPAQ™ Olburgen (NL), Waterstromen 2 Lomm (NL), Waterstromen 2 2 PhosphoGREEN (SUEZ) Aaby (DK), Aarhus Water 2 Marselisborg (DK), Aarhus Water 2 2 REPHOS® (delivered by NuReSys) Altentreptow (DE), Remondis Aqua (dairy) 2 Stuttgart Offenburg (DE), AZV MOSIB Schlammentwässerungs GmbH 2 Swing Kobe (JP), Swing Corp. 2 Technology Location and operator C Downstream wastewater treatment plants and ash treatment 2 EcoPhos Var	2012	
Madison, WI (USA), Madison Metro. Sew. Distr. 2 Burford, GA (USA), Gwinnett County 2 Amersfoort (NL), Vallei & Veluwe 2 Edmonton, AB (CDN), EPCOR Water Services 2 Stickney, IL (USA), Metro. Water Recl. Chicago 2 Reno, NV (USA), Cities of Reno and Sparks 2 Madrid (ES), Canal de Isabel II 2 Winchester, VA (USA), F. Winchester Service A. 2 PHORWater Calahorra (ES), EI Cidacos 2 PHOSPAQ TM Olburgen (NL), Waterstromen 2 Lomm (NL), Waterstromen 2 Nottingham (UK), Severn Trent Water 2 Tilburg (NL), Waterstromen 2 PhosphoGREEN (SUEZ) Aaby (DK), Aarhus Water Marselisborg (DK), Aarhus Water 2 Herning (DK), Herning Water 2 REPHOS® (delivered by NuReSys) Altentretow (DE), Remondis Aqua (dairy) 2 Strutylart Offenburg (DE), AZV Mobile unit – MSE Mobile Schlammentwässerungs GmbH 2 Swing Kobe (JP), Swing Corp. 2 Technology Location and operator 0 Downstream wastewater treatment plants and ash treatment EcoPhos Varna (BG), DecaPhos 2 Dunkerque (FR), EcoPhos 2 Fertilizer industry Various companies already apply or consider to	2013	
Burford, GA (USA), Gwinnett County 2 Amersfoort (NL), Vallei & Veluwe 2 Edmonton, AB (CDN), EPCOR Water Services 2 Stickney, IL (USA), Metro. Water Recl. Chicago 2 Reno, NV (USA), Cities of Reno and Sparks 2 Madrid (ES), Canal de Isabel II 2 Winchester, VA (USA), F. Winchester Service A. 2 PHORWater Calahorra (ES), El Cidacos 2 PHOSPAQ™ Olburgen (NL), Waterstromen 2 Lomm (NL), Waterstromen 2 2 Nottingham (UK), Severn Trent Water 2 Tilburg (NL), Waterstromen 2 PhosphoGREEN (SUEZ) Aaby (DK), Aarhus Water 2 Herning (DK), Herning Water 2 Stuttgart Offenburg (DE), AZV Mobile unit – 2 MSE Mobile Schlammentwässerungs GmbH 2 Stuttgart Offenburg (DE), Naving Corp. 2 Technology Location and operator 0 Downstream wastewater treatment plants and ash treatment 2 EcoPhos Varinus companies already apply or consider 2	2014	
Edmonton, AB (CDN), EPCOR Water Services 2 Stickney, IL (USA), Metro. Water Recl. Chicago 2 Reno, NV (USA), Cities of Reno and Sparks 2 Madrid (ES), Canal de Isabel II 2 Winchester, VA (USA), F. Winchester Service A. 2 PHORWater Calahorra (ES), EI Cidacos 2 PHOSPAQ™ Olburgen (NL), Waterstromen 2 Lomm (NL), Waterstromen 2 Nottingham (UK), Severn Trent Water 2 PhosphoGREEN (SUEZ) Aaby (DK), Aarhus Water 2 Marselisborg (DK), Aarhus Water 2 REPHOS® (delivered by NuReSys) Altentreptow (DE), Remondis Aqua (dairy) 2 Stuttgart Offenburg (DE), AZV Mobile unit - MSE Mobile Schlammentwässerungs GmbH 2 Swing Kobe (JP), Swing Corp. 2 Technology Location and operator 0 Downstream wastewater treatment plants and ash treatment 2 Fertilizer industry Various companies already apply or consider 4	2015	
Stickney, IL (USA), Metro. Water Recl. Chicago 2 Reno, NV (USA), Cities of Reno and Sparks 2 Madrid (ES), Canal de Isabel II 2 Winchester, VA (USA), F. Winchester Service A. 2 PHORWater Calahorra (ES), El Cidacos 2 PHORWater Calahorra (ES), El Cidacos 2 PHOSPAQ™ Olburgen (NL), Waterstromen 2 Lomm (NL), Waterstromen 2 Nottingham (UK), Severn Trent Water 2 PhosphoGREEN (SUEZ) Aaby (DK), Aarhus Water 2 Marselisborg (DK), Aarhus Water 2 REPHOS® (delivered by NuReSys) Altentreptow (DE), Remondis Aqua (dairy) 2 Strutgart Offenburg (DE), AZV Mobile unit – 2 MSE Mobile Schlammentwässerungs GmbH 2 2 Swing Kobe (JP), Swing Corp. 2 Coephos Varna (BG), DecaPhos 2 Dunkerque (FR), EcoPhos 2 Fertilizer industry Various companies already apply or consider 4	2015	
Reno, NV (USA), Cities of Reno and Sparks 2 Madrid (ES), Canal de Isabel II 2 Winchester, VA (USA), F. Winchester Service A. 2 PHORWater Calahorra (ES), El Cidacos 2 PHOSPAQ TM Olburgen (NL), Waterstromen 2 Lomm (NL), Waterstromen 2 Nottingham (UK), Severn Trent Water 2 PhosphoGREEN (SUEZ) Aaby (DK), Aarhus Water 2 Herning (DK), Herning Water 2 REPHOS® (delivered by NuReSys) Altentreptow (DE), Remondis Aqua (dairy) 2 Stuttgart Offenburg (DE), AZV Mobile unit – MSE Mobile Schlammentwässerungs GmbH 2 Stuttgart Location and operator 0 Downstream wastewater treatment plants and ash treatment 2 EcoPhos Varna (BG), DecaPhos 2 Fertilizer industry Various companies already apply or consider 4	2015	
Madrid (ES), Canal de Isabel II 2 Winchester, VA (USA), F. Winchester Service A. 2 PHORWater Calahorra (ES), El Cidacos 2 PHOSPAQ™ Olburgen (NL), Waterstromen 2 Lomm (NL), Waterstromen 2 Nottingham (UK), Severn Trent Water 2 PhosphoGREEN (SUEZ) Aaby (DK), Aarhus Water 2 Herning (DK), Herning Water 2 REPHOS® (delivered by NuReSys) Altentreptow (DE), Remondis Aqua (dairy) 2 Stuttgart Offenburg (DE), AZV Mobile unit – MSE Mobile Schlammentwässerungs GmbH 2 Swing Kobe (JP), Swing Corp. 2 Technology Location and operator 0 Downstream wastewater treatment plants and ash treatment 2 Fertilizer industry Various companies already apply or consider 4	2016	
Winchester, VA (USA), F. Winchester Service A. 2 PHORWater Calahorra (ES), El Cidacos 2 PHOSPAQ™ Olburgen (NL), Waterstromen 2 Lomm (NL), Waterstromen 2 Nottingham (UK), Severn Trent Water 2 PhosphoGREEN (SUEZ) Aaby (DK), Aarhus Water 2 PhosphoGREEN (SUEZ) Aaby (DK), Aarhus Water 2 REPHOS® (delivered by NuReSys) Altentreptow (DE), Remondis Aqua (dairy) 2 STRUVIA™ Helsingør Southcoast (DK), Forsyning Helsingør 2 Stuttgart Offenburg (DE), AZV Mobile unit – 2 MSE Mobile Schlammentwässerungs GmbH 2 Swing Kobe (JP), Swing Corp. 2 Technology Location and operator 0 Downstream wastewater treatment plants and ash treatment 2 Fertilizer industry Various companies already apply or consider 4	2016	
PHORWater Calahorra (ES), El Cidacos 2 PHOSPAQ™ Olburgen (NL), Waterstromen 2 Lomm (NL), Waterstromen 2 Nottingham (UK), Severn Trent Water 2 Tilburg (NL), Waterstromen 2 PhosphoGREEN (SUEZ) Aaby (DK), Aarhus Water 2 Marselisborg (DK), Aarhus Water 2 REPHOS® (delivered by NuReSys) Altentreptow (DE), Remondis Aqua (dairy) 2 StrUVIA™ Helsingør Southcoast (DK), Forsyning Helsingør 2 Stuttgart Offenburg (DE), AZV Mobile unit – 2 MSE Mobile Schlammentwässerungs GmbH 2 Swing Kobe (JP), Swing Corp. 2 Technology Location and operator 0 Downstream wastewater treatment plants and ash treatment 2 Fertilizer industry Various companies already apply or consider 4	2016	
PHOSPAQ™ Olburgen (NL), Waterstromen 2 Lomm (NL), Waterstromen 2 Nottingham (UK), Severn Trent Water 2 Tilburg (NL), Waterstromen 2 PhosphoGREEN (SUEZ) Aaby (DK), Aarhus Water 2 Marselisborg (DK), Aarhus Water 2 REPHOS® (delivered by NuReSys) Altentreptow (DE), Remondis Aqua (dairy) 2 STRUVIA™ Helsingør Southcoast (DK), Forsyning Helsingør 2 Stuttgart Offenburg (DE), AZV Mobile unit – 2 MSE Mobile Schlammentwässerungs GmbH 2 Swing Kobe (JP), Swing Corp. 2 Technology Location and operator 0 Downstream wastewater treatment plants and ash treatment 2 EcoPhos Varna (BG), DecaPhos 2 Fertilizer industry Various companies already apply or consider to	2016	
Lomm (NL), Waterstromen 2 Nottingham (UK), Severn Trent Water 2 Tilburg (NL), Waterschap de Dommel 2 PhosphoGREEN (SUEZ) Aaby (DK), Aarhus Water 2 Marselisborg (DK), Aarhus Water 2 REPHOS® (delivered by NuReSys) Altentreptow (DE), Remondis Aqua (dairy) 2 StrUVIA™ Helsingør Southcoast (DK), Forsyning Helsingør 2 Stuttgart Offenburg (DE), AZV Mobile unit – 2 MSE Mobile Schlammentwässerungs GmbH 2 Swing Kobe (JP), Swing Corp. 2 Technology Location and operator 0 Downstream wastewater treatment plants and ash treatment 2 EcoPhos Varna (BG), DecaPhos 2 Fertilizer industry Various companies already apply or consider to	2015 (demo)	Struvite
Nottingham (UK), Severn Trent Water 2 Tilburg (NL), Waterchap de Dommel 2 PhosphoGREEN (SUEZ) Aaby (DK), Aarhus Water 2 Marselisborg (DK), Aarhus Water 2 Herning (DK), Herning Water 2 REPHOS® (delivered by NuReSys) Altentreptow (DE), Remondis Aqua (dairy) 2 STRUVIA™ Helsingør Southcoast (DK), Forsyning Helsingør 2 Stuttgart Offenburg (DE), AZV Mobile Schlammentwässerungs GmbH 2 Swing Kobe (JP), Swing Corp. 2 Technology Location and operator 0 Downstream wastewater treatment plants and ash treatment 2 EcoPhos Varna (BG), DecaPhos 2 Dunkerque (FR), EcoPhos 2 Fertilizer industry Various companies already apply or consider to	2006	Struvite
Tilburg (NL), Waterchap de Dommel 2 PhosphoGREEN (SUEZ) Aaby (DK), Aarhus Water 2 Marselisborg (DK), Aarhus Water 2 Herning (DK), Herning Water 2 REPHOS® (delivered by NuReSys) Altentreptow (DE), Remondis Aqua (dairy) 2 STRUVIA™ Helsingør Southcoast (DK), Forsyning Helsingør 2 Stuttgart Offenburg (DE), AZV Mobile unit – MSE Mobile Schlammentwässerungs GmbH 2 Swing Kobe (JP), Swing Corp. 2 Technology Location and operator 0 Downstream wastewater treatment plants and ash treatment 2 EcoPhos Varna (BG), DecaPhos 2 Dunkerque (FR), EcoPhos 2 Fertilizer industry Various companies already apply or consider to	2008 2014	
PhosphoGREEN (SUEZ) Aaby (DK), Aarhus Water 2 Marselisborg (DK), Aarhus Water 2 Herning (DK), Herning Water 2 REPHOS® (delivered by NuReSys) Altentreptow (DE), Remondis Aqua (dairy) 2 STRUVIA™ Helsingør Southcoast (DK), Forsyning Helsingør 2 Stuttgart Offenburg (DE), AZV Mobile unit – MSE Mobile Schlammentwässerungs GmbH 2 Swing Kobe (JP), Swing Corp. 2 Technology Location and operator 0 Downstream wastewater treatment plants and ash treatment 2 EcoPhos Varna (BG), DecaPhos 2 Dunkerque (FR), EcoPhos 2 Fertilizer industry Various companies already apply or consider to	2014 2016	
Marselisborg (DK), Aarhus Water Herning (DK), Herning Water 2 REPHOS® (delivered by NuReSys) Altentreptow (DE), Remondis Aqua (dairy) 2 STRUVIA™ Helsingør Southcoast (DK), Forsyning Helsingør 2 Stuttgart Offenburg (DE), AZV Mobile unit – MSE Mobile Schlammentwässerungs GmbH 2 Swing Kobe (JP), Swing Corp. 2 Technology Location and operator 0 Downstream wastewater treatment plants and ash treatment 2 EcoPhos Varna (BG), DecaPhos 2 Dunkerque (FR), EcoPhos 2 Fertilizer industry Various companies already apply or consider to	2013	Struvite
Herning (DK), Herning Water 2 REPHOS® (delivered by NuReSys) Altentreptow (DE), Remondis Aqua (dairy) 2 STRUVIA™ Helsingør Southcoast (DK), Forsyning Helsingør 2 Stuttgart Offenburg (DE), AZV Mobile unit – MSE Mobile Schlammentwässerungs GmbH 2 Swing Kobe (JP), Swing Corp. 2 Technology Location and operator 0 Downstream wastewater treatment plants and ash treatment 2 EcoPhos Varna (BG), DecaPhos 2 Dunkerque (FR), EcoPhos 2 Fertilizer industry Various companies already apply or consider to	2013	Stidvite
STRUVIA™ Helsingør Southcoast (DK), Forsyning Helsingør 2 Stuttgart Offenburg (DE), AZV Mobile unit – MSE Mobile Schlammentwässerungs GmbH 2 Swing Kobe (JP), Swing Corp. 2 Technology Location and operator 0 Downstream wastewater treatment plants and ash treatment 2 EcoPhos Varna (BG), DecaPhos 2 Dunkerque (FR), EcoPhos 2 Fertilizer industry Various companies already apply or consider total	2016	
Stuttgart Offenburg (DE), AZV 2 Mobile unit – MSE Mobile Schlammentwässerungs GmbH 2 Swing Kobe (JP), Swing Corp. 2 Technology Location and operator 0 Downstream wastewater treatment plants and ash treatment 2 EcoPhos Varna (BG), DecaPhos 2 Dunkerque (FR), EcoPhos 2 Fertilizer industry Various companies already apply or consider tot	2006	Struvite
Mobile unit – MSE Mobile Schlammentwässerungs GmbH 2 Swing Kobe (JP), Swing Corp. 2 Technology Location and operator 0 Downstream wastewater treatment plants and ash treatment 2 EcoPhos Varna (BG), DecaPhos 2 Dunkerque (FR), EcoPhos 2 Fertilizer industry Various companies already apply or consider to	2015	Struvite
MSE Mobile Schlammentwässerungs GmbH 2 Swing Kobe (JP), Swing Corp. 2 Technology Location and operator 0 Downstream wastewater treatment plants and ash treatment 2 EcoPhos Varna (BG), DecaPhos 2 Dunkerque (FR), EcoPhos 2 Fertilizer industry Various companies already apply or consider 4	2011 (demo)	Struvite
Technology Location and operator O Downstream wastewater treatment plants and ash treatment EcoPhos Varna (BG), DecaPhos 2 Dunkerque (FR), EcoPhos 2 Fertilizer industry Various companies already apply or consider tat	2015	(after acid leaching)
Downstream wastewater treatment plants and ash treatment EcoPhos Varna (BG), DecaPhos 2 Dunkerque (FR), EcoPhos 2 Fertilizer industry Various companies already apply or consider to	2012	Struvite
Downstream wastewater treatment plants and ash treatment EcoPhos Varna (BG), DecaPhos 2 Dunkerque (FR), EcoPhos 2 Fertilizer industry Various companies already apply or consider to	Onerstienel since	Recovered material
EcoPhos Varna (BG), DecaPhos 2 Dunkerque (FR), EcoPhos 2 Fertilizer industry Various companies already apply or consider to	Operational since	necovereu material
Dunkerque (FR), EcoPhos 2 Fertilizer industry Various companies already apply or consider to	2016	H ₃ PO ₄ /DCP/ MCP
Fertilizer industry Various companies already apply or consider to	2017	3 4/ /
	tested and	commercial fertilizer
use of secondary P sources ir	intended	
	2016 (demo)	P-slag
	2010 (doine)	HAP
	2010	
	2013	H ₃ PO ₄

Hamburg (DE), Hamburg Wasser / Remondis Aqua 2015 (pilot)



Combining technologies

The precipitation of struvite (NH₄MgPO₄₆H₂₀) from phosphate-rich sewage sludge water is becoming a well-established technology with more than 40 full-scale installations world-wide, be it for municipal or industrial wastewaters. These first generation struvite recovery units are limited to recovery rates of between 5-25% of the P load entering the WWTP. Second generation units, in contrast, have the potential to double these rates

The combination of three technologies at a WWTP site in Amersfoort in the Netherlands (Waterboard Vallei en Veluwe), namely Ostara's WASSTRIP and PEARL processes together with the LYSOTHERM thermal sludge process, is an excellent example of second generation nutrient recovery with enhanced carbon management. The operational benefits include improved biodegradation and increased biogas yield. Higher orthophosphate concentration in the aqueous phase also delivers improved recovery rates and reduces the amount of sludge solids requiring disposal. These enhancements strengthen the economic case for implementing the nutrient recovery technology at those WWTPs with enhanced biological phosphorus removal (EBPR) and anaerobic digestion (AD). Operational costs can be reduced by several hundreds of thou-

sands euros per vear, even before selling the struvite. Ostara's second WASSTRIP and PEARL combination in Europe has just started operation in Madrid.

Energy-efficient nutrient recovery is certainly a growing trend. More technology providers are now jumping on this bandwagon in an attempt to realise the synergies between enhanced sludge treatment and nutrient recovery.

Another second generation project is currently underway in at Steinhof WWTP in Brunswick, Germany (Abwasserverband Braunschweig AVB, SEIBS), Commissioning is expected in 2018. This project will be the first full-scale enhanced carbon, phosphorus and nitrogen recovery facility in Europe. It combines thermal hydrolysis for enhanced sludge disintegration with struvite recovery and ammonia stripping. The recovered struvite and ammonium sulphate will be valorised locally.

The ability to valorise products is vital, yet has often been ignored in the past. While it is relatively easy to recover materials, it is much harder to valorise these. Firstly, for nutrient recycling, there are regulatory obstacles in the EU to be faced, such as REACH and the fertilizer regulation, but logistics and distribution also play a decisive role. WWTP operators do not have a track record or experience in producing fertilizers or providing raw materials for fertilizer manufacture. Neither do they have the dis-

tribution networks and logistical expertise needed to bring such products to market. That raises the question: what is the point of nutrient recovery if the nutrients cannot

be effectively marketed and reused? Ostara's business model addresses this problem. The take-off guarantee for the struvite product Crystal Green®, and its marketing by Ostara, takes away the selling and distribution burden from WWTP operators. In fact, this is the only example of a current business model which covers the whole value chain from recovery to reuse.

So it is not the technology alone that counts. Rather, the whole value chain has to be considered when deciding on a viable solution for nutrient recovery and reuse. The other appeal of struvite recovery is that it delivers a ready-to-use fertilizer. Struvite functions as a slow-release fertilizer with plant-available phosphorus, nitrogen and magnesium (5-28-0+10% Mg). Advantageously, struvite crystallization from wastewater also functions as a purification step. Struvite recovered in this way can even be classed as suitable for organic farming, the expert technical group on organic produc-

tion (EGTOP) has recommended. The EXTRAPHOS alternative

Southbank House, Black Prince Road In most existing WWTPs, the direct crystal-London SE1 7SJ, England lisation of struvite is not feasible, as phos-Tel: +44 (0)20 7793 2567 phorus is removed from wastewater by Fax: +44 (0)20 7793 2577 Web: www.bcinsight.com

www.fertilizerinternational.com



BCInsight

www.bcinsightsearch.com

CONTENTS

needs

industry

head east

What's in issue 479

COVER FEATURE 1

COVER FEATURE

China's fertilizer

COVER FEATURE 3

COVER FEATURE

Phosphorus

recovery

Nitrogen projects

Oil palm nutrient

www.fertilizerinternational.com

2019 (full sc.)

 H_3PO_4

Fig 2: Schematic of Budenheim's EXTRAPHOS® process

2

15

18

20

22

23

25

28

29

only legal reforms will lead to the widespread

adoption of phosphorus recovery on a large-

level playing field for fertilizers, and a market

which does not discriminate between primary

In the EU, changes to end-of-waste cri-

teria for recovered nutrients are a crucial

piece of the regulatory jigsaw. Binding but

achievable P recycling targets (comparable

to current goals for CO₂ emissions reduc-

tion) would also provide a much-needed

market stimulus. The replacement of the

precautionary principle by an approach

based on risk assessment would also be

highly beneficial. Without such reforms,

recovery technologies will not be widely

implemented in Europe, nor will viable

value chains be created - the only excep-

tion being those technologies which already

offer specific benefits to WWTP operators.

nologies that deliver high-quality, uniform

products or raw materials, and combine

energy efficiency with resource efficiency.

will become widely-adopted and truly sus-

tainable. Our philosophy should therefore

be: think forward, act circular!

In a circular economy, only recovery tech-

and renewable secondary sources.

scale. Such reforms are needed to create a





What's in issue 479

COVER FEATURE 1

Oil palm nutrient needs

COVER FEATURE

China's fertilizer industry

COVER FEATURE 3

Nitrogen projects head east

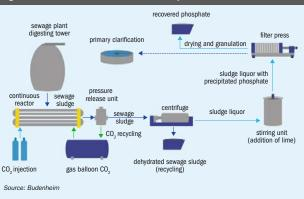
COVER FEATURE 4

Phosphorus recovery



BCInsight

Southbank House, Black Prince Road London SE1 7SJ, England Tel: +44 (0)20 7793 2567 Fax: +44 (0)20 7793 2577 Web: www.bcinsight.com www.bcinsightsearch.com



chemical precipitation, yielding poorly-soluble iron or aluminium phosphates. Instead. phosphorus needs to be re-mobilised before it can be recovered, normally by leaching the sludge with hard acid at low pH.

The challenge of sludge leaching is to separate heavy metals, which are also simultaneously re-mobilised by the acid, from the phosphorus end-product. The post-treatment and disposal of contaminated and neutralised leaching agents is another drawback. Also, the higher the phosphorus yield target, the higher the consumption of chemicals, and consequently the larger the impact on the WWTP and the environment. Indeed, high phosphorus recovery rates (>70%) can only be achieved at high cost (for chemicals and/or energy). There is some evidence that costs can be kept feasible by leaching at pH 5, although only limited recovery (around 40%) is achieved at this pH.

A very promising and much gentler alternative approach is the EXTRAPHOS® process developed by the chemical company Budenheim (see schematic in Figure 2). This uses carbon dioxide as a solvent to dissolve phosphorus under pressure (up to 10 bar) via a solid-liquid separation process. The dissolved phosphorus is then precipitated as dicalcium phosphate (DCP), a highly marketable product, by adding lime. The carbon dioxide consumed is recycled internally. Recovery rates above 50% have been demonstrated for the EXTRAPHOS® process at medium-scale.

A new EXTRAPHOS® pilot at Mombach WWTP in Mainz, commissioned in June, is aiming to raise recovery rates further. The

plan is also to co-incinerate phosphorusdepleted sludge solids in cement kilns. This is effectively a zero waste solution that could decrease the demand for new mono-incineration capacity, this being the favoured option for sludge disposal in Germany, Co-incineration will be permitted, but only for P-depleted

sludges, by Germany's new sludge ordinance which enters into force later this year. The first project to take advantage of this is already being planned in Itzehoe, northern Germany, The potential operational benefits of EXTRAPHOS® for WWTP plants will also be investigated during the forthcoming pilot. This technology could turn out to be very attractive for those WWTPs which remove P chemically if, as expected, sludge dewatering is improved (as is also the case for some struvite recovery technologies).

Downstream: the ash route

Several downstream options for phosphorus recovery can be applied when the sludge is about to be incinerated in monoincinerators. At present, in some European countries, only a proportion of sludge is incinerated without dilution, although there are no reliable figures. However, almost a quarter of the total 1.8 million tonnes of municipal sludge generated in Germany (drv solids) is known to be mono-incinerated Although it is questionable whether the phosphorus present in the ash is plantavailable, some countries like Germany formally permit the use of ash as a fertilizer, as long as it meets the requirements of the country's fertilizer regulation. But some

ability appears to be obligatory. Otherwise, most of the phosphorus present in such ashes will be lost.

The future of thermal treatment of sewage sludge for P recovery will need to be addressed, if and when legal requirements enter into force, as is the case in Germany. Co-incineration of German sewage sludge, because it dilutes phosphorus content, will be restricted for sludge containing more than 20 g of P per kg dry matter (DM). unless the phosphorus has been extracted prior to this. Around half the P present in digested sludge will need to be removed to meet this co-incineration restriction, given that digested sludge contains about 30-40 g of P per kg DM on average.

If, instead, sludge is consumed by monoincineration plants, a waste stream with a much higher P concentration is generated. Municipal sewage sludge ashes (SSA) in Germany, for example, contain 9% P on average. Given existing infrastructure, the partial substitution of ash for phosphate rock in commercial fertilizer plants is one obvious option European fertilizer companies have already tested the substitution potential of sewage sludge ash and other secondary sources of P at full-scale.

Using mono-incinerated sewage sludge as a phosphate rock substitute has a number of attractive characteristics. The waste and production infrastructure already exists, and because it feeds into established high-volume fertilizer markets for fertilizers, the market and distribution network for products is also already in place.

EcoPhos[®]. TetraPhos[®] and others

Other ash recovery routes for phosphorus focus on the production of phosphoric acid, with technologies like EcoPhos® and TetraPhos® and RecoPhos being the most promising market candidates.

EcoPhos® has built a plant for low-grade rock processing in Varna, Bulgaria, This plant has the ability to run test campaigns with ashes as well. A full-scale EcoPhos® plant is currently under construction in Dunkergue. France, and is due to start operating by end of the year. EcoPhos signed a contract with the two big Dutch mono-incinerators, SNB and HVC, in 2015, Under this contract, 60,000 t/a of sewage sludge ash supplied to Dunkergue will yield phosphoric acid, DCP phosphate and metal salts.

A similar approach is being followed by Remondis and its TetraPhos® process. It has been running a pilot in Hamburg form of ash treatment to improve P avail-

since 2015, with a full-scale plant planned man Water Utility Lippeverband is planned in 2019 This will have 20 000 t/a ash as part of the EU-funded INTERREG project capacity, mainly supplied by Hamburg's Phos4You. VERA mono-incinerator. Phosphoric acid,


metal salts and gypsum will be obtained Conclusions

a choice

ICL is further developing a technology to produce elemental phosphorus (P₄) from sewage sludge ash via the RecoPhos thermal-reductive process originally developed by an EU project between 2012 and 2015. If scaled-up pilot testing demonstrates its feasibility. ICL plans to implement the technology at full-scale at a European phosphates plant, the plan being to transform 400,000 t/a of sewage sludge ash into 36,000 t/a of P₄. Pilot test results are expected before the end of 2018. One benefit for ICL would be to lessen its import dependency on Asian suppliers. Outotec is currently optimising its

as products

AshDec thermo-chemical process to deliver plant-available phosphates with a low heavy metal content. These type of calcined phosphates have also been EGTOP-endorsed for organic farming. The EUPHORE process is broadly similar in approach to AshDec. A pilot unit at Ger-



One thing is certain: phosphorus is a finite.

non-renewable resource. Because of this.

efforts need to be made to increase P

resource efficiency now, while we still have

rently feasible technologies to market,

rather than expanding the range of technol-

ogy options. In addition, advantage should

be taken of existing large-scale infrastruc-

ture that is already available for P recovery

and reuse, including from ash. Smarter

sludge management will also help make

the most of existing infrastructure without

Neither will recovery alone work. Viable

value chains need to be created to bridge

the gap between nutrient recovery and reuse.

Both the current legal framework and the low

price of primary raw materials are, however,

market barriers. At current price levels for

phosphate rock and other raw materials

the need for huge investment.

The focus needs to be on bringing cur-

Expertise in Stockyard Technology



SCHADE Lagertechnik GmbH · Bruchstraße 1 · 45883 Gelsenkirchen · Germany sales@schade-lagertechnik.com • www.schade-lagertechnik.com

Fertilizer International 479 | July-August 2017

PK CONFERENCE REVIEW

13

15

17

19

21

23

24

25

28

29



What's in issue 479

COVER FEATURE 1

COVER FEATURE 2

China's fertilizer

Oil palm nutrient

CONTENTS

needs



41st Annual Clearwater Convention

or more than 40 years now, industry engineers have gathered at Florida's idvllic Clearwater Beach for the AIChE's two-day annual convention on sulphuric acid and phosphate fertilizer technology. The convention, which is always run on a Friday and Saturday, is renowned for its relaxed atmosphere and ability to combine business with friendship, food and family. An eclectic of mix of international and US delegates attended the 2017 convention.

Water treatment and solids handling workshops were held on Friday afternoon, in parallel with the convention's traditional sulphuric acid workshop.

Water treatment workshop

The pros and cons of reverse osmosis (RO) technology were highlighted by Evoqua's Doug Spolarich in the opening presentation on water treatment. The upside of the technology is that it is relatively simple to operate, and can remove dissolved impuri-

ties without large quantities of chemicals. The waste generated does not require neutralisation either. The main downsides are: Both oxygen and carbon dioxide can

pass through RO membranes Membranes are susceptible to fouling An additional polishing stage can be required: double-RO needs ion-exchange. for example

 High water use: 25 percent of feedwater goes down the drain

• The electrical requirements of pumps used

Ed Sylvester of ChemTreat was next up. He dealt with the practicalities of ensuring internal boiler water cleanliness by monitoring and maintaining RO, degasifier and demineraliser equipment. The importance of inlet water chemistry, and the need for microbial

analysis and silt density index (SDI) testing, was emphasised. Florida well water can contain hydrogen sulphide, ammonia, bacteria and organics, although it is largely devoid of colloidal and suspended solids. Inspection

and troubleshooting advice for equipment such as cartridge filters and RO equipment was offered.

Larry Hill wrapped up the workshop by focusing on the latest boiler control innovations from Nalco. The company has made significant advances in boiler feed water control automation, offering 3D TRASAR technology. This prevents scaling and incorporates corrosion control stress monitoring (CCSM) to prevent corrosion. Automated systems also regulate and control feed water quality using fluorometers and pH and conductivity monitoring.

Solids handling workshop

Bob Stehlich of the Materials Handling Equipment Company opened the second workshop of the afternoon. He explained the challenges of handling different materials by conveyor. The flowability of materials is affected by their bulk density, moisture, particle size, compressability and angle of repose. Depending on these properties. materials can be placed into one of four classes.

- Granular, free flowing
- Powder, sluggish
- Powder, sluggish, fluidisable or adhesive
- Fibrous, flocculent, flaky

Moisture content can change a material's classification and its adhesiveness. Sulphur, for example has a 35-40 degree angle of repose and flows well, but can move between class one and class three, depending on moisture content.

Gene Winkler of Amerair Industries gave an example of how DAP cyclones can be designed for reduced maintenance. The company worked with Mosaic and Hatch on the DAP2 MicroEssentials conversion at New Wales in 2015. The main cyclone maintenance goals for this project were to minimise wall repairs, dust valve maintenance, dust build-up and cleaning time. Avoiding explosion damage was another maintenance priority. Five specific fixes were subsequently included in the project's cyclone design specification to

achieve these goals. FEECO's Shane Le Capitaine closed the materials handling workshop with a thorough round-up covering the design, operation and maintenance of rotary equipment. This included rotary driers and coolers, rotary kilns, granulation/agglomeration drums and coating drums. Rotary drums are a proven technology, having been used

by industry for over a century. Generally, they are low maintenance, very forgiving to operate and deliver high efficiency at low power.

Rotary driers and coolers are suited to granular industrial materials such as aggregate, bauxite and frac sand, as well as fertilizers. Their functions include the removal of surface or internal water, driving-off chemically-bound water, and cooling.

Rotary kilns, in contrast, use heat to change the chemical composition of materials. Applications include calcining, catalyst production, ore treatment, regeneration, roasting and sintering. Their construction is similar to rotary driers, although rotation is much slower, around one-tenth of drier speed.

Rotary granulators also have much in common with other types of rotary equipment, in terms of design and construction, although they are around one-third to one-half the length of a typical rotary drier and generally do not use heat. They are commonly used in the fertilizer industry for DAP, MAP, SSP, TSP and NPK granulation

Adding value from mine to market

The convention's lively and well-attended phosphate fertilizer technology session (Session 1) on Saturday morning featured eight presentations.

Todd Parker of ArrMaz described how mining chemicals and process reagents can add value from mine to market. The goal in mining and mineral processing, according to Parker, is discovering your ore's true potential and creating a high-purity feed material for phosphoric acid production. The key to this is better flowsheet design, good equipment selection and improved reagent formulation.

that can handle clavs, mixed size fractions, and successfully reject impurities, can achieve a step-change in beneficiation performance. By improving recovery and grade at the same time, less reagents and energy are also consumed.

ing the mine life, more tonnes per acre. better deposit utilisation and reduced costs per tonne," explained Parker, "You also preserve the environment because you're disturbing fewer acres to get the same tonnes or more tonnes. So you reduce costs by freight savings, lower customs and excise fees, and by delaying permitting fees."

better quality rock, it takes less acid to digest the impurities and you get less foam. If you're [selling] in the market, higher quality rock also demands a higher price."

Parker listed his top 10 best practices for improving grade and recovery during rock processing.

- Avoid ore dilution and keep the feed clean of overburden and other contamination
- Liberate the feed creating as few as fines as possible
- Wash the ore well and remove clay and
- Float similar size feeds together
- Use the cleanest water possible for flotation conditioning
- Condition the feed at the right solids and the right pH for each flotation circuit
- Use the right amount of reagents, water and air
- Employ smooth non-turbulent flotation at the froth zone • Feed the plant at stable rates so as
- not to overload equipment

In the phosphoric acid plant, the main aims are improving digestion, filtration and evaporation - and ultimately achieve the goal of purer phosphoric acid, improving operational efficiency and making savings.

Further downstream at the granulation plant, the correct use of fertilizer process aids creates strong, uniform granules of consistent colour and appearance, and ensures regulatory compliance and high granulation efficiency. Process aids at fertilizer blending plants provide dust control, prevent degradation and also enable micronutrient blending. Finally, during transportation and storage, process aids prevent pile set and create safer. dust-free and easier-to-handle fertilizers.

"Mining chemicals and fertilizer process aids create proven value throughout the phosphate fertilizer supply chain. Mines and the fertilizer plant should work together to maximise value. Understanding the industry from beginning to end will unlock your ore's true potential to produce pure phosphoric acid [and] superior fertilizers, cost effectively and sustainably, and create more value for the producers," concluded Parker.

Ouality parameters in crystallisation

Sven Hanselmann of Ekato explained the importance of mixing and impeller design in draft baffle tube (DBT) crystallisers and

He adds: "More importantly, as you get other types of crystallisation equipment. Mixing is a key influence on the kinetics of particle formation in commercial crystallisers; the general aim being to produce crystals of a constant and narrow particle size distribution. Crystallisation quality is determined by a number of process parameters, suggested Hanselmann, including: Cooling rate profile Evaporation rate profile Precipitation rate strategy Additives and impurities

- Solid density Supersaturation: concentration and temperature gradients
- Seeding: amount and particle size
- Mixing: impeller, vessel geometry and power input/output

Continuous operation DBT crystallisers offer a number of process advantages. including precisely controlled evaporation and pumping rates and a well-defined residence time

Measures to reduce pressure drop are important design considerations for DBT crystallisers. "As an agitator manufacturer you look to what you can improve on the impeller," comments Hanselmann, "However, it's only a small component - we

have to look at the whole system." He continues: "When we talk about efficiency, we want to bring as much power as possible into flow. We don't want any turbulence and we don't want to lose any power into pressure drop." That makes it important to eliminate sharp edges and corners which create turbulence and make it more likely that crystals will collide and lose energy. "If you have baffles in your system.

they don't necessarily need to be inside the draft tube. You can also apply the baffles outside in the settling zone," explains Hanselmann. "Then you maximise the flow velocity, you reduce the turbulence and make more power available." Hanselmann says Ekato's has taken

a big step forward with TORUSJET, a new type of draft tube circulator: "We have further improved draft tube impellers. They are mainly three-bladed, although fivebladed versions are also available. Their guide vanes are outside the draft tube and this is a big step forward. The hydraulic load is substantial on these baffles so if you can bring them outside there is less risk of failure '

He continues: "We can improve efficiency by at least 10 percent. This means we can reduce motor power by 10 percent

industry COVER FEATURE 3 Nitrogen projects head east

COVER FEATURE 4

Phosphorus recovery



BCInsight

Southbank House, Black Prince Road London SE1 7SJ, England Tel: +44 (0)20 7793 2567 Fax: +44 (0)20 7793 2577 Web: www.bcinsight.com www.bcinsightsearch.com

Having a mineral processing system

"The benefits that you get are extend-

other contaminants • Size the feed well for the flotation section

CONFERENCE REVIEW PK

Lower-grade monoammonium phos-

Dicalcium phosphate (DCP) and mono-

Granulated triple superphosphate

Examples of the degree of phosphogypsum

reduction achievable for various product

mixes were presented. Many of the above

products can be produced from conven-

tional DAP/MAP plants with relatively

ric acid) on Saturday morning included the

· Feasibility of solar panels in industrial

CFD simulation to improve cooling pond

Fuming acids spill mitigation training.

Umm Wa'al phosphate project – sulphu-

What to do when you run out of blower.

Application benefits of safety integrity

Increasing recovery in reverse flotation.

• Use of composite non-metallic materi-

als in sulphuric & phosphoric acid facili-

ties. Michael Yee, RTConsultants

level gas detection instruments. Steve

ric plants, Daniel Freeman, SNC Lavalin

processes. Jennifer Woodson. Missis-

performance. Angelo Stamatiou, Hatch

The parallel Session 2 (mainly sulphu-

minor front-end modifications.

following eight presentations*:

sippi State University.

Mark Salzbrenner Veolia

John Horne, MECS/DuPont

Pheins Sensidvne

Kevin O'Brien Nalco

www.fertilizerinternational.com

calcium phosphate (MCP) via the hydro-

Single super phosphate (SSP)

phate (MAP)

chloric acid route

(GTSP)



What's in issue 479

COVER FEATURE 1

Oil palm nutrient needs

COVER FEATURE

industry

COVER FEATURE 3

Nitrogen projects head east



COVER FEATURE

Phosphorus recovery



BCInsight

Southbank House, Black Prince Road London SE1 7SJ, England Tel: +44 (0)20 7793 2567 Fax: +44 (0)20 7793 2577 Web: www.bcinsight.com www.bcinsightsearch.com

[and] the gearbox becomes smaller as demolished once the reconfigured East there's less torque. We save weight on the whole system as there are less forces acting on the vessel and the walls can be kept as thin as possible to save money." Hanselmann summed up by saying: "For

optimised mixing, by having the whole system in mind, and not just considering the agitator as a single unit, you can significantly increase productivity, improve particle size distribution, reduce the amount of fines and simplify solid/liquid separation downstream."

The MicroEssentials expansion at New Wales

10

12

13

14

15

17

18

19

20

21

22

25

28

29

Justin Graff of The Mosaic Company and Doug Belle of Hatch described the largest expansion of a granulation plant in the United States in 30 years, Mosaic commissioned a project to convert the DAP2 dualtrain diammonium phosphate (DAP) plant at its New Wales site to MicroEssentials and granular monoammonium phosphate (GMAP) production. The original DAP granulation plant at the site dates from 1981. The expansion project involved the construction of a new closed-loop scrubbing system, storage warehouse and reclaimer.

The project involved a total of four fabrication contracts, 13 construction contracts and seven major contractors, with Hatch providing engineering, procurement and construction management (EPCM) services.

The expansion presented Mosaic and Hatch with major logistical and safety challenges as fertilizer production and construction work were taking place simultaneously next to each other, making the location a 'redfield' site rather than a brownfield one. To further complicate matters, a sulphur remelter was also being constructed nearby. Permitting was also complex as the site straddled two Florida counties.

The project was completed in three vears and 6 months and required:

- 181.397 man-hours
- 150 pieces of new equipment Moving/modifying 42 items of equip-
- ment
- 3.601 engineering drawings

Construction began in mid-2014 and was completed by the end of June 2016, 100 weeks later. Up to 400 workers were on site at one point during 2015. In a carefully choreographed project schedule, the East train of the DAP plant was firstly shutdown and demolished while the West plant was still operating. The West trains was then

www.fertilizerinternational.com

train was up and running. The project was notable for being Mosaic's largest phosphate project, and for being the first project to have its own dedicated core team. Both Hatch and Mosaic are rightly proud of the project's excellent safety record - and by the fact that it was completed ahead of schedule and under budget.

Increasing recovery in phosphoric acid plants

Phosphoric acid plant yield, as determined by P205 recovery and losses, is becomingly an increasingly important benchmark, according to Elton Curran of Jacobs, especially as production economics become tighter. For a 500,000 t/a phosphoric acid plant, a one percent improvement in P₂O₅ recovery, for example, is equivalent to an extra 5,000 tonnes of P₂O₅. At an overall plant produc-

tion cost of around \$350/t, this can generate \$1.5 million of additional revenue. Filter losses are relatively easy to measure, but account for only a fraction of the total difference between the P₂O_E fed to the reactor and P₂O₅ ultimately produced in terms of phosphoric acid. So-called mechanical losses, which generally range from one to five percent, can be substantial and, in some cases, larger than filter losses.

Mechanical losses occur during rock handling, reaction, filtration, gypsum storage, clarification, evaporation and product storage. The size of these losses is largely a function of the plant's complexity and its operational and maintenance philosophy, as well as operator experience. P₂O₅ can be lost mechanically during plant shutdowns and wash-downs and equipment malfunctions as a consequence of fugitive emissions, spillages and scaling. Such losses can be monitored using wash records, recovering spills and washes, water stream instrumentation and by track-

ing sulphuric acid consumption. Avoiding shutdowns is one way to mitigate losses, but technology design can also help. Suitable technologies for mitigating losses include:

 The high vielding dihydrate (DH) process Computational fluid dynamics (CFD) modelling of reactor design

- Online sulphate analysers Nuclear density meters on rock slurry
- and filtrate: advisory control Closed-loop wet stacks: cooling/recov-
- ery of P205 Water balance integration

Understanding struvite precipitation

Many wastewater treatment plants globally use enhanced biological phosphorus removal (EBPR). During this process, phosphorus is accumulated by microorganisms and then removed from wastewater as waste activated sludge (WAS). However, subsequent treatment of WAS by anaerobic digestion (AD) can result in the undesirable re-release and build-up of phosphorus although this can be avoided by recovering P using struvite (MgNH₄PO₄) precipitation.

Factors controlling struvite precipitation were investigated by Nadezhda Zalivina of the University of South Florida. Bench tests were carried out on EBPR sludge from the Falkenburg Advanced Wastewater Treatment Plant, Brandon, Florida,

The EBPR sludge was firstly passed through a thermophilic AD unit. The waste stream obtained was then fed to a fluidised bed struvite precipitation reactor. Sodium hydroxide was added to raise the pH of the reactor to 8.5. If necessary, extra magnesium salts were also added to the reactor to keep the Mg:NH₄:PO₄ ratio at 1.3:1:1. One preliminary finding is that that the

Mg/PO₄ ratio of the system plays an important role in phosphorus recovery, with 92% removal being achieved at a ratio of 1.6:1. Changes in pH, in contrast, appear to have little effect on phosphorus removal, possibly because the experimental system was Mg-limited

Why solids build-up during acid storage

Todd Hutchinson of Philadelphia Mixing Solutions explained why solids build-up in phosphoric acid storage tanks. Acid is generally stored in tanks at around 60°C and contains up to five percent solids in the form of less than 250 micron-size particles. Tanks are typically up to 50 feet in diameter and designed for off-bottom solids suspension. A single hydrofoil impeller is generally sufficient to keep solids circulating and prevent them from settling on the tank's base.

However, tanks designed in this way still need to be cleaned-out every 6-12 months. Cleaning and the removal of solids can take days and the resulting damage to tank linings often requires further repairs. Also, designing tanks purely to keep solids in suspension neglects other important factors. Critically, heat transfer

Fertilizer International 479 | July-August 2017

and temperature gradients allows gypsum to form on tank walls. This is undesirable as large build-ups can eventually break-off and fall to the floor, damaging the tank's agitator in extreme cases. Fortunately, computational fluid dynamics (CFD) models have shown that a dual impeller design can keep tanks walls clean and free of material. It does this by creating a wall jet that prevents gypsum from crystallising.

Bubble size distribution

Gas-liquid systems form a key part of many chemical industry processes. A range of gas-liquid contactors and reactors, including trickle beds, bubble columns and agitated vessels, are found in industrial applications such as fermentation, hydrogenation and chlorination.

The cost of simulating gas-liquid systems using computational fluid dynamics (CFD) models can vary substantially, depending on the degree of accuracy required and the assumptions used. Simpler, less costly models assume that the bubble sizes are uniform or have an average size

Simulations can be improved considerably using the 'S-gamma' model of bubble size distribution, suggested Ravindra Aglave of Siemens/CD-Adapco. The computational cost of S-gamma is reasonable, being up to two times higher than the single bubble-size models. An even more accurate A-MUSIG model is also available although this is less practical option as its computation cost, up to five times greater than the single bubble-size model, may be



Brittany Fleming of ArrMaz was announced as Young Engineer of the Year. The accolade Engineer of the Year went to David Ivell of Jacobs. Delegates will convene again in Florida for the 42nd Annual Clearwater Convention on 8-9 June 2018.

Engineer of the Year

John Ellington of Penn Pro was named

this year's Hero of the Industry while

Product options for reducing phosphogypsum

Phosphogypsum waste is formed in large volumes during the manufacture of phosphate fertilizers. Producing wet phosphoric acid from phosphate rock generates five tonnes of phosphogypsum for every tonne of P205 obtained. Phosphogypsum is mainly composed of gypsum (CaSO₄·2H₂O). The handling of phosphogypsum and its indefinite storage in stacks is a costly business.

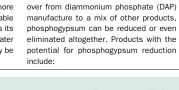
That makes any reduction in the amount of phosphogypsum produced per tonne of P205 an attractive proposition, pointed out Curtis Griffin of PegasusTSI. because of the potential to reduce costs and extend stack life. Indeed, by switching



Fertilizer International 479 | July-August 2017



eliminated altogether. Products with the potential for phosphogypsum reduction



15

18

20

21

22

23

25

27

28



K+S KALI GmbH is investing heavily in new production technology and environmental mitigation measures at its Werra production plant in Germany. The construction of the kainite crystallization flotation (KCF) unit forms the centrepiece of company efforts to cut the volume of wastewater discharged into nearby rivers. This major investment should also safeguard the future of K+S's largest potash operation in Germany.

The Werra plant

erra, K+S Group's biggest potash plant, is a large-scale complex spread across four sites in two German states: Hattorf and Wintershall in Hesse, and Unterbreizbach and Merkers in Thuringia. The plant produces fertilizers alongside numerous technical

and industrial products. These have a wide-range of uses, including pharmaceuticals, foodstuffs and animal feed. Werra employs almost 4,400 people, including 300 trainees, making it an important employer and training centre regionally. The plant also supports and generates significant income for local businesses and is major tax paver for municipal government. This makes the Werra plant a vital part of the economy of eastern Hesse and western Thuringia, and a key contributor to the region's social development. In the last few years, K+S has invested

hundreds of millions of euros at the Werra

plant on measures designed to protect

local rivers and the environment. A key environmental commitment has been the promise to build a kainite crystallization and flotation (KCF) unit at the Hattorf site and to commission this by the start of 2018.

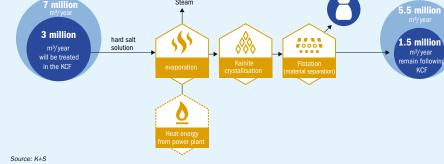
The KCF project is essential if K+S is to meet an agreement made with regulators to cut the volume of saline wastewater discharged from the Werra plant into the Werra and Weser rivers nearby, K+S will reduce the volume of saline wastewater arising annually at Werra from seven million m³ currently to 5.5 million m³ from 2018 onwards - a cut of more than onefifth - as part of an agreement with the Hesse state government, Construction of the KCF is also advantageous for the company economically and in terms of energy usage.

K+S has already reduced saline wastewater volumes at the Werra plant - which produced 20.0 million m³ in 1997 - by twothirds in the last two decades. Impressively, the €180 million ear-

Fertilizer International 479 | July-August 2017



Fig 1: KCF process flowsheet



marked for the KCF project raises K+S's total investment in environmental protection measures at the Werra plant to more than half a billion euros over the last few years. The project has the full backing of K+S directors Rainer Gerling and Alexa Hergenröther, and the support of Werra plant managers Roland Keidel, Kurt Lindhof and Christoph Wehner. For both directors and managers, delivering the KCF project, on time and as promised, is an important way of demonstrating that K+S "keeps its word" to both environmental regulators and the public.

"The investment of 180 million euros is a strong indicator for the future of our Werra plant and the protection of the environment," comments K+S director Rainer Gerling.

"The construction of the KCF facility is an important step towards the long-term security of the 4,400 jobs in the Werra plant and many more throughout the region," adds Harald Döll, chairman of the company's Joint Works Council.

K+S is also investing in other measures to reduce the environmental impact of its operations. The storage of saline wastewater underground, for example, is being intensively investigated in trials which will continue into next year. Trials to cover tailings piles at Werra are also continuing.

Ending production interruptions

The limits placed on saline wastewater injection by K+S's current disposal permit

valley last year. In particular, current restrictions on wastewater disposal have left potash production at the mercy of water levels in the Werra river. Periods of low river flow during 2016 caused month-long production interruptions and short-time working. The effect of these production interruptions on company revenues and sales has provided a fresh incentive - if any was needed to complete and commission the KCF on schedule next year.

Meanwhile, K+S is also working hard on delivering other wastewater disposal measures, some of which are temporary. These extra measures are necessary to prevent limits being placed on production when river levels are low. They include the transportation of saline wastewater from Werra to a disused K+S mine in Lower-Saxony and an underground cavern in Saxony-Anhalt.

Werra plant manager, Roland Keidel, emphasises the benefits completion of the project will bring next year: "The KCF plant marks a further milestone in the efforts undertaken by K+S to reduce the burden on the Werra/Weser river system. At the same time, it will reduce the risk of having to limit production at Werra plant sites in the Hesse-Thuringia potash district from 2018 onwards. The KCF will reduce the volume of saline wastewater at the plant by a further 1.5 million cubic metres - and will also recover additional resources for use in fertilizer production.

The new KCF facility, when it begins operating next year, will recycle saline solutions generated by flotation operations at the Hattorf and Unterbreizbach sites. Valuably, it will extract more saleable product from process water - using new technology developed by K+S over the last four years. The adoption of kainite crystallisation downstream of the flotation process offers two main benefits. Firstly, the KCF will halve the volume of saline water generated by production, from around 3.0 million m³ currently to 1.5 million m³. Secondly,

the new KCF unit will recover an additional 260,000 tonnes of reusable material annually by recycling saline solution from upstream processes at both the Hattorf site in Hesse and the Unterbreizbach site in Thuringia.

How the KCF works

1. Partial capture of process and wastewater streams: In total, the Werra plant generates 7.0 million m3 of process water and wastewater annually. The KCF captures over two-fifths of this volume (3.0 million m³), the part containing reusable constituents, and recycles this to reclaim economically-valuable materials

Evaporation step: A salt mixture, made up of kainite (MgSO4·KCI·3H2O), sylvite (KCI) and halite (NaCI), is firstly obtained by an evaporation step using

CONTENTS

What's in issue 479

COVER FEATURE 1

Oil palm nutrient needs

COVER FEATURE 2

China's fertilizer industry

COVER FEATURE 3

Nitrogen projects head east

```
COVER FEATURE 4
```

Phosphorus recovery



BCInsight

Southbank House, Black Prince Road London SE1 7SJ, England Tel: +44 (0)20 7793 2567 Fax: +44 (0)20 7793 2577 Web: www.bcinsight.com

www.bcinsightsearch.com



More recycling, less wastewater affected potash operations in the Werra

Fertilizer International 479 | July-August 2017

excess heat from the Hattorf site's power plant

- 3. Crystallisation and flotation step: The recyclable components, magnesium sulphate (MgSO₄) and sylvite (KCI), are then separated from this salt mixture and further processed to produce sulphate of potash (SOP, K₂SO₄) fertilizer. 4. Cutting saline wastewater discharge: The KCF will reduce the volume of saline wastewater discharged to the Werra
- river, or disposed of underground, from 7.0 million m³ currently to 5.5 million m³ when it enters operation next year. This volume reduction will also reduce the salt load present in wastewater discharges by more than 500,000 t/a.

The KCF project is the fruition of four years of in-house technical development at K+S. The whole project is underpinned by critical process development work carried at the company's Analytic and Research Centre, in collaboration with other technical experts based at the Werra plant

K+S has a dedicated team of 25 staff working exclusively on the construction design of the KCF project. Project coordinator Heiko Spaniol and nine other staff members have been assigned to the proiect from within K+S. A further 15 experts are working on secondment from outside design and consulting firms.

Project progress

18

22

23

28

29

Construction of the KCF is a mammoth project, due to the scale of the new €180 million processing unit (74 metres-long, 20 metreswide and 58 metres-high). The structure required around 5,500 tonnes of steel, for example, enough to build the Berlin Radio

Tower nine times over. The need to excavate 36,000 m³ of soil during earth moving for the project further Illustrates the massive scale of this undertaking. Most of this soil was stored on-site at Hattorf for subsequent use in screening work, although a small volume has been earmarked for the building of a storage reservoir. Constructing the KCF also requires:

- More than 1,000 valves
- 180 kilometres of cabling
- 86 pumps
- 82 items of equipment and machinery
- 35 kilometres of piping

Anyone driving past the Hattorf site on the B62 in Philippsthal since April 2016 will have seen signs of progress on the construction of the KCF almost daily. The plant's flotation section was also completed in just under seven months, following a roofing ceremony to mark the enclosure of the steel structure.

A progress update from K+S released in February this year confirmed that the project remains on schedule. The number of workers on-site increased from 250 at the beginning of the year to about 400 from March onwards, in time for major installation work this spring and summer. Completion of the building's steel structure has now allowed construction

work to progress to the installation of major components. The 17 items of equipment being installed include evaporators. heat exchangers, mixing condensers, and vapour and circulation piping systems. Many of these items have been customised to meet the exact requirements of the KCE

The largest piece of equipment is the KCF's heat exchanger which weighs 110 tonnes - about 90 times the weight of a typical family car. The largest item, the V1200 evaporator, is 16 metres long, has a diameter of seven metres, and weighs 82 tonnes when empty. To procure items of this size and weight, K+S needed to

engage specialised manufacturing and engineering compa-The steel required by nies: Ebner GmbH & Co KG. Anlagen und Appathe KCF was enough rate, Eiterfeld, as the general contractor, and to build the Berlin Messer Industriemon-**Radio Tower nine** tagen und Apparatebau GmbH, Heringen-Lengers to manufacture the

> K+S has worked with both engineering companies previously, as K+S project coordinator Heiko Spaniol explains: "Everyone involved had just a pretty tight timeframe available for design and production. Logistics at the construction site was a challenge. because everything had to be delivered just in time given the particular features and limited size of the space. However, we have already successfully tackled some

equipment

large-scale projects, such as the evaporation plant at the Wintershall site." Most of the equipment for the KCF

plant had to be delivered by road trans-

telescopic crane - which itself had to be delivered to the site on 15 low-loaders was then used to raise items to a height of 41 metres and carefully move them into position. "It is a particular challenge to hinge equipment of this size and weight at such a height," comments sub-project leader Matthias Jacob. "And such a project is a real stroke of luck for any engineer involved "

port, often at night, by Schlitz-based

company CC Bäuml. The world's largest

Local businesses are heavily involved in the building of the KCF. More than half of the construction firms under contract are based in North Hesse, East Hesse or Thuringia.

K+S updated Fertilizer International on the latest project progress at the end of May. This confirmed that:

- The steel and outer building: construction now complete
- Piping and measurement and control systems: currently being expanded
- Flotation section: all relevant equipment items have been installed and piping assembly is on schedule Evaporation section: all relevant equip-
- ment items have been installed and piping assembly is on schedule Auxiliary systems: cooling-tower facili-
- ties are complete • Other installations: the last elevated
- tank and the majority of the new pipe bridges have been fitted Power plant: steam turbine and steam
- pipes now installed Measurement and control systems: on
- schedule • Plant start-up: currently being planned
- in detail

Next steps

K+S is taking steps to cut wastewater discharges from Werra even further, once the KCF is finished. The company is developing safe, long-term solutions for the disposal and storage of wastewaters in mines, for example. A long-distance saline wastewater pipeline to the Upper Weser is also being designed to begin operation in 2022 as a back-up solution to underground storage if this proves not to be feasible

Furthermore, the company is working on covering tailing piles. Tests have shown that covering the piles reduces the volume of saline wastewater generated by rain water by 80 percent.



Polysulphate for NPK and PK granulation

Kim ten Wolde and Anthony Zanelli of ICL Fertilizers explain how existing NPK and PK fertilizers can benefit from the addition of ICL's Polysulphate fertilizer and the sulphur, potassium, magnesium and calcium it contains.

here is a growing need for NPK fertilizers in modern agriculture. A wide variety of NPK fertilizers - tailored

to meet the needs of various crops, soils and climatic conditions - can be prepared using ICL's Polysulphate as a raw material. Polysulphate also adds value by replacing the inert filler material commonly used in NPKs with valuable plant nutrients.

Adding Polysulphate as a constituent is an ideal way of introducing sulphur into any grade of NPK. It can also be used to incorporate sulphur and other essential nutrients into PK fertilizer grades. The addition of Polvsulphate to NPK+S products, because it reduces chloride levels, makes it well suited to blends used on chloride-sensitive crops Polysulphate, when combined with nitrogen, ensures that sulphur and nitrogen release to crops is properly timed. The presence of magnesium also enables Polvsulphate to replenish the crop removal of this element from soils, Valuably, standard Polysulphate

Germany, Italy, Holland, USA and Canada. Polvsulphate is safe for all modes of transportation as it is a harmless, unreactive raw material that is not classed as a

dangerous or harmful substance.

History

ICL is the first and sole commercial producer of polyhalite globally at present. Polyhalite ore is mined at Boulby in the UK and marcommenced, and was first used for PK and keted by ICL as Polysulphate fertilizer. The NPK production at ICL in 2012.

polyhalite deposit at Boulby was formed in the Zechstein Sea, along with deposits of potash and salt in the Permian era 260 million years ago. Polysulphate is directly manufactured from polyhalite ore through a simple process of crushing and screening.

The polyhalite at Boulby lies at a depth of 1.300 metres, around 150-170 metres below potash seams at the site. Polyhalite exploration began in 1999 and work

BCInsight

Southbank House, Black Prince Road London SE1 7SJ, England Tel: +44 (0)20 7793 2567 Fax: +44 (0)20 7793 2577 Web: www.bcinsight.com www.bcinsightsearch.com

FERTILIZER INTERNATIONAL of sulphate fertilizer, at a time when global demand is increasing. Mining of polyhalite

Nitrogen projects head east COVER FEATURE

Phosphorus recovery

is licensed as an organic fertilizer in the UK. on its marketing and commercial viability has been continuing ever since. The main

Polysulphate

Polvsulphate seam was reached in September 2010, allowing the first samples to be brought to the surface. Boulby has a confirmed polyhalite resource of over 200 million tonnes. The mine is capable of providing farmers throughout Europe and across the globe with a dependable source

The polyhalite marketed by ICL under the

Polysulphate brand name is a naturally-

occurring mineral made up of the hydrated

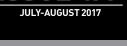
sulphates of potassium, magnesium and

calcium. The molecular formula for poly-

halite is K₂Ca₂Mg(SO₄)₄•2(H₂O). The name

'polyhalite' comes from the Greek for

www.fertilizerinternational.com





What's in issue 479

COVER FEATURE 1

COVER FEATURE

China's fertilizer

COVER FEATURE 3

needs

industry

Oil palm nutrient

www.fertilizerinternational.con

times over.

13

18

21

22

23

27

28

29





Standard Polysulphate.

Polysulphate	65 01
Bulk density (mt/m³)	1.6
Single granule strength (kg)*	* 6.3
Angle of repose*	38°
Size guide number*	290
Caking (kg/cake)*	0
Fracture	Brittle
Hardness (Moh's)	2.5-3.5
pH	Neutral
*= determined on a granular sar	mple
Source: ICL	

Table 1: Physical properties of



Sulphur (expressed as SO ₃)	489
Potassium (expressed as K ₂ 0)	149
Magnesium (expressed as MgO)	6
Calcium (expressed as CaO)	179
Chloride	39
Moisture	19
Source: ICL	

'many salts', a reference to the material's complex composition Because it is a natural material, mined,

crushed and screened without any chemical processing, Polysulphate is certified as an organic fertilizer. The product is available in both granular and powder form. The ecological footprint of Polysulphate is significantly lower than that of other potash fertilizer products. This is partly because no by-products are generated during manufacturing. The avoidance of chemical processes such as flotation or

crvstallisation during production also minimises energy and water consumption. Polysulphate is a translucent, hard and brittle white/grev mineral (left). Its physical properties are shown in Table 1 and its nutrient content is shown in Table 2.

PK/NPK granulation and formulations

ICL initially began testing the feasibility of using Polysulphate in NPK and PK grades at a pilot plant in Amsterdam, originally on exploration samples from Boulby mine. These pilot-scale tests confirmed the suitability of polyhalite for granulating NPK at several different grades. Polysulphate granulation was subsequently transferred to full-size NPK plants in Amsterdam, and later in Ludwigshafen. Germany. The consumption of Polysulphate as an NPK constituent at these two plants did not require a change in product labelling. The main advantage of using Polysulphate in PK and NPK granulation is that

it contains four nutrients. When substi-

tuted for filler, not only does Polysulphate

replace the filler, it can also replace sources of K (partly) and Mg too. In addition, Polysulphate adds more value by incorporating Ca and SO, into the final granular product. Examples of NPK and PK grade formulations obtained using Polvsulphate are provided below:

NPK 12-12-17+ 2MgO + 19SO,

This NPK grade is derived from DAP, urea. SOP and kieserite, together with a filler or Polvsulphate. Using the regular filler option, all the potassium content (17% K₂O) is provided by the SOP (K₂SO₄) constituent. Also, because SOP only yields K₂O and SO₂, kieserite needs to be included to provide MgO. Finally, as the combined constituents are too nutrient-rich, almost 20 percent filler has to be added as a diluent to produce the required NPK grade.

However, by using Polysulphate in the formulation instead, both kieserite and filler can be left out of the NPK mix, reducing the number of input materials required. Up to 33% Polvsulphate can be added. This provides 4.6% K₂O, enabling the SOP proportion to be reduced from 34% to 25%. Polysulphate also adds Ca - unless the filler is limestone chips - and extra SO, to the product, proving the end user with more value.

PK 10-20 + 5MgO + 15SO

This grade is derived from SSP, KCI and magnesite, plus a filler or Polysulphate. Although a filler is added during the regular granulation of this product, it can be left out of the formulation and replaced with

Fertilizer International 479 | July-August 2017

Fig 1: NPK 12-12-17 + 2MgO composition, without and Fig 2: PK 10-20 + 5MgO composition, without and with with Polvsulphate Polvsulphate 100% 100% Polysulphate 90% 90% filler 80% kieserite 80% 70% -SOP 70% · 60% urea 60% -DAP 50% -50% 40% . 40% 30% 30% 20% · 20% 10% -10% 0% 0% 12-12-17 2Mg0 12-12-17 6Ca0 2Mg0 0-10-20 17Ca0 0-10-20 19Ca0 5Mg0 19S0, (7.6S) 27S0, (10.8S) 5Mg0 15S0, (6S) 22S0, (8.8S) with Polysulphate with Polysulphate

almost 15% Polysulphate instead. Use of Polysulphate reduces the KCl and magmaterials nesite input by 4% and 1%, respectively.

It also adds 2% CaO (unless the filler is limestone chips) and 7% SO₃ to the final product, thereby adding more value to the final granular product.

Pilot testing

Source: ICI

Polysulphate was extensively pilot tested at ICL's Amsterdam plant prior to fullscale production. The pilot tests initially focussed on replacing fillers, but quickly concentrated on including as much Polysulphate as possible into the product.

on a two kilogram batch-process, 'Run of Pile' (ROP) material is produced by intensively mixing phosphoric or sulphuric acid with the phosphate rock in a reaction vessel and granulating in a rotary drum. The product is also dried in a rotary drum with lifters and hot air and sieved afterwards. The >5mm fraction is ground and fed to the recycle, as is the <2mm fraction. The process is then repeated several times using the recycle.

Water and steam volumes are monitored during the test, as is granulation bed temperature and the granulation loss (e.g. from particles sticking to the granulator wall). Particle size distribution (PSD) and full chemical analyses are performed afterwards. This test regime can be expanded by measuring caking tendency and granule hardness, both of which are also generally

Fertilizer International 479 | July-August 2017

different grades, from PK 9-25 to NPK 11-8measured in granulation tests on new raw 16+3MgO, ICL's Ludwigshafen plant in Ger-

Source: ICI


An increase in granulation efficiency, partly linked to the fineness of the Polysulphate, was observed during the initial pilot testing. Ground Polysulphate had a particular dramatic effect on granulation efficiency. Using Polysulphate less than 2.5 mm in size was optimal, however, as too fine a grind caused the product to overgranulate

As Polysulphate showed good granulation properties in regular PK and NPK granulation, ICL began to investigate the granulation of Polvsulphate without adding significant amounts of other materials in 2013. Although this pilot work showed great potential, upscaling it to full-scale plants has not vet vielded satisfactory results

Also, although Polysulphate was expected to change the caking tendency or hardness of the final product when used in PK and NPK granulation, this hypothesis could not be confirmed by analysing the dif-

Plant-scale use

Polvsulphate was not consumed in large quantities by ICL initially, as it was only used to replace fillers in certain grades of PK fertilizers manufactured in Amsterdam In 2012, for example, it was mainly consumed in the PK 9-25 and PK 8-27+7MgO grades. However, from 2013 onwards, Polvsulphate began to be used in over 13



POLYHALITE PK

Polysulphate

magnesite

filler

KCI

SSP

many is also now consuming a significant

volume of Polvsulphate to produce so-called

'PK-Plus' products. These incorporate up to

Polysulphate consumption will increase

further at ICL's Amsterdam and Ludwig-

shafen plants in the next few years. The

potential for developing compound ferti-

lizer grades incorporating a higher percent-

age of *Polysulphate* is also being actively

investigated. However, the market has yet

to fully appreciate the benefits of adding

grades where the potash source is mainly

KCI (MOP), very few pilot tests have investi-

gated K₂SO₄ (SOP) replacement. However,

at the Ludwigshafen plant, PK 18-7+3MgO,

which was first produced using SOP and

SSP, is now produced with TSP and Polv-

sulphate, resulting in a 15% increase in

Advantages of using Polysulphate

Several distinct advantages have been

During pilot-scale tests, granulation effi-

to grades using KCI. This is mainly due to

the fact that the amine coating regularly

in NPK and PK granulation

As ICL's plants produce PK and NPK

more Polvsulphate to fertilizers.

production output.

56% Polysulphate in specific grades.

COVER FEATURE 1

Oil palm nutrient needs

COVER FEATURE 2

China's fertilizer industry

COVER FEATURE 3

Nitrogen projects head east

COVER FEATURE

Phosphorus recovery

FERTILIZER INTERNATIONAL JULY-AUGUST 2017

BCInsight

Southbank House, Black Prince Road London SE1 7SJ, England Tel: +44 (0)20 7793 2567 Fax: +44 (0)20 7793 2577 Web: www.bcinsight.com www.bcinsightsearch.com

The pilot plant in Amsterdam is based

to-date

ferent products obtained from pilot tests.

observed when using Polvsulphate in PK and NPK fertilizer granulation, both product- and process-related. ciency increases when using Polysulphate in PK and NPK fertilizer granulation, compared

12

13

15

18

20

21

22

23

24

28

29

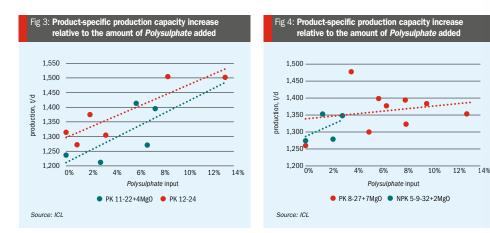


Table 3: Salt Index (SI) for PK 9-25, with and without Polysulphate

PK 9-25 PK 9-25 + Polysulphate Salt index % in product Relative salt index % in product Relative salt index SSP 8 45.3 4 - - TSP 10 - - 18.9 2 KCI 114 41.7 48 30.2 35 Polysulphate 12 - - 50.9 6 Filler - 13.0 - - - Total - 100 51 100 43							
index product salt index product salt index SSP 8 45.3 4 - - TSP 10 - - 18.9 2 KCI 114 41.7 48 30.2 35 Polysulphate 12 - - 50.9 6 Filler - 13.0 - - - Total - 100 51 100 43			PK 9-25		PK 9-25 + Polysulphate		
TSP 10 - 18.9 2 KCI 114 41.7 48 30.2 35 Polysulphate 12 - - 50.9 6 Filler - 13.0 - - - Total - 100 51 100 43							
KCl 114 41.7 48 30.2 35 Polysulphate 12 - - 50.9 6 Filler - 13.0 - - - Total - 100 51 100 43	SSP	8	45.3	4	-	-	
Polysulphate 12 - - 50.9 6 Filler - 13.0 - - - - Total - 100 51 100 43	TSP	10	-	-	18.9	2	
Filler - 13.0 - - - Total - 100 51 100 43	KCI	114	41.7	48	30.2	35	
Total - 100 51 100 43	Polysulphate	12	-	-	50.9	6	
	Filler	-	13.0	-	-	-	
Source: ICL	Total	-	100	51	100	43	
	Source: ICL						

applied to KCI is hydrophobic and hinders wettability. Because of this, KCI does not easily dissolve or agglomerate in the granulation process. This reduces granulation efficiency and, by requiring a higher input of water, increases the energy consumption needed to dry granules. Substituting Polysulphate for KCI, as well as having a positive effect on granulation, also decreases the environmental impact of the final product by excluding amines from the production process

The overall conclusion of production staff at Amsterdam is that incorporating higher amounts of Polvsulphate in products improves granulation efficiency. This increase in granulation efficiency is highest in those products where Polysulphate replaces a filler material or SOP. However, this positive effect decreases slightly when Polysulphate is added to high nutrient products due to the introduction of more drv matter.

www.fertilizerinternational.com

Using Polvsulphate in products has the added benefit of introducing a pH neutral, inert material to replace reactive magnesite. This reduces possibility of magnesium oxide reacting within granules to form magnesium phosphate. This, in turn, reduces the likelihood of caking and dusting problems in the final product. The pH-neutral properties of Polysulphate also reduces the potential for ammonia release during granulation with ammonium products.

Polysulphate is a product with great poten-The presence of the secondary nutritial. It can be used as both a straight ents S, Mg and Ca in Polysulphate adds fertilizer and as a raw material in the value to the final product by increasing granulation or blending of NPK and PK fertheir content in most formulations. Introtilizer grades. Being a naturally-occurring mineral, it is organic-certified with a sigducing 50% Polvsulphate has been shown nificantly smaller ecological footprint than to have large positive effect on crops in field trials with nitrogen/Polysulphate other similar fertilizers hlends

The presence of four nutrient con-The fertilizer salt index (SI) of Polysulstituents (K, S, Mg and Ca) with gradualphate is only 12. Beneficially, incorporatrelease properties is one of the main ing Polysulphate into PK grades lowers benefits of Polysulphate. The plant-availability of these nutrients is good and similar their SI and improves the ability of crops

Fertilizer International 479 | July-August 2017

to take up nutrients as a consequence

NPK production with Polysulphate

Several major NPK producers globally are

using Polysulphate as a raw material at

present. One Western European NPK pro-

ducer is manufacturing NPK 7-14-14 con-

taining 20-25% Polysulphate, A Chinese

NPK manufacturer is also producing two

NPK: 12-8-10 (plus 11.1 %S, 10% CaO)

NPK: 15-15-15 (plus 8.4 %S, 3.8 %CaO

These formulations, with and without Poly-

sulphate, are compared in Figures 5 and

6. In both examples, the same composi-

tional formula can be achieved using Poly-

sulphate, but with the advantage of extra

formulations using Polvsulphate:

and 1.4 %MgO, with SOP)

Discussion and conclusion

and 3.6 %MgO)

S, Mg and Ca.

(Table 3).

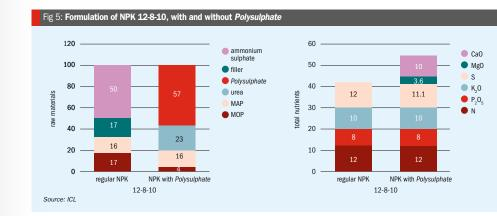
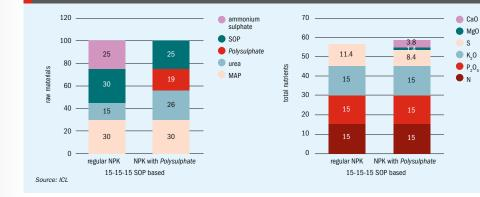


Fig 6: Formulation of SOP-based NPK 15-15-15, with and without Polysulphate



to other fertilizers. Gradual-release properties also mean Polysulphate is able to constantly deliver soluble nutrients while reducing the risk of leaching. Applying Polysulphate has a positive effect on crop growth, yield and quality due to its K, S, Mg and Ca content. Its low salt index (SI) is another benefit, as this increases the ability of crops to take-up the nutrients. All these benefits are conferred on PK and NPK fertilizers when Polvsulphate is incorporated during granulation, with secondary nutrients such as S. Mg and Ca providing

Polysulphate increases production output when used as a raw material for PK and NPK fertilizer granulation, particularly when replacing a filler material or added to SOP-based product. The improvement in output is linked to the

Fertilizer International 479 | July-August 2017

additional value

constituent. An increase in production has been observed for a great range of products at ICL's Amsterdam and Ludwigshafen plants, with some grades even achieving 15% higher output. These results are highly encouraging and further production output

products as it can prevent ammonia being released during production. In PK and NPK products, Polysulphate can also prevent reactions within granules during

hydrophobic amines used to coat this

replacement of KCI and the reduction in product quality need to be investigated further.

> NPK+S and PK+S fertilizers produced with Polysulphate are currently being evaluated in agronomic trials. Field experiments are being performed at the Center for Fertilization and Plant Nutrition (CFPN) in Israel and other research sites around the world. These studies are comparing Polysulphate-based fertilizers with regular fertilizer products by monitoring crop responses, leaching, solubility and nutri-

List of abbreviations

DAP: Diammonium phosphate (NH₄H₂PO₄ - 18% N - 46% P₂O₆) SOP: Sulphate of potash (K2SO4 - 50% K2O) SSP: Single superphosphate (20% P₂O₈) TSP: Triple superphosphate (49% P2Os) caking issues, although effects on final

www.fertilizerinternational.com



What's in issue 479

COVER FEATURE 1

Oil palm nutrient needs

COVER FEATURE

China's fertilizer industry

COVER FEATURE 3

Nitrogen projects head east

COVER FEATURE

Phosphorus recovery

FERTILIZER INTERNATIONAL JULY-AUGUST 2017

BCInsight

Southbank House, Black Prince Road London SE1 7SJ, England Tel: +44 (0)20 7793 2567 Fax: +44 (0)20 7793 2577 Web: www.bcinsight.com www.bcinsightsearch.com

research should make it easier to predict the beneficial effects of Polysulphate on Polysulphate is pH neutral, providing great advantages over magnesite, espeent uptake. cially for ammonium phosphate-based

Advertisers' index

Editor: SIMON INGLETHORPE simon.inglethorpe@bcinsight.com Contributor: OLIVER HATFIELD publications@integer-research.com Publishing Director TINA FIRMAN tina.firman@bcinsight.com Subscription rates: GBP 300; USD 550; EUR 450 Subscription claims: Claims for non receipt of issue must be made within 3 months of the issue publication date Subscriptions Manager / enquiries MARIETTA BESCHORNER Tel: +44 (0)20 7793 2569 Fax: +44 (0)20 7793 2577

2

marietta.beschorner@bcinsight.com Cheques payable to BCInsight I to Advertising enquiries:

TINA FIRMAN tina.firman@bcinsight.com Tel: +44 (0)20 7793 2567 Agents:

lanan: (also subscription enquiries) KOICHI OGAWA 0.T.O. Research Corporation Takeuchi Building 1-34-12 Takadanobaba Shiniuku-Ku, Tokyo 169, Japar Tel: +81 3 3208 7821 Fax: +81 3 3200 2889

Previous articles from Fertilizer International and PK Insight from 1997 to the present are available digitally in PDF format. To make a purchase, or for a list of available articles, please see: www.bcinsight.com

Copyright:

18

25

Issued six times per year, or bi-monthly. All rights reserved. No part of this publication may be reproduced. stored in a retrieval system or transmitted in any form or by any means - electronic, mechanical, photocopying, recording or otherwise - without the prior written permission of the Copyright owner. ISSN: 0015-0304 Design and production: JOHN CREEK, DANI HART



Printed in England by: Buxton Press Ltd Palace Road, Buxton, Derbyshire SK17 6AE © 2017 - BCInsight Ltd

BCInsight

Published by: BCInsight Ltd Southbank House, Black Prince Road London SE1 7SJ, England Tel: +44 (0)20 7793 2567 Fax: +44 (0)20 7793 2577 Web: www.bcinsight.com www.bcinsightsearch.com

Advertiser	Page	Website
CMM Data & Business Intelligence	45	cnchemicals.com
Dead Sea Works	19	Icl-group.com
East & Southern Africa Fertilizer Agribusiness	25	events.crugroup.com/eastafrica/home
ECOPHOS	17	Ecophos.com
EMT Manufacturer of Blending Bagging & Transport Equipmer	nt 29	Emt.tech
Evergrow For Speciality Fertilizers Company	13	Evergrow.com
GPCA 2017 Fertilizer Convention	IBC	
Hebei Monband Water Soluble Fertilizer Co., Ltd	IFC	Monband.com
Integer Research	9	Integer-research.com
Koch Agronomic Services	5	Kochagronomicservices.com
Köppern GmbH & Co. KG	33	Koeppern.de
Ludman Industries	11	Ludman.net
Neelam Aqua & Speciality Chem (P) Ltd	OBC	Neelamaqua.com
Prayon Technologies s.a.	36	Prayon.com/technologies
SCHADE Lagertechnik	41	schade-lagertechnik.com/

Next issue: September/October 2017

Distribution at:

TFI World Conference, Washington, USA IFA Crossroads Asia Pacific, Shanghai, China

- Efficient speciality fertilizers
- US fertilizer industry report
- Small ammonia plants
- North American sulphur market briefing
- Phosphate processing innovation
- The Ochoa project: New Mexico's polyhalite hope

Full details of features can be found in the 2017 Media Prospectus, download a copy at www.bcinsight.com

Closing date for advertisement space booking is 31 August 2017 For further information and to book advertisement space contact: Tina Firman, Publishing Director: tina.firman@bcinsight.com Tel: +44 (0)20 7793 2567 Fax: +44 (0)20 7793 2577



NEW BEGINNINGS: RETURN TO GROWTH

8th Edition 26-28 September 2017 | Ritz Carlton, Bahrain

Content partner **()** Nexant

COVER FEATURE 4

head east

Phosphorus recovery

FERTILIZER INTERNATIONAL JULY-AUGUST 2017

BCInsight

Southbank House, Black Prince Road London SE1 7SJ, England Tel: +44 (0)20 7793 2567 Fax: +44 (0)20 7793 2577 Web: www.bcinsight.com www.bcinsightsearch.com





What's in issue 479

COVER FEATURE 1

Oil palm nutrient

COVER FEATURE 2

China's fertilizer

COVER FEATURE 3

Nitrogen projects



The dates for the 8th GPCA Fertilizer Convention have now been confirmed! Book your calendar on 26-28 September and make the most of the Middle East's leading fertilizer event. Join global and regional industry leaders and hear about the latest trends impacting the sector. Learn how the industry is preparing for "New beginnings" and addressing the challenges and opportunities present in the market.

Each year, the convention attracts hundreds of delegates, from leading producers, buyers, distributors and service providers to government agencies and academia, making it the best fertilizer event in the Middle East for networking and doing business.

For more information, visit: gpcafertilizers.com

CONTENTS

needs

industry



Increase Your

at no extra cost

Fertilizer Quality Improvement Chemicals ISO 9001 Certified, Worldwide Acceptance



10

15













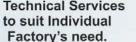
ANTIFOAM FOR

PHOSPHORIC ACID





Tailor made products & Technical Services



HARDENING AGEN

DUST SUPPRESSOR





Suitable for SSP, TSP, MAP, CAN,

ANP, NPK, DAP, AN, AS, UREA & Other Fertilizers

Working all over the world

to improve the quality of fertilizers



DIATOMACEOUS

EARTH / REACTIVE SILICA

NEEM CAKE

FROTH FLOTATION AGENT

NEELAM AQUA & SPECIALITY CHEM (P) LTC. NO 701, North Avenue, Road No. 9A, V.K.I. Area, Sikar Road, Jaipur-302013 (INDIA)

Ph.:+91-141-2333718 • Fax:+91-141-2333418 • Mobile:+91-9829069545 Email : mkmathur@neelamagua.com, support@neelamagua.com, www.neelamagua.com

Don't forget the next issue of Fertilizer International September/October 2017



What's in issue 479

COVER FEATURE 1

Oil palm nutrient

CONTENTS

needs







Southbank House, Black Prince Road London SE1 7SJ, England Tel: +44 (0)20 7793 2567 Fax: +44 (0)20 7793 2577

Web: www.bcinsight.com www.bcinsightsearch.com